

A Graph based Clustering Approach for Connection Extraction from Crime Data

Munna Kumar

Student Dept.of Computer Science Kalinga University Naya Raipur, Chhattisgrah, India

Asst.Prof Gauri Upadhyay Dept.of CSE. of Kalinga University Naya Raipur ,Chhattisgarh

Asst.Prof Rahul Chawda HOD of CSE of Kalinga University Naya Raipur ,Chhattisgarh

ABSTRACT: Utilization of normal language preparing strategies dependent on wrong doing information can end up being valuable in a few procedures of the criminal equity industry. The accessibility of monstrous wrongdoing reports helps law implementation offices when a criminal examination is propelled. While exploring a wrongdoing, questions like what sort of wrongdoing, who carried out the wrongdoing, what occurred at which place, on what time what's more, what moves are made, continue emerging. Presently, it isn't plausible for the law implementation organizations to get into the detail of these accessible gigantic wrongdoing reports and find the solutions. To handle these issues related to criminal equity industry, the proposed work considers a literary corpus containing data of wrongdoing against ladies in India and concentrates significant relations, various sorts of element sets have been picked and similitudes among them have been estimated dependent on the halfway setting words. Contingent upon the closeness score, a weighted chart has been framed and a similitude edge is set to segment the diagram dependent on the edge loads. With the iterative use of the bunching calculation, all the named substance sets are assembled into groups, every one of which means diverse wrongdoing angles. Each group is described utilizing the most regular setting word present in it. The proposed connection extraction plot helps in wrongdoing design examination that can help in the different criminal examination necessities. The results with ideal bunch approval records delineate the viability of this strategy.

INDEX TERMS: Wrongdoing examination, named substance acknowledgment, connection extraction, diagram based grouping.

INTRODUCTION

Printed data from measurable just as criminal equity businesses are expanding immensely and alongside it, the information multifaceted nature has likewise expanded. Manual explanation of these enormous volumes of information is a troublesome undertaking. Along these lines, common language preparing systems are generally utilized for dealing with and handling these unstructured information by criminal specialists. Recognizing named substances present in a book archive helps in picking up information about the people in question in wrongdoing and finding considerable relations among the distinguished named elements have a significant influence for taking legitimate activities in the criminal equity industry. To survive the issues related with connection extraction from wrongdoing information, a few specialists have concentrated on managed learning procedures that require a ton of human supervision from the criminalistic enterprises. Be that as it may, the supervision results in actuating predispositions for the learning procedure. Henceforth, considering the related disservices of administered learning methods, analysts responded to the call of utilizing unaided approaches and grouping is one of the broadly utilized strategies right now. The solo methodology manages recognizing named elements from huge corpus and removes the current social expression from the elements. Not just it helps in accomplishing valuable data about the elements, yet in addition aids further examination of the content information for wrongdoing examination. For instance, in a sentence " Rahulhas been blamed for slaughtering Rahul", the social tuple is considered as $\langle X, a, Y \rangle$, where, a speaks to the connection between the substances X (Kunal) and Y (Rahul). Domain specific information and utilization of a few book mining strategies help in the improvement of connection assurance task. The removed relations principally center around a few wrongdoing perspectives that can help law implementation offices to anticipate future wrongdoing and take legitimate wrongdoing avoidance techniques.



A. RELATED WORK

Connection location task is known to have drawn consideration since the sixth Message Understanding Conference (MUC- 6) and Automatic Content Extraction (ACE) made further progress right now. Before this connection identification, there has been itemized inquire about on named substance acknowledgment. Named elements are generally perceived as the name of specific things. The element acknowledgment process basically centers around

the nearness of formal people, places or things in a corpus. In the year 1996, MUC-6 presented seven essential named elements and those seven fundamental elements are named PER (individual), ORG (association), LOC (area), TIME, DATE, MONEY and GPE (geopolitical element). Be that as it may, later it was seen that recognizing increasingly number of substances alongside their sub types present in heterogeneous datasets is very valuable for various utilizations of data extraction task. Thus, Sekine et al. [1] further stretched out the substances up to 150 kinds by considering the most likely sub types for every essential substance. His work had the option to depict that progressively viable relationship extraction can be performed by considering all attainable elements. Previously, papers [2] and heterogeneous information sources [3] have been investigated for perceiving named elements. Brin et al. [4] presented 'DIPRE' (Dual Iterative Example Relation Expansion), where the immense World Wide Web was utilized for connection extraction utilizing a semi-administered approach called bootstrapping. The issues experienced in this technique were tackled by 'Snowball' [5] which utilized the rudimentary ideas identified with 'DIPRE' and found novel techniques for design extraction. Aside from this, some exploration works portrayed in [6], [7] and [8] widely applied semi-managed approaches for connection disclosure task. An solo methodology portrayed in [9] utilized a named substance tagger for perceiving the elements present in 'The New York Times (1995)' paper corpus and the mediating setting expressions of the elements have been progressively grouped for finding the relations. However, this methodology played out the try different things with paper articles for one year, which fizzled to extricate less regular relations between the substance sets what's more, continuously couldn't discover summarizes from them. Zhang et al. [10] indicated preferred outcomes over [9] by utilizing a tree similitude based bunching for connection location from a similar corpus of 'The NewYork Times (1995)' corpus. In Unsupervised Web Relation Extraction System (URES) [11], the objective relations were considered as the contribution to the framework and relations were removed from the site pages in an autonomous way. Barely any

exploration works dependent on unaided methodologies for connection disclosure are portrayed in [9] - [12]. Relations were found between thing classifications in [13] by widely dissecting a few measurable approaches for reasonable determination of the groups. Specific designs for the found relations were created in [14]. This educated element age strategy results in better grouping of the substance sets. Despite the fact that the greater part of the inquire about works manage up-and-comer substances and distinguishing relations between them, Wang et al. [15] took all up-and-comer relations into account lastly separated and bunched the relations with a Conditional Random Field (CRF) model. As of late, Boujelben et al. [16] have applied etymological models for deciding connections between Arabic Named Entities. Basili et al. [17] presented a framework called 'Uncover' that utilized variations of help vector machine (SVM) for programmed connection extraction for wrongdoing examination. Arulanandam et al. [18] removed wrongdoing data from on the web papers. This work picked three unique papers of three distinct nations and separated the areas where robbery related wrongdoings happened. They did it utilizing substance acknowledgment calculations alongside contingent irregular field. Once more, Hafedh et al. [19] recognized named elements present in a wrongdoing corpus and these distinguished named elements helped in the wrongdoing design investigation. Aside from named element acknowledgment, noteworthy look into works exist on extricating applicable connection among the elements. A venture called "ASTREA" [20] created a connection extraction framework for wrongdoing examination.

B. CONTRIBUTION

These days, a great deal of wrongdoing related data are accessible

on the web. In spite of the fact that it is evidently simple to obtain information from a solitary wrongdoing report initially, it requires a gigantic exertion to manage enormous information for picking up impression of the wrongdoing design for a specific time frame. Many research works exist on extricating wrongdoing related data from



wrongdoing reports, yet there are not many of them break down wrongdoing designs utilizing the idea of connection extraction [21]. To outperform the previously mentioned issue, the proposed work illustrates a chart based wrongdoing examination plot that stresses on deciding connection between the elements present in a huge corpus containing wrongdoing data of Indian states and association domains. The proposed work is viewed as a

basic yet proficient commitment to the criminal equity industry. At first, the technique manages separating the wrongdoing information set from the electronic variant of some characterized papers. A few named elements like associations, places, people, and so forth have been perceived from the preprocessed informational index by utilizing an accessible named element acknowledgment module. The principle objective of the proposed work is to find the connection among the recognized named substances by utilization of a top-down various leveled diagram based bunching system. Diverse space of element matches in particular, PER-PER (individual), PERLOC (individual area) and ORG-PER (association individual) are picked for better representation of the wrongdoing scene. For the connection revelation task, the substance sets from every space have been looked at dependent on their middle of the road setting words and closeness has been estimated among them. Based on the closeness score, a total weighted undirected diagram has been produced where every hub speaks to an substance pair and weight of an edge between two hubs is the similarity score between comparing element sets. For the connection discovery task, the principally created chart has been considered as a solitary segment [22]. The normal worth of all edge loads has been doled out as the limit score. Two distinctive sub graphs have been created dependent on the edge. The first sub graph contains the edges having equivalent also, a bigger number of loads than the limit, while the second sub graph contains the edges with loads underneath the limit. The resultant two sub graphs might be the assortment of a few parts which has been applied independently as contribution to the following emphasis of the grouping calculation. The limit has been refreshed separately for every part and they

are additionally divided into progressively minimal subgraphs. At each level of emphasis, a group approval record called Score Capacity (SF) [26] has been estimated and the procedure proceeds just if the group quality improves. At last, the diagram bunching calculation structures various gatherings of element sets. All the recently shaped bunches have been named utilizing the most successive setting words present in them. Setting words for substance sets having a place with PER-PER area characterize the wrongdoing types like 'assault', 'murder', 'snatching', 'attack' furthermore, some more, though the setting words in PER-LOC area portray the societal position of the person in question/guilty party like 'educator', 'specialist', 'nurture' and so forth. In like manner, the groups from Organization PER area are portrayed as the terms identifying with the moves made by the court or police against a lawbreaker associated with wrongdoing. A few instances of those setting words are 'examination', 'capital punishment', 'punishment' and some more. These relations acquired from the groups help the lawbreaker equity industry comprehend the wrongdoing design, the sorts of individuals engaged with wrongdoing and moves made against them. The groups have been assessed dependent on a few outside also, inward group approval files lastly, we have contrasted our proposed work and other existing connection recognition techniques.

In this way the commitments of the paper are finished up by the

following advances:

1) The unstructured wrongdoing reports are gathered and preprocessed by stop word evacuation, stemming and POS labeling. At that point the named substances are perceived and matched as PER-PER, PER-LOC and ORG-PER areas.

2) For every area of substance sets, Word2Vec approach is applied to vectorize the setting words present inside the element sets. In this way the organized informational collection of element sets is created. Next a weighted undirected chart of element sets is built and the proposed progressive diagram based bunching calculation is applied to segment the substance sets.

3) Each segment is marked by the most persuasive setting



word. At that point the marked bunches are approved by different bunch approval files to exhibit its viability. This basic however powerful bunching system is valuable for both criminology and the lawbreaker equity choice making.

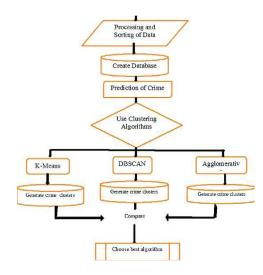


FIGURE 1: Flowchart of the proposed methodology

The flowchart of the proposed work is given in FIGURE 1. The rest of the piece of the article is sorted out as follows: Segment II quickly talks about the foundation of the strategies identified with the proposed work. The proposed system for chart based bunching is intricately portrayed in segment III and segment IV mirrors the trial results and the adequacy of the technique. At long last, segment V draws the end talking about the future extent of the paper.

II. PRELIMINARY CONCEPTS

This segment shows the starter ideas about the strategies utilized in the proposed technique.

A. NAMED ENTITY RECOGNITION

The term 'Named Entity' advanced during the sixth Message Getting Conference or MUC-6 comprising of the terms like ENAMEX (element name articulations) and NUMEX (numerical

articulation). Named elements are for the most part known as thing phrases or formal people, places or things that demonstrate individual, association, area, time, date, cash and some more. The target of any named substance acknowledgment (NER) framework is to discover all the named elements present in a book archive. The of methodology named element acknowledgment involves little steps given as follows:

1) Initially, the crude content archive is being part into a few sentences utilizing the sentence segmenter.

2) Each word present in a sentence is spoken to as a token.

3) Parts-of-discourse labeling of every token is finished.

4) The thing phrases are distinguished as named substances.

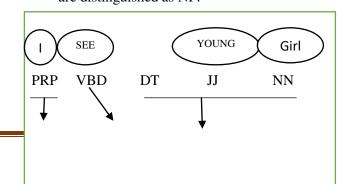
These previously mentioned advances included the Natural Language Toolbox (NLTK) module accessible in Python [23]. It is being performed effectively by utilizing NLTK's in-manufactured sentence segmenter, word tokenizer and grammatical forms tagger. Next, piecing is done to portion and name multi-token

groupings. FIGURE 2 shows the thing expression piecing process

for named element acknowledgment. For the sentence, "I see

the little youngster", the grammatical features labels are appeared for each word. Here, PRP characterizes the pronoun, VBD alludes to the paresent tense of action word, DT is the determiner, JJ is modifier and NN

is the thing in particular structure. Additionally, it is seen that 'T' just as 'the little youngster' are the thing phrases which are distinguished as NP.





NP S NP

Named element acknowledgment is regularly utilized as a fundamental step for connection extraction yet it can likewise be utilized in other utilizations of data extraction.

B. RELATION EXTRACTION

Connection extraction investigates unmistakable examples between two substances that are available close to each other in a book. Those investigated designs are utilized to shape tuples that speak to the connection between two substances. To play out this assignment, two indicated named elements are picked as sets and middle of the road words between them are the setting words that

are known to speak to the connection. For instance, "Kunal has been blamed for murdering Rahul", a tuple $\langle X, a, Y \rangle$ is thought about where, an is the underlined middle of the road setting words and the tuple characterizing the relationship (is the charged killer) between elements X (PER) and Y (PER). Here, the present work has concentrated on investigating the connections between named elements distinguished from wrongdoing corpus utilizing a chart based bunching strategy.

III. GRAPH BASED CLUSTERING FOR RELATION EXTRACTION

The principle target of the proposed work is to decide the current connection between substances present in wrongdoing reports. The substance sets having comparable wrongdoing perspective are assembled. This bunching plan helps in criminal equity industry. Criminal agents can consider informational collection for quite a while, apply this basic yet proficient calculation and gain knowledge on the criminal equity industry.

A. PREPROCESSING OF DATA

When the informational indexes have been gathered. those information have been preprocessed by evacuating all the stopwords present in them. NLTK has a predefined rundown of stopwords in it. Subsequent to passing the sentences through NLTK, all the words that are available in the predefined stopwords list get expelled from the writings of the datasets. We can attach more words to the rundown on our possess. The stopwords evacuation process is being trailed by stemming that gives the root words disposing of the additions. At that point grammatical forms or POS labeling is done that distinguishes the labels of each word and the thing phrases are considered for additional handling. These thing phrases are recognized as named elements in the present work. All these referenced preprocessing steps have been accomplished by utilizing the Natural Language Tool Kit (NLTK).

B. ACCUMULATION OF ENTITY PAIRS

The named substances present in the information are perceived by the technique as referenced in area II-A. The recognized substances are matched PER-PER as (individual), PER-LOC (personlocation) furthermore, **ORG-PER** (association individual) areas to encourage our proposed wrongdoing investigation conspire. The mediating setting words between the substance pair are known to speak to the connection between them. For instance, a sentence, say "Ajay has been mishandled at work by Atul". Here, both the stressed words characterize the substance PER (individual) what's more, the underlined words are the setting words that characterize the connection Ajay among and Atul. Additionally state, "Raman, a product representative was wounded to death at Saltlake" is a sentence in PER-LOC area. Here, the stressed words are the substances like PER (individual) and LOC (area) what's more, underlined words are the setting words characterizing the societal position of Raman. Once more, think about another model like, "High Court has announced detainment to Anand". The emphasized words are substances like ORG (association) and PER (individual) and the mediating



setting words characterize the move made by the High Court against Anand. Presently, in every one of the above models, the setting words mirror the connection between the elements in their comparing pair. There exist numerous such sentences in the wrongdoing reports that delineate comparable connections. Thusly, the goal of the proposed work is to bunch the element sets dependent on these setting words. These setting words are additionally used to name the groups. In this manner, for every element pair, connection of the first one has been resolved with the last mentioned. All the picked element sets from various spaces are amassed independently and the nearness of all stemmed halfway words are considered as setting of the pair of elements. For every substance pair, a setting vector is made utilizing the Word2Vec approach [24]. Word2Vec approach thinks about the moderate setting words from the element matches as the info and makes a conceivably high dimensional vector space, where every exceptional setting vector speaks to a pdimensional component vector that portrays the connection between the related element pair. Word vectors displaying logical closeness remain in nearness to one another in the vector space. The favorable position of usingWord2Vec approach other than recurrence (Term Recurrence Inverse Document Frequency) based methodologies is that Word2Vec strategy helps in semantic examination of the corpus. In spite of the fact that both the Word2Vec and GloVe are models for creating word embeddings, however the proposed work is a connection extraction plot which primarily underscores on the setting expressions of the element sets for anticipating the wrongdoing angle, so we have utilized the Word2Vec model as it is a prescient model. Wor2Vec model learns the vectors all together 4

to improve their prescient capacity of the misfortune for anticipating the objective words from the setting words gave the vector portrayals are given. C. SIMILARITY MEASURE AMONG ENTITY PAIRS

When all the substance sets are spoken to by setting vectors, the point is to quantify comparability among the element sets based on the setting vector of the related setting words. For this reason, Cosine Similarity has been estimated between each pair of element sets, utilizing (1). It fundamentally looks at the setting of state, one PER-LOC pair with another PERLOC pair and same if there should arise an occurrence of other element of various areas. Where sets $\Box ! \mathbf{x}$ furthermore, \Box !y are two setting vectors of related setting expressions of two relating substance sets. Next, a total weighted undirected diagram named as Substance pair Similarity Graph, G = (N;E;W) is shaped, where N speaks to set of hubs (substance sets), E is the set of edges (association between substance sets) interfacing the hubs and W characterizes the arrangement of loads (closeness between substance sets) of the edges. For the present work, n1 and n2 are two hubs in N speaking to two setting vectors, state a what's more, b, though the edge between the hubs n1 and n2 has the weight equivalent to the comparability score among an and b, registered utilizing (1). All the element sets have been considered as hubs. Higher the comparability among the element sets, more the weight alloted to their relating edges. Cosine likeness consider ranges [0,1], where 1 indicates the substance sets having the most comparative setting words and 0 characterizes the greatest divergence. When all the substance sets are spoken to by setting vectors, the point is to quantify comparability among the element sets based on the setting vector of the related setting words. For this reason, Cosine Similarity has been estimated between each pair of element sets, utilizing (1). It fundamentally looks at the setting of state, one PER-LOC pair with another PERLOC pair and same if there should arise an occurrence of other element sets of various areas.

$$S_{xy} = \frac{\overrightarrow{x} \cdot \overrightarrow{y}}{||\overrightarrow{x}|||\overrightarrow{y}||} \tag{1}$$



Where x furthermore, y are two setting vectors of related setting expressions of two relating substance sets. Next, a total weighted undirected diagram named as Substance pair Similarity Graph, G = (N;E;W) is shaped, where N speaks to set of hubs (substance sets), E is the set of edges (association between substance sets) interfacing the hubs and W characterizes the arrangement of loads (closeness between substance sets) of the edges. For the present work, n1 and n2 are two hubs in N speaking to two setting vectors, state a what's more, b, though the edge between the hubs n1 and n2 has the weight equivalent to the comparability score among an and b, registered utilizing (1). All the element sets have been considered as hubs. Higher the comparability among the element sets, more the weight alloted to their relating edges. Cosine likeness consider ranges [0,1], where 1 indicates the substance sets having the most comparative setting words and 0 characterizes the greatest divergence.

D. CLUSTERING AND LABELLING OF ENTITY PAIRS

When the Entity-pair Similarity Graph, G = (N;E;W) has been built, the point is to find relations between the named element sets. The present work has utilized a chart based various leveled grouping calculation for separating relations between named elements. After building the total diagram G, the normal worth Wavg of all edge loads present in the unique complete diagram has been determined utilizing (2) and considered as an edge.

$$W_{avg} = \frac{\sum_{e \in E(G)} W(e)}{|E|} \tag{2}$$

where, W(e) defines the weight of the edge e 2 E.Based on the threshold, the initial complete graph G has been partitioned into two subgraphs:

1) G1 ! subgraph with edges having weights at leastequal to the threshold.

2) G2 ! subgraph with edges having weights below the threshold.Obviously, G1 and G2 may be disconnected graphs andthus after the application of this clustering algorithm, adisconnected graph with many connected components hasbeen obtained as the resultant graph. Thus at LEVEL 0, Gis the singleton cluster for the data set. But at LEVEL 1, when G1 and G2 are constructed, all the components are the clusters for the data set. For further clustering of the data set,

each individual component obtained at LEVEL 1 is treated as a new graph G0 and partitioned similarly into G1 and G2.If the components obtained in G1 and G2 give better clusters than G0 w.r.t some quality measures then G0 is replaced byG1 and G2; Otherwise G0 is passed to LEVEL 2. Thus the components at LEVEL 1 are either further partitioned intoa new set of components or simply remained as the same component. This resultant set of components is the set ofclusters at LEVEL 2. In this way, the clusters are generated hierarchically using top down approach starting from the singleton cluster G at LEVEL 0. The hierarchical top downapproach is illustrated using an example in FIGURE 3. In the worst case a component may be partitioned leveluntil in each all the subcomponents are individual edges. But in reallife applications, many objects together form a cluster and sothe method of partitioning a component into sub component terminates based on many different conditions. Few of themare describes as follows:

1) Edge weights of all the edges in the component are same.

2) Based on the user's choice, after a certain number of levels when desired number of clusters are achieved.

3) After partitioning a component into subcomponents, various cluster validation indices are measured based

on new set of clusters. If the index values degrade thenpartitioning is not allowed and the previous component remains intact.We have applied condition (3) to terminate the partitioning of a component. As there are many cluster validation indices[26], we may use any one or subset of indices in our task formeasuring cluster quality. In this paper, a bounded validity index, called Score Function (SF) is used to achieve the correct number of quality clusters. The main reason for usingSF index is that it is applicable for a data set with singlecluster too where the other indices require at least two clustersof the data set. But in the proposed hierarchical clusteringalgorithm, initially whole data set is a single cluster. So if thedata set itself is the actual single cluster G then



index valueof G must be better than that of clusters obtained by G1 and G2. But without using SF index, we cannot measure qualityof the cluster G. The other reason to use this index is thatit is computationally less expensive than most of the othervalidation indices. It runs in O(|N|) time where N is the setof objects in the data set. The computation of SF index valueis discussed in the Experimental Results section of the paper. Though the partitioning of а component is terminatedcomputing SF index, but other components may be partitioned. Thus levels of the tree are increased. Also all thecomponents of current level are examined before examiningthe components of the next level. To achieve it, a queue

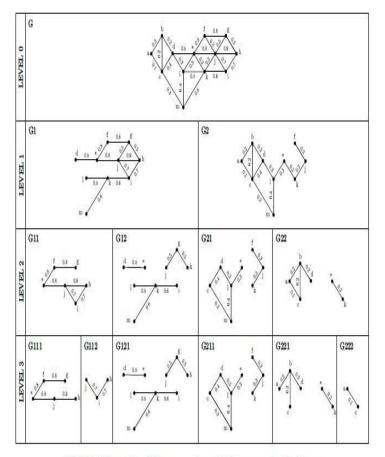


FIGURE 3: Illustration of the steps performed in the proposed methodology.

is executed where all the segments produced in a level are embedded together. So when a segment is evacuated for additional parceling, possibly it isn't apportioned at all or divided into sub components which are the parts in the following degree of the tree. As these sub components are embedded into line, they will be analyzed in the wake of expelling all segments of current level from the line. In this manner the segments are parceled level astute beginning from LEVEL 0. The procedure of element pair grouping is portrayed in Calculation 1. After combination, the previously mentioned chart based grouping calculation makes scarcely any gatherings of element sets where each gathering contains the element sets which are comparative in connection. We have determined the recurrence of every unique situation word present in the element combines in each bunch and afterward the gatherings of named substance sets have been labeled with the most visit setting word present in them. Here, the term labeling is like marking or describing the bunches. The setting word for element sets having a place with PER-PER (person person) space characterizes the wrongdoing types like 'assault', 'murder',

'kidnapping', 'attack' and so on., though the setting word for PER-LOC (individual area) space portrays the social status of the person in question/guilty party. Similarly, the groups from Organization PER (association individual) space are portrayed by the terms identifying with the moves made by the court or police against a criminal engaged with wrongdoing. In this way, all the groups from the each of the three spaces have been named by this process. This group naming procedure helps in recognizing the wrongdoing designs separated from criminal logical information and the criminal specialists are profited by picking up knowledge on the

people associated with wrongdoing, the sorts of wrongdoing that are taking place for a specific time frame and how the associations are acting against the lawbreakers. This straightforward yet compelling bunching strategy can add to both criminology and criminal equity dynamic.

E.TIME COMPLEXITY ANALYSIS

At first, the diagram contains |N| number of hubs and |E| number of edges. In first cycle the chart is divided into two sub graphs G1 and G2 the two of which might be separated diagrams. To develop G1 and G2, all out time required is equivalent to O(|N|) + O(|E|). Let k1 be the all out number of parts in G1 and G2. Essentially by utilizing broadness first search or profundity first inquiry, k1 parts can be processed in straight time, as far as number of hubs and edges of the chart. So time expected to develop k1



Volume: 04 Issue: 04 | April -2020

segments is O(|N||E|). Additionally the SF record is processed in O(|N|) time. So every emphasis of rehash until circle adds to the running time of O(|N|)+O(|E|)+O(|N||E|)+O(|N|) = O(|N||E|). The circle is proceeded until the line is vacant. Presently the accompanying cases are considered:

Algorithm 1: Graph based clusters of entity pairs Input: G = (N;E;W), where N = set of nodes (i.e., set of entity pairs) in G, E = set of edges andW = set of weights of the edges in E.Output: Set CE of clusters of entity pairs. begin CE = G /* Initially the whole graph is a single cluster */; Compute cluster validation index SFold for cluster CE using (8-10); Insert G into the queue q /*each entry of q contains one graph */; repeat Remove next graph G0 from q; Let G0 = (N0;E0;W0) where N0 and E0 are the set of nodes and edges, respectively and W0 is the set of weights of edges in G0; Calculate average weight Wavg in G0 using (2). $G1 = _;G2 = _/* G0$ is partitioned into G1 and G2, both of which are initially empty */; for each edge e 2 EO(GO) do if W(e) Wavg then G1 = G1 [feg; end else G2 = G2 [feg; end end Ctemp = $_/*$ temporarily generated clusters from G1 and G2 */; for each component g of G1 and G2 do /* component is the connected subgraph of a graph */

Ctemp = Ctemp [fgg; /* each component represents one cluster */; end Cnew = Ctemp [$CE \square fG0g /*$ new set of clusters */: Compute cluster validation index SFnew for clusters Cnew using (8–10); if SFnew > SFold then CE = Cnew /* old set of clusters are replaced by new set of clusters */; SFold = SFnew; for each g 2 Ctemp do insert g into queue q; end end until q is empty; Return CE;

end

- If there is a solitary bunch for the entire informational collection, at that point the circle will execute just once. So the time multifaceted nature is O(|N||E|). This is the most ideal situation.
- If all the bunches are the segments of single • edge, at that point |E| number of bunches are shaped. So the time multifaceted nature is O(|E|)O(|N||E|). This is the most pessimistic scenario situation.
- If the quantity of segments is steady, say k • then k number of bunches are shaped. Right now, unpredictability of the calculation is O(k|N||E|) = O(|N||E|)

IV. EXPERIMENTAL RESULTS

The proposed work has been implemented using Python 3.6 with its several modules like numpy 1.14, networkx 2.1, matplotlib 2.2.

A.DATA COLLECTION

Online form of Indian arranged papers like 'The Times of India', 'The Hindu' and 'The Indian Express' have been decided for gathering the paper writes about wrongdoing against ladies in Indian states and association regions. A Python based site crawler has been intended to look through the previously mentioned paper sites and search for terms identified with wrongdoing like 'assault', 'snatching', 'attack' furthermore, some more. Reports containing any of the labels have been extricated from the relating



sources. The separated information depends on various wrongdoings submitted against ladies in a few states and association regions of India. The gathered informational collection involves a sum of 200,150 wrongdoing reports for 29 states and 4 association regions of India for over a time span of 2004–2019. The acquired reports contain data on the territory, which incorporates names of the urban communities and regions. When the informational collection has been gathered, the essential preprocessing has been done and afterward we have considered 5,447 substance sets from PER-PER area, 5,341 element sets from PER-LOC area and 6,214 number of substance sets from ORG-PER area. In the wake of applying the proposed diagram based bunching calculation, a few bunches of named substance sets are shaped. The calculation perceives the bunches of PER-PER area in 14ms165s per circle (mean standard deviation of 7 runs. 100 circle each) in a PC running Windows 16.04 on an Intel(R) Core i3-5005U CPU @ 2.00 GHz processor. TABLE 1 shows the run time required for every area of element matches by the proposed chart based bunching method.

TABLE 1: Processing time of the proposed methodfor different dataset of entity pairsDomain of DatasetRun TimePER-PER14ms _ 165_sPER-LOC7:07ms _ 121_sORG-PER7:07ms _ 118_s

TABLE 2 shows number of clusters formed by the proposed hierarchical graph based clustering algorithm. Figure 4 shows the original graph and the resulting subgraphs formed by the proposed clustering algorithm. This figure has been generated by considering 31 entity pairs from PERLOC(person-location) domain as total of 5,341 pairs are difficult to visualize by the figure.

TABLE 2:	Number	of	clusters	formed	by	the
proposed clu	stering tec	hnic	que			
Domain	Cluste	rs fo	ormed			
PER-PER		15				
PER-LOC		16				
ORG-PER		15				

When the grouping is done, the following undertaking is to allocate a name to the groups. For this reason, the specific setting word with most extreme recurrence is picked as the name of the group. In this way the connection marking has been accomplished for all the groups. TABLE 3–5 shows

the aftereffect of social naming for the bunched substance combines in every area. It shows the circulation of the all out number of substance combines essentially considered for the present work. The social naming of the groups provides food different parts of wrongdoing examination. It not just spotlights on the wrongdoing types yet additionally accentuates on the societal position of the people in question or moves made by both the exploited people and legislative associations for avoidance of the wrongdoing. This investigation part holds the fundamental noteworthiness for the proposed connection discovery conspire

TABLE 3: Number of entity pairs for relation						
tagging/label	tagging/labelling in PER-PER domain					
Туре	NE	Туре	NE			
	Pairs		Pairs			
Murder	500	Domestic Violence	234			
Rape	523	Acid Attack	128			
Molestation	465	Abuse	400			
Kidnap	295	Human Trafficking	273			
Sexual Harassmer	nt 265	Street Harassment 170				
Dowry Death	137	Foeticide	113			

TABLE 4: Number of entity pairs for relation tagging/labelling in PER-LOC domain						
Туре	NE	Туре	NE			
	Pairs		Pairs			
Teacher	300	Bishop	215			
Driver	260	Housemaid	425			
Student	450	Techie	450			
Labourer	750	Mechanic	225			
Housewife	300	Party Leader	310			
A. EVALUATION RESULTS						

For the assessment reason, the creators have evaluated the produced bunches speaking to various wrongdoing angles with regard to the ground truth groups acquired by area specialists. Outer bunch assessment strategies [25] like Purity (Pr), Precision (P), Recall (R), and F-measure (F) and Irregular Index (RI) have been figured utilizing (3 - 7):

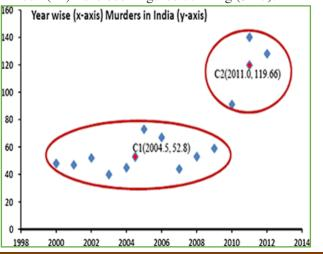




FIGURE 4: Sub graphs produced by the proposed diagram based bunching for PER-LOC named substance sets

Purity (Pr) = $1/N\sum_{i=1}^{c} \max_{j;1_j_c} jk_i \setminus k_{0ij}$ (3)

Here, N alludes to the quantity of articles or substance sets, c is the quantity of groups, ki and k0i are groups created by

TABLE 5: Numb	tion t	agging/			
labelling in ORG-PER domain					
Туре	NE	Туре	NE		
	Pairs		Pairs		
Arrested	400	Investigation	381		
Convicted	343	Order Probe	212		
Penalty	265	Seize Property	219		
Death Sentence	167	Order DNA test	139		

the proposed graph based clustering algorithm and domain experts, respectively.

Precision (P) =TpTp + Fp(4)Recall (R) =TpTp + Fn(5)F-measure (F) =2PRP + R(6)

Random Index (RI) =Tp + TnTp + Tn + Fp + Fn (7) where, the terms Tp; Fp; Tn and Fn refer to true positive ,false positive, true negative and false negative, respectively .Also, few internal cluster evaluation indices [26] like Score Function, Dunn, Davies-Bouldi Silhouette, NIVA and Calinski -Harabasz [21] indices are computed, where Euclidean distance is used to measure the similarity between the objects. The Score Function (SF) [26] uses "between class distance" called separability and "within class distance" called compactness of clusters.

The separability is given by(8)Sep =1ncXci=1d(ci; call)2:ni(8)

where n is the total number of object s, c is the number of clusters, ci is the centroid of the in the cluster, call be the centroid of all the data objects and ni be the number of objects in in the cluster. In (8), each distance is weighted by the cluster size ni to limit the influence of outliers. It has

the effect to reduce the sensitivity to noise. Here, n is used to avoid the sensitivity of separability to the total number of objects. Finally, c in the denominator is used to penalize the

$$\text{Comp} = \frac{1}{c} \sum_{i=1}^{c} \sqrt{\frac{1}{n_i} \sum_{x \in X_i} d(x, c_i)^2}$$
(9)

where, n_i is the number of objects in cluster X_i and x be the object in X_i . Then the score function is defined by (10).

$$SF = 1 - \frac{1}{e^{e^{sep-comp}}} \tag{10}$$

The Score Function is in the middle of 0 and 1, i.e., $0 \le SF \le 1$,

which bargains the one bunch case. Bigger the SF record infers better the bunches are. The Dunn Index (DN) decides bunches which are smaller what's more, very much isolated. Therefore it limits the intra-group separation and expands the bury bunch separation. The Dunn Record (DN) for c bunches is characterized by (11),

$$DN = \min_{1 \le a \le c} \{ \min_{a \ne b} \{ \frac{d(X_a, X_b)}{\max_{1 \le k \le c} (d(X_k))} \} \}$$
(11)

where, d(Xa;Xb) is the inter cluster distance between the lusters $_{Xa}$ and X_b , $d(X_k)$ is the intra cluster distance of cluster X_k and c is the number of clusters. Higher value of Dunn index represents good clustering.Similar to the Dunn Index, Davies-Bouldin Index (DB)determines

$$DB = \frac{1}{c} \sum_{a=1}^{c} \max_{a \neq b} \{ \frac{d(X_a) + d(X_b)}{d(X_a, X_b)} \}$$
(12)

clusters which are compact and well separated from each other. The DB index for a set of c clusters is defined by (12),where, an and b are bunch marks, c is the quantity of groups. d(Xa) and d(Xb) are int ra bunch separation of clusters Xa and Xb separately and bury bunch separation d(Xa;Xb) between bunches Xa and Xb is estimated as the separation between the bunch centroids. The base estimation of DB record means great bunching. The Silhouette (SL) file of a lot of c bunches is another useful measurement to gauge the genuine number of bunchesin an informational collection. This record is figured for each example point I in every one of the c



Volume: 04 Issue: 04 | April -2020

bunches lastly, normal of all figured values is the SL record of the arrangement of c bunches. The SL file of groups is characterized utilizing (13),

$$SL = \frac{1}{n} \sum_{i=1}^{n} \frac{(b_i - a_i)}{\max(a_i, b_i)}$$
(13)

where, n is the quantity of articles, ai is the normal separation

between I-th test and every single other example in its own group furthermore, bi is the separation of I-th test to its closest group. The greatest estimation of SL file gives the ideal arrangement of bunches. NIVA file has been figured as referenced in [21], utilizing (14),

$$NI = \frac{Comp}{Sep}$$
(14)

where Comp and Sep represent the compactness and separability of the set of clusters c. The minimum values of NIVA index represent good clustering.Similarly, Calinski- Harabasz index is also calculated as discussed in [21], using (15).

$$CH = \frac{InterScat}{IntraScat} \cdot \frac{n-c}{c-1}$$
(15)
sluster

individually. n is the quantity of

articles and c is the quantity of groups. Higher estimations of CH record demonstrate ideal grouping. TABLE 6 gives the outer group assessment result for social naming of element sets. Concentrating on the Fmeasure,

it is seen that social naming in PER-PER area has been done proficiently with the most elevated Fmeasure of 80 and practically comparative consequence of 78 F-measure score has been accomplished for both PER-LOC and ORG-PER areas. This outcome likewise gives the understanding on how great the groups are framed. Additionally, the most noteworthy Purity score has been acquired for PER-PER space. The best scores comparing to each space and metric are set apart in strong face.

TABLE 6: Results in (%) for outer bunch legitimacyfiles

Р	R	F	Pr	RI
79	82	80	81	76
76	81	78	77	75
76	81	78	74	75
	79 76	79 82 76 81	79 82 80 76 81 78	79 82 80 81 76 81 78 77

ISSN: 2582-3930

TABLE 7 depicts the inside bunch assessment result. It is realized that lower estimations of Davies-Bouldin and NIVA records, higher estimations of Dunn, Silhouette, Calinski-Harabasz and Score Function records are given by ideal grouping. In this manner, from the outcomes, it is seen that Dunn record gives the best outcome to PER-PER area, though, Silhouette file gives great outcome nearly altogether cases. The most reduced estimation of 40 of DB record if there should be an occurrence of ORGPERarea gives the best outcome. Littlest estimation of 54 in NIVA record and most noteworthy estimation of 76 in Calinski-Harabasz record give the best outcomes to PER-PER area. Too, the SF record yields an estimation of 82 for PER-PER area. The principle purpose for acquiring the best scores for PER-PER space is that the proposed work perceives the wrongdoing types most effectively.

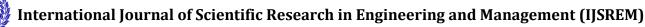
 TABLE 7: Results in (%) for inner group legitimacy

 records

records					
Domain DN	DB	SL	NI	СН	SF
PER-PER 81	42	74	54	76	82
PER-LOC 75	62	76	61	69	79
ORG-PER 71	40	73	64	71	77

$\boldsymbol{V}.$ CONCLUSION

The present work shows a solo methodology of extricating relations from papers dependent on criminal logical information. The proposed grouping method recognizes huge wrongdoing designs that can help both in criminology and criminal equity industry. Three unique parts of wrongdoing performed against ladies in India are brought into light by this trial examine work. We have named the groups as per the most successive setting word, however it may happen that a portion of the setting words existing in the group don't mirror a similar wrongdoing viewpoint as the mark of the group. All things considered, we can gather the setting words characterizing a similar importance. This assignment is known as rework extraction which is considered as a future work. The reword extraction can fundamentally improve the connection marking plot. Aside from the picked space of element sets, other various spaces can likewise be considered as future



C Volume: 04 Issue: 04 | April -2020

research work. This strategy can likewise be applied on general datasets. Extemporizations in the philosophy will additionally give a huge depiction of wrongdoing related exercises by investigating other parts of wrongdoing design examination and in the long run it will help the law requirement organizations to dissect wrongdoing at a quicker pace.

REFERENCES

[1] C. N. Satoshi Sekine, Kiyoshi Sudo, "Extended named entity hierarchy,"in Third International Conference on Language Resources and Evaluation(LREC-2002), February 2002, pp. 1818–1824.

[2] G. Weir and N. Anagnostou, "Exploring newspapers: A case study incorpus analysis," in ICTATLL Workshop, August 2007.

[3] A. I. C. H. Ku and G.Leroy, "Natural language processing and egovernment:Crime information extraction from heterogeneous datasources," in Ninth International Conference on Digital Government Research, May 2008, pp. 162–170.

[4] S. Brin, "Extracting patterns and relations from the world wide web," in Selected Papers from the InternationalWorkshop on TheWorldWideWeb

and Databases, 1999, pp. 172–183.

[5] E. Agichtein and L. Gravano, "Snowball: Extracting relations from largeplain-text collections," in Proceedings of the Fifth ACM Conference on Digital Libraries, 2000, pp. 85–94.

[6] A. Carlson, J. Betteridge, R. C. Wang, E. R. Hruschka, Jr., and T. M.Mitchell, "Coupled semi-supervised learning for information extraction,"in Proceedings of the Third ACM International Conference onWeb Search and Data Mining, 2010, pp. 101–110.

[7] D. S. Batista, B. Martins, and M. J. Silva, "Semi-supervised bootstrappingof relationship extractors with distributional semantics," in Proceedings of the 2015 Conference on Empirical Methods in Natural Language

Processing, Association for Computational Linguistics, September 2015, pp. 499–504.

[8] C. Zhang, W. Xu, Z. Ma, S. Gao, Q. Li, and J. Guo, "Construction of semantic bootstrapping models for relation extraction," Knowledge-Based Systems, vol. 83, pp. 128 – 137, 2015.

[9] T. Hasegawa, S. Sekine, and R. Grishman, "Discovering relations among named entities from large corpora," in Proceedings of the 42Nd Annual Meeting on Association for Computational Linguistics, no. 415, 2004.

[10] M. Zhang, J. Su, D. Wang, G. Zhou, and C. L. Tan, "Discovering relations between named entities from a large raw corpus using tree similarity-based

clustering," in Proceedings of the Second International Joint Conferenceon Natural Language Processing, ser. IJCNLP'05, 2005, pp. 378–389.

[11] R. F. Benjamin Rosenfeld, "Ures : an unsupervised web relation extractionsystem," in Proceedings of the 21st International Conference on Computational

Linguistics and 44th Annual Meeting of the Association for Computational Linguistics, 2006, pp. 667–674.

[12] Z. Syed and E. Viegas, "A hybrid approach to unsupervised relation discoverybased on linguistic analysis and semantic

typing," in Proceedings of the NAACL HLT 2010 First International Workshop on Formalisms and Methodology for Learning by Reading, 2010, pp. 105–113.

[13] T. P. Mohamed, E. R. Hruschka, Jr., and T. M. Mitchell, "Discovering relations between noun categories," in Proceedings of the Conference on Empirical Methods in Natural Language Processing, Association for Computational Linguistics, ser. EMNLP '11, 2011, pp. 1447–1455.

[14] A. Akbik, L. Visengeriyeva, P. Herger, H. Hemsen, A. Löser et al., "Unsupervised

discovery of relations and discriminative extraction patterns."Citeseer, 2012.

[15] W. Wang, R. Besançon, O. Ferret, and B. Grau, "Filtering and clusteringrelations for unsupervised information extraction in open domain," inProceedings of the 20th ACM International Conference on Information

and Knowledge Management, 2011, pp. 1405–1414.

[16] I. Boujelben, S. Jamoussi, and A. Ben Hamadou, RelANE: DiscoveringRelations between Arabic Named Entities. Springer International Publishing,2014, pp. 233–239.

[17] R. Basili, C. Giannone, C. Del Vescovo, A. Moschitti, and P. Naggar, "Kernel-based relation extraction for crime investigation," in AI*IA. Citeseer, 2009, pp. 161–171.

[18] R. Arulanandam, B. T. R. Savarimuthu, and M. A. Purvis, "Extracting crime information from online newspaper articles," in Second Australasian

Web Conference (AWC 2014), vol. 155, Jan 2014, pp. 31–38.

[19] H. A. Shabat and N. Omar, "Named entity recognition in crime news documentsusing classifiers combination," Middle-East Journal of Scientific

Research, vol. 23, no. 6, pp. 1215–1221, 2015.

[20] IRSIG-CNR, "Astrea, information and communication for justice," Italian Research Council/Research Institute on Judicial Systems (IRSIG-CNR),2006.

[21] P. Das, A. K. Das, J. Nayak, and D. Pelusi, "A framework for crime data analysis using relationship among named entities," Neural Computing and Applications, pp. 1–19, 2019.

[22] H. Shachnai and M. Zehavi, "Parameterized algorithms for graph partitioning problems," Theory of Computing Systems, vol. 61, no. 3, pp. 721–738,Oct 2017.

[23] E. Loper and S. Bird, "Nltk: The natural language toolkit," in Proceedings

of the ACL-02 Workshop on Effective Tools and Methodologies forTeaching Natural Language Processing and Computational Linguistics, vol. 1, 2002, pp. 63–70.

[24] T. Mikolov, K. Chen, G. Corrado, and J. Dean, "Efficient estimation of word representations in vector space," CoRR, vol. abs/1301.3781, pp. 1–12, 2013.

[25] P. Das, A. K. Das, and J. Nayak, "Feature selection generating directed rough-spanning tree for crime pattern analysis," Neural Computing and

Applications, pp. 1-17, 2018.

[26] Saitta, S. and Raphael, B. and Smith, I. F. C., "A Comprehensive Validity Index for Clustering," in Intell. Data Anal., vol. 12, no. 6, pp. 529–548, 2008.

[27] M. Rosvall, "Infomap," 2009. [Online]. Available:

http://http://www.mapequation.org/code.html

[28] Blondel, "Fast unfolding of communities in large networks," Journal ofStatistical Mechanics: Theory and Experiment, pp. 1–12, October 2008.



[29] N. M. Girvan, "Community structure in social and biological networks,"Proceedings of National Academy of Sciences of the United States of

America, vol. 99, no. 12, pp. 7821-7826, June 2002.

[30] Newman, "Modularity and community structure in networks," Proceedingsof National Academy of Sciences of the United States of America, vol.103, no. 23, pp. 8577–8582, May 2006.

[31] D. N. Reshef, Y. A. Reshef, H. K. Finucane, S. R. Grossman, G. McVean, P. J. Turnbaugh, E. S. Lander, M. Mitzenmacher, and P. C. Sabeti, "Detecting

novel associations in large data sets," Science, vol. 334, no. 6062, pp.1518–1524, 2011.

[32] http://data.gov.in

Biography

Munna Kumar MCA CSE Student of Kalinga University Naya Raipur ,Chhattisgarh Guided by

> Asst.Prof Gauri Upadhyay Dept.of CSE. of Kalinga University Naya Raipur ,Chhattisgarh

Asst.Prof Rahul Chawda HOD of CSE of Kalinga University Naya Raipur ,Chhattisgarh