

# A Study on MicroLEDs and their Manufacturing

Harsh A. Jadhav<sup>1</sup>, Prajwal R. Boldhane<sup>2</sup>,

Abhishek A. Nagpure<sup>3</sup>, Lokchand P. Chavhan<sup>4</sup>

Shri Ramdeobaba College of Engineering & Management, Nagpur

## **ABSTRACT:**

A display technology that uses LEDs as its main component is examined far better than traditional visual systems. When we compare microLED with other display technologies such as OLED, we get to know that MicroLED is superior to others. It has high contrast, speedy response time, long lifestyles, and reduction in electricity intake. Consequently, microLED presentations are believed as an excellent technology that may be taken as an alternative to LCD and OLED indisplay programs. But many improvement challenges remain such as e-full-coloration schemes, flaw, and yield control, repair technology, and value control. it is predicted that by the year 2025 displays based on microLED may cover 330 million units. In this paper, we've got received the new trends in micro-LEDs. We get to recognize the recent development and production manner of micro-LEDs.

**KEYWORDS:** microLEDs, monolithic fabrication, mass transfer

## **INTRODUCTION:**

MicroLEDs are upcoming flat-panel display technology. The pixels are made of microLEDs, in preference to everyday LEDs. The reason behind the tremendous use of microLED is that it is offering higher contrast, is electricity green, and presenting a high response time. MicroLED technology was invented in 2000. The simplest microLED makes use of inorganic material for display functions. MicroLED does no longer require separate backlighting. This indicates it's going to offer darker blacks and whiter whites. Production of microLEDs may be carried out using techniques, developing LEDs on the wafer, producing backplane, and transferring LEDs from wafer to display electronics. One other technique is developing microLEDs at once on the display backplane. MicroLEDs failed to get a boost as wished. MicroLEDs have several benefits OLED over and other display technology. MicroLEDs are developing display technology like OLEDs, because of their high contrast. quicker pace, and low price. MicroLEDs provide an extra brightness level together with longer usable lifestyles. This small size of microLEDs gives an extra quantity of uses in the display area together with headhooked-up displays, wearable displays, and so forth.




Fig. 1. Size comparison of microLED with general LED

MicroLEDs are the centesimal part of an everyday LED display. For that reason, those are a lot smaller and may offer a clear vision. There are two techniques to fabricate those microLEDs for consumer utility. The primary techniques to fabricate those microLEDs after which place them on display electronics. Any other beneficial technique is to fabricate or develop microLEDs directly on the display electronics. These techniques are presently being researched for greater precision and accuracy to broaden on a massive scale. The studies carried out on



microLEDs are simply on their operating and production procedures.

## **Design and Fabrication:**

The µLED has been manufactured from blue IIInitride LED wafers. These are grown on c-plane sapphire with patterned surfaces. Epilayer that is shaped with the aid of GaN and InGaN is shaped on the c-plane sapphire substrate via metalorganic Chemical Vapor Deposition (MOCVD). Indium Tin oxide, thickness 100nm, is used as ohmic p-contact and current spreading layer. The microLED epitaxial shape has few layers. These layers are made up of undoped GaN buffer layer, n-type GaN layer, InGaN as well as GaN quantum wells, p-type AlGaN layer, and p-type GaN layer which is placed on the top. After this, the LED surface is etched up to the n-GaN layer. Electron beam evaporation is used to deposit the p and n electrodes. For keeping uniform growth on the character wafer, gas Foil Rotation is used. A second rotation is used to enhance uniformity from wafer to wafer. A density disorder of nearly 0.1 defects per cm<sup>2</sup> is introduced by way of incorporating a CI2 in situ cleaning method among cassette-to-cassette wafer automation. If we want to boom the diameter of the sapphire substrate, to fulfill the needs of larger monolithic micro-displays, have some problems because of growing bowing induced with the aid of the huge thermal and lattice mismatches with the microLED epilayer structure. The wafer bowing has the primary hassle. Because of non-uniform temperature, there's non-uniform wafer distribution of Indium molar fractions at the wafer surface. Troubles consisting of wafer cracking and degradation of device homogeneity in etching also arise in wafer bowing. Use of thicker substrate, management of coalescence stage, inner-centered laser treatment, optimized wafer holder designs, putting strain compensator layers, and so on. Preventions are used to limit the non-uniformity of temperature and its cracking. It is carried out by way of lowering the bending in GaN which is placed on sapphire and

also GaN which is placed on silicon substrates by using stress implantation by making the use of an internally centered laser process. Due to the alternative bending direction, the stress which is triggered by laser is modified and is placed near the bottom side of the substrate to cover the stress which is generated by the GaN sapphire machine. At that instance, as it was placed near the linking number of the GaN and the silicon to minimize the gust of the GaN which was placed on the silicon substrate. For high-quality displays, there have to be uniform forward modern-day-voltage traits. To reduce or remove any electric non-uniformity, p and n electrode structures, an optimized riding circuit and optical designs are made. Any defect inside the parameters of microLEDs can truly make an effect on the display quality in addition to the price of the product. The LEDs are less prone to become defective when it comes to the fabrication part of the general LED. If there is any defect in the general LED substrate, it can greatly hamper the devices which contain microLEDs as the main component. This can cause a faulty pixel to appear on the device which is not acceptable. When we are dealing with large-sized mass transfer, it is difficult to deal with a faulty or unreliable pixel. The killer defect sizes are almost the same as 1micrometer and 3 micrometers, because of this that the defect rate needs to be less than 0.1%. Consequently, defect management to control killer numbers all through the mass switch is vital. This appears challenging however plays a key position in display fabrication. If we try to reduce the size of microLEDs and space which is kept among the devices, it may cause a serious problem in the processing. This will eventually degrade the performance of microLED. Another problem can arise called a reduction in quantum efficiency and can also hamper the same size quality. These defects are caused because of the higher density of defects on the surface. This is triggered while device processing and typically results in degraded electric injection inside the p-GaN. If we reduce the size of microLED then the



stress will be reduced. This will also reduce the field of polarization in Multi-Quantum wells (MQWs).

## **Assembly Technology:**

For the development of microLEDs, there are two strategies. The first approach is called mass transfer. It consists of picking up each individual microLED and precisely setting it onto the backplane. Any other approach is growing microLEDs without delay at the display surface. Each approach has its blessings and disadvantages as well.

## Mass Transfer:

The mass transfer method of microLEDs may be very essential in the manufacturing of hugescale, high-density, and full-color displays including smartphones, wearable displays, digital reality devices, tv, and many others. The mass transfer has a wonderful capacity to switch up to 10,000 microLEDs at a time at high speed and lower value charge. Few techniques can assist to bring together microLEDs on a big scale. These techniques electrostatic transfer. are electromagnetic transfer, laser-assisted transfer, fluid self-assembly, and elastomer stamping. This mass transfer process is nearly beneficial for displays larger than two inches to numerous inches. This can provide microLEDs with a greater flexible electric drive and decrease response time.

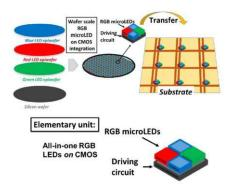


Fig. 2. Mass transfer process of microLED

#### Monolithic fabrication of micro-Displays:

There are varieties of monolithic strategies-

- a) Fully monolithic integration
- b) Monolithic hybrid

There is no hassle within the fully monolithic integration technique via the direct process of emission elements at the driver ICs. The reason at the back of it is that the processing temperature for emission elements, for LCDs and OLEDs, is typically under 4000<sup>0</sup>C. This will be withstood by way of the CMOS-primarily based driver ICs. But the temperature of growing the tri-nitride microLEDs is more than 9000°C. So, we can't grow and procedure microLEDs without delay at the backplane alongside preferred conventional ICs. III-nitride is an excellent material for LEDs and excessive frequency and excessive-power transistors. For that reason, a fully monolithic microdisplay can be constructed through the combination of individual GaN-based LED drivers with the aid of a GaN-basedtransistor for every pixel.

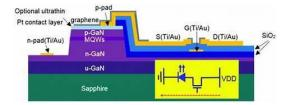


Fig. 3. Monolithic microLED display

There has been another demonstration carried further to monolithic fabrication. out It exclaimed that without the usage of the mass transfer method we will construct microLED displays. For this method, we require nanowire LEDs that are based on GaN. Using this method, a prototype was also built. It was a 1.5-inches RGB wearable display. In this display, 264 parts per inch density of microLED was taken into action. The size of microLEDs in this prototype was just 20micrometer. The backplane used for this process was Low-Temperature Polycrystalline Silicon (LTPS). Another prototype was also constructed along with this prototype. This second prototype was of size 0.7-



inches. It had a thousand parts per inch density of RGB display. The size of microLEDs was reduced in the second prototype and was of 10micrometer only. The backplane used for the second prototype was a CMOS glass backplane. For the manufacturing of both display prototypes, the direct wafer-to-wafer transfer era was used.

## **Applications:**

Considering the fact that those microLED displays are currently under greater studies, there are only some applications of microLED displays. The application of microLEDs is targeted at two sectors nowadays.

- 1) Automobile utility
- 2) Wearable display gadgets

MicroLED displays are used for car packaged which include HUDs, dashboards, rearview windows, and in-vehicle enjoyment gadgets. The AR Smart Glasses use Micro LED-primarily based Quanta-Brite light engine, which resources light supply with high performance and excessive uniformity with its GaN-on-Si generation.



Fig. 4. Wearable display using microLED

#### **CONCLUSION:**

MicroLED displays are the rising destiny of the display tech area. Regardless of having demanding situations inside the production of microLEDs, it could trade the manner of residing of modern requirements. MicroLEDs not only add greater pixel quality to the identical-sized traditional LED display, but additionally ensures to boom the contrast, brightness, and color parameter. After the development in microLED display production, there could be a great use of microLED display for destiny gadgets and the technologies. Decrease energy intake and better parameter withstanding have stuck the eyes of researchers and developers on microLEDs for next-era applications.

#### **REFERENCES:**

- 1. Vincent W. Lee, Nancy Twu and Ioannis Kymissis, "microled tech and their application", 2016.
- Zhaojun Liu, Chun Ho Lin, Byung Ryool Hyun, Chun Wei Sher, Zhijian Lu, BungQungLio, FulonghJuang, Tim Wu, Chi Hsing Ho, and Huo Ching Kio, "microled with quantum dots in display technology", 2020.
- 3. Kai Dung, Vitaliy Ayurtin, Natalia Izyunkaya, Umit Osgur, and Hadir Morkoc, "manufacturability perspective of microleds", 2019.
- Tinghu Wu, Chun Wei Sher, Yue Lin, Chun fin Le, Shijie Luang, Yijin Lu, Sung Wen Huang Chin, Weijie Gio, Hao Ching Kui, and Zong Chan, "microleds: a promising candidate for next generation displays", 2018.
- 5. Bonar, G. Valentine, Z. Jong, J. Small, and S. Gorden, "High brightness and low power consuming microLED array", 2016.
- 6. Lui Z. J., "monolithic microLED display on a substrate using flip-chip technology", 2009.
- Chaji R, Fathi E, Zamani A, "low cost microled display for every application", 2017.
- Bibl A, Higginson J. A, "method of transferring an array of micro devices", 2017.