

ABSTRACTION OF BIG DATA ARCHITECTURE AND ANALYTICS

Bhavya Shree Baba P.M
PG student
Dept. of MCA,
DSI,Banglore-78,India.

Bhagya H.B PG student Dept. of MCA, DSI,Banglore-78,India.

ABSTRACT: The term, Big Data 'has been instituted to allude to the immense main part of information that can't be managed by conventional information taking care of methods. Enormous Data is as yet a novel idea, and in the accompanying writing we mean to expound it in a tangible style. It initiates with the idea of the subject in itself alongside its properties and the two general methodologies of managing it. We have entered the huge information time. Associations are catching, putting away, and breaking down information that has high volume, speed, and assortment and originates from an assortment of new sources, including internet based life, machines, log records, video, content, picture, RFID, and GPS. These sources have stressed the capacities of conventional social database the board frameworks and brought forth a large group of new advances, methodologies, and stages. Huge Data (BD) is related with another age of advancements and structures which can tackle the estimation of amazingly huge volumes of differed information through ongoing preparing and investigation.

Keywords: Big Data, 3 V's, Hadoop, framework, architecture.

I. INTRODUCTION

Big data and analytics are "hot" topics in both the popular and business press. Articles in distributions like the New York Times, Wall Street Journal and Financial Times, just as books like Super Crunchers [Ayers, 2007], Competing on Analytics [Davenport and Harris, 2007], and Analytics at Work [Davenport, et al., 2010] have gotten the message out about the potential estimation of huge information and examination. Late decades, the expanding significance of information to associations has prompted quick changes in information gathering and the executives. Conventional data the board and information examination techniques ("investigation") are chiefly proposed to help inner choice procedures. They work with organized information types, existing chiefly inside the association. Since its commencement, every age of hierarchical information handling and examination strategies obtained another name. With the dispatch of Web 2.0, a lot of significant business information began being produced past the association by shoppers and, for the most part, by web clients. This information can be organized or unstructured, and can out of various sources, for example, interpersonal organizations, items saw in virtual stores, data perused by sensors, GPS signals from cell phones, IP addresses, cookies, bar codes and so on.

II. CONCEPTS OF BIG DATA

"Consistently, we make 2.5 quintillion bytes of information — so much that 90% of the information on the planet today has been made over the most recent two years alone. This information originates from all over the place: sensors used to accumulate atmosphere data, presents via web-based networking media destinations, advanced pictures and recordings, buy exchange records, and PDA GPS sign to name a few"[1]. Such enormous measure of information that is being delivered persistently is the thing that can be authored as Big Data. Huge Data translates beforehand immaculate information to determine new understanding that gets incorporated into business activities. Be that as it may, as the measure of information expands exponential, the present methods are getting to be out of date. Managing Big Data requires comp. Enormous Data can be basically characterized by clarifying the 3V's - volume, speed and assortment which are the driving components of Big Data measurement. Gartner expert, Doug Laney [3] presented the well known 3 V's idea in his 2001 metagroup distribution, 3D information the board: Controlling Data Volume, Variety and Velocity'.



Figure-1: schematic representation of the 3V's [4] of Big

Volume: The expansion in information volume in big business type frameworks is brought about by the measure of exchanges and other conventional information types, just as by new information types. An excess of information turns into a capacity issue, yet in addition greatly affects the intricacy of information examination; this basically concerns the enormous amounts of information that is produced consistently. At first putting away such information was dangerous due to high stockpiling expenses. Anyway with diminishing stockpiling costs, this issue has been kept to some degree under control starting at now .However this is only a



Volume: 03 Issue: 07 | July -2019 ISSN: 2590-1892

Impermanent arrangement and better innovation should be created. Cell phones, E-Commerce and long range interpersonal communication sites are models where monstrous measures of information are being created. This information can be effectively recognizes organized information, unstructured information and semi-organized information.

Velocity: alludes to both the speed with which information is delivered and that with which it must be prepared to fulfill need. This includes information streams, the formation of organized records, just as accessibility for access and conveyance. The speed of information age, handling and examination is consistently expanding because of continuous age forms, demands coming about because of consolidating information streams with business procedures, and basic leadership forms. The speed of the information handling must be high, while the preparing limit relies upon the sort of preparing of the information streams; In what presently appears the pre-notable occasions, information was prepared in bunches. Anyway this strategy is just doable when the approaching information rate is slower than the cluster handling rate and the postponement is quite a bit of an obstruction. At present occasions, the speed at which such titanic measures of information are being produced is staggeringly high.

Variety: changing over huge volumes of value-based data into choices has dependably been a test for IT pioneers, in spite of the fact that in the past the sorts of produced or prepared information were less different, less difficult and generally organized. At present, more data originating from new channels and developing advances - essentially from web based life, the Internet of Things, versatile sources and web based promoting - is accessible for examination and creates semi organized or unstructured information. This incorporates unthinkable information (databases), various leveled information, reports, XML, messages, web journals, texting, click streams, log documents, information metering, pictures, sound, video, data about offer rates (stock ticker), money related exchanges and so on.;

Actualizing Big Data is a mammoth assignment given the huge volume, speed and assortment. -Big Data|| is a term incorporating the utilization of procedures to catch, process, examine and imagine conceivably enormous datasets in a sensible time span not available to standard IT innovations. By augmentation, the stage, instruments and programming utilized for this object are by and large called —Big Data technologies||. [7] Currently, the most regularly actualized innovation is Hadoop. Hadoop is the zenith of a few different innovations like Hadoop Distribution File Systems, Pig, Hive and HBase. And so forth. Nonetheless, even Hadoop or other existing methods will be exceptionally unequipped for managing the complexities of Big Data sooner rather than later. Coming up next are not many situations where standard handling ways to deal with issues will flop because of Big Data

Large Synoptic Survey Telescope (LSST): More than 30 thousands gigabytes (30TB) of pictures will be created each night during the decade – long LSST review sky.|| [8]

- There is a result to Parkinson's Law that states:
 Data extends to fill the space accessible for storage.
 [9].
- This is never again valid since the information being created will before long surpass all accessible stockpiling space. [10][8]
- 72 long periods of video are transferred to YouTube each minute. [11]

Inconstancy: alludes to how changing the significance of the information is. This is found particularly with characteristic language handling. Organizations need to create complex projects which can comprehend the unique circumstance and disentangle the exact importance of words:

Perception: alludes to how intelligible and open the information introduction is. Numerous spatial and worldly parameters and connections between them must be utilized so as to acquire something which is effectively intelligible and noteworthy;

Value: alludes to the limit of the information to bring new experiences for making learning.

There are at present two general ways to deal with enormous information:

Divide and Conquer utilizing Hadoop:

The immense informational index is spreaded into littler parts and prepared in parallel style utilizing numerous servers.

Brute Force utilizing innovation on any semblance of SAP HANA: Compress the informational index into single unit when the one amazing server with huge capacity Understand that what is believed to be enormous information today won't appear to be so huge later on [Franks, 2012]. Numerous information sources are at present undiscovered—or if nothing else underutilized. For instance, each client email, client administration visit, and online life remark might be caught, put away, and dissected to all the more likely comprehend clients' assumptions. Web perusing information may catch each mouse development so as to all the more likely comprehend clients' shopping practices. Radio recurrence distinguishing proof (RFID) labels might be set on each and every bit of product so as to survey the condition and area of each thing. Figure 1 demonstrates the anticipated development of huge information.

Volume: 03 Issue: 07 | July -2019

ISSN: 2590-1892

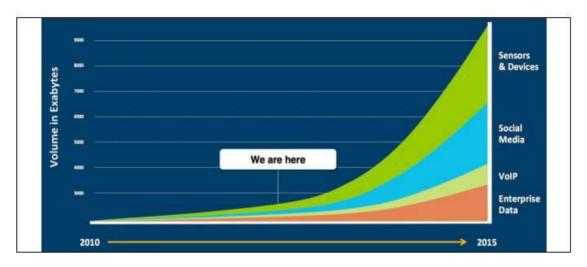


Figure: 2 the Exponential Growth of Big Data

III. BIG DATA ANALYTICS

Big Data Analytics (BDA) is another methodology in data the board which gives a lot of abilities to uncovering extra an incentive from BD. It is characterized as "the way toward analyzing a lot of information, from an assortment of information sources and in various configurations, to convey bits of knowledge that can empower choices in genuine or close continuous" [4]. BDA can be utilized to recognize examples, relationships and abnormalities [4], [5]. BDA is an alternate idea from those of Data Warehouse (DW) or Business Intelligence (BI) frameworks. Gartner characterizes a DW as "a capacity engineering intended to hold extricated information from exchange frameworks, operational information stores and outer sources. The distribution center at that point consolidates that information in a total, outline structure appropriate for big business wide information investigation and revealing for predefined business needs" [6]. BI is characterized as "a lot of techniques, procedures, models, and innovations that change crude information into important and valuable data used to empower increasingly viable vital, strategic, and operational experiences and basic leadership" [7]. Without anyone else, put away information does not create business worth, and this is valid for conventional databases, information distribution centers, and the new advances for putting away huge information (e.g., Hadoop). When the information is suitably put away, nonetheless, it very well may be examined and this can make gigantic worth. An assortment of investigation advancements, methodologies, and items have risen that are particularly appropriate to huge information, example, in-memory examination, in-database investigation, and machines

IV. ARCHITECTURES FOR BD SYSTEMS:

The intricacy of BD frameworks required the improvement of a particular design. These days, the most ordinarily utilized BD design is Hadoop. It has reimagined information the board since it forms a lot of information, auspicious and effortlessly.

The Hadoop Framework

Traditional SQL database the board frameworks are never again fit to oversee such enormous and complex informational indexes as in BD. When working with huge volumes of information we need an answer that permits ease stockpiling, while additionally guaranteeing a decent preparing presentation. One conceivable arrangement is the Apache Hadoop programming system.

Hadoop: is an open source venture created by Apache which can be utilized for the conveyed preparing of enormous informational indexes. It keeps running on different groups utilizing basic programming models. The plan of the Hadoop structure guaranteed its versatility notwithstanding when assignments are kept running on a large number of PCs, each with its own handling and capacity ability.

Since 2010, Hadoop has been generally embraced by associations for the capacity of enormous volumes of information and as a stage for information investigation. Hadoop is as of now utilized by numerous organizations for which the volume of information produced day by day surpasses the capacity and preparing limit of regular frameworks. Adobe, AOL, Amazon.com, eBay, Face book, Google, LinkedIn, Twitter, Yahoo are a portion of the organizations utilizing Hadoop.

Extra programming bundles can be introduced over or close by Hadoop, shaping what is known as the Hadoop biological system. They are intended to cooperate as a powerful answer for the capacity and handling of information. The Hadoop items which are coordinated into most dispersion are HDFS, MapReduce, HBase, Hive, Mahout, Oozie, Pig, Sqoop, Whirr, Zookeeper and Flume.



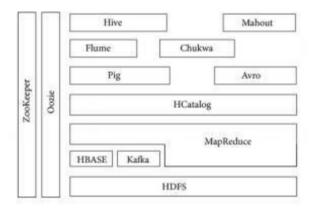


Figure: 3The Hadoop Ecosystem

The center of Apache Hadoop comprises of two parts: a circulated document framework (HDFS - Hadoop Distributed File System) and a structure appropriated preparing (MapReduce) [9]. Hadoop was intended to work in a bunch engineering based on normal server gear. Given the circulated stockpiling, the area of the information isn't known previously, being dictated by Hadoop (HDFS). Each square of data is duplicated to different physical machines to stay away from any issues brought about by defective equipment. In contrast to conventional frameworks, Apache Hadoop gives a restricted arrangement of functionalities for information preparing (MapReduce), however can improve its presentation and its stockpiling limit as it is introduced on progressively physical machines. MapReduce handling isolates the issue into sub-issues which can be fathomed autonomously (the guide stage), in the way of "partition et impera". Every one of the subissues is executed as near the information on which it must work as could be expected under the circumstances. The aftereffects of the sub-issues are then joined

As indicated by necessities (the decrease stage). Segments construct the establishment of four layers of the Hadoop Ecosystem, which make up a gathering of extra programming bundles [9], [10].

Information Storage Layer, for putting away information in a disseminated record framework. It comprises of:

- **+ HDFS**: the main distributed storage.
- * HBase: a NoSQL segment situated appropriated database dependent on the Google BigTable model which uses HDFS as capacity media. It is utilized in Hadoop applications which require irregular read/compose activities on extremely enormous informational collections, or for applications which have numerous customers. HBase has three primary segments: a customer library, an ace server, and a few locale servers.
- YARN a resource management platform which guarantees security and information administration on various clusters.
- Hive an information stockpiling stage (DW) utilized for querying• and overseeing enormous informational indexes from dispersed capacity. Hive utilizes a SQL question language named HiveQL;
- ❖ Avro serializes the information, oversees remote method calls and trades information starting with one program or language then onto the next. Information is spared dependent on its own diagram since this empowers its utilization with scripting dialects, for example, Pig;

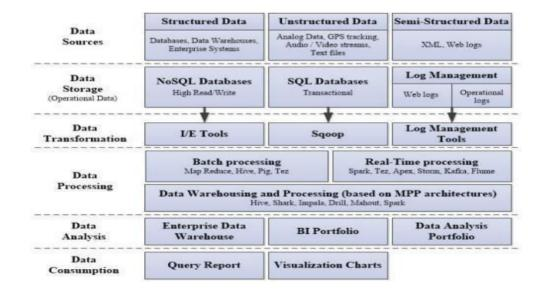


Figure: 4 the architecture of a BD integration ecosystem

Volume: 03 Issue: 07 | July -2019

Data sources: the development of tables which are put away in the Cloud and of portable foundations has prompted a huge increment in the size and intricacy of informational indexes. The information mix biological systems should in this manner incorporate different techniques for the entrance and capacity of a gigantic amount of changed information. The accompanying grouping can be made:

Data storage: the information gathered is put away in NoSQL/SQL databases, or Log Management frameworks for logs;

Data Transformation: so as to stack information into the handling stage, it should initially be changed by utilizing: import/send out instruments (SQL/NoSQL merchant explicit devices), Sqoop (information source to Hadoop information change device), Log the board apparatuses;

Data Processing: both organized and unstructured information are consolidated so cluster preparing or ongoing handling can be performed. Information Warehousing and Processing at that point create usable information for information utilization.

Data Analysis: can be performed utilizing: DWs: guarantee the essential fundamental data. New usefulness must be included for the better reconciliation of unstructured information sources and for fulfilling the degree of execution required by investigation stages. So as to perform key choices, operational investigation must be isolated from profound examination, which utilizes chronicled information.

Data Consumption: the aftereffects of the information investigation must be exhibited is an intelligible and open structure to the last clients. Inquiry reports or representation outlines can be utilized.

REFERENCES:

- [1] J. Gantz, D. Reinsel, "Extracting value from chaos", IDC iView, 2011, pp 1–12.
- [2] E. Mcnulty, "Understanding Big Data: The Seven V's", Dataconomy, May 22, 2014.
- [3] Gartner, "Big Data Strategy Components: Business Essentials", October 9, 2012.
- [4] Gartner, "IT glossary: big data" [webpage on the Internet]. Stamford, CT; 2012.
- [5] Canada Inforoute, "Big Data Analytics in health", White Paper, Full Report, April 2013
- [6] A. Alexandru, D. Coardos, "BD in Tackling Energy Efficiency in Smart City", Scientific Bulletin of the Electrical Engineering Faculty, vol. 28, no. 4, pp. 14-20, 2014, Bibliotheca Publishing House, ISSN 1843-6188.

[7] Arthur G. Erdman*, Daniel F. Keefe, Senior Member, IEEE, and Randall Schiestl, Applying Regulatory Science and Big Data to Improve Medical Device Innovation, IEEE TRANSACTIONS ON BIOMEDICAL ENGINEERING, VOL. 60, NO. 3, MARCH 2013

ISSN: 2590-1892

- [8] http://lsst.org/lsst/google
- [9] http://en.wikipedia.org/wiki/Parkinson's_law
- [10] http://www.economist.com/node/15557443
- [11]http://www.youtube.com/t/press_statistics/? hl=en
- [12] http://www.internetlivestats.com/twitter-

statistics/.

[13]http://www.internetlivestats.com/google-search-statistics/