

## **Advanced Rider Assistance System**

1. Ms G.NagaLakshmi M.Tech(Asst.Prof), 2.B.Mounika, 3.A.Abhilash, 4. N.Bhavana,

5. M.Raviraja, 6.G.Gopinadh

# **DVR&DR.HS MIC COLLEGE OF TECHNOLOGY**

#### ABSTRACT:

Growth in population has led to the growth in technology. people use two wheeler on large number and number of accidents taking place is increasing progressively. Road accidents are unfortunately the most frequent incident cases and overall cause of damage. bike accidents around 1.3 million people die every year. majority of these accidents are because of distraction or the drowsiness of driver. To prevent such accidents we propose a system which alerts the driver and provides safety to the driver.

ARAS prevent the driver from getting diverted which leads to road accidents, the system module on vehicle uses a sensor that alert the user. Even if accident occurs the existing crash sensor detects the sudden vibrations of vehicle thereby triggering air bag circuit that inflates in front of driver, the location will be send as SMS through GSM to existing contacts.

The best feature of ARAS provides security by sending SMS through GSM, where the owner send SMS as LOCK ENGINE, the engine and fuel injector will be switched off and UNLOCK ENGINE will again start the vehicle.

ARAS uses an eye blinking sensor to detect the drowsiness of driver, alerting the driver by a beep sound and vibration. We also include (MQ3) sensor and pressure sensors to switch off

the ignition when rider either found to be drunken or not wearing a helmet. By the execution of this project more safety and security are provided to the driver.

**KEYWORDS**: Aras, GSM, GPS, Arduino, MQ3, HC-SR04,

#### **INTRODUCTION:**

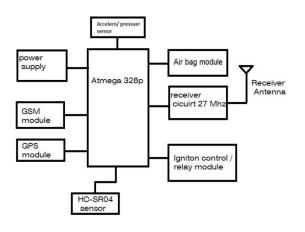
Growth in population has led to the growth in technology. people use two wheeler on large number and number of accidents taking place is increasing progressively. To prevent such accidents we propose a system which alerts the driver and provides safety to the driver. ARAS prevent the driver from getting diverted which leads to road accidents.

ARAS uses an eye blinking sensor to detect the drowsiness of driver, alerting the driver by a beep sound and vibration. We also include (MQ3) sensor and pressure sensors to switch off the ignition. Even if accident occurs the existing crash sensor detects the sudden vibrations of vehicle thereby triggering air bag circuit that inflates in front of driver. The best feature of ARAS provides security by sending SMS through GSM, where the owner send SMS as LOCK ENGINE, the engine and fuel injector will be switched off and UNLOCK ENGINE will again start the vehicle.

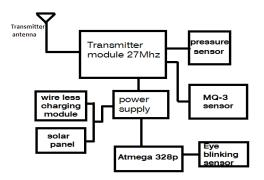


## **BLOCK DIAGRAM**

## • BIKE ECU:



## **HELMET ECU:**



## **ARDUINO:**

Arduino is an open-source physical computing platform based on a simple I/O board and a development environment that implements the Processing/Wiring language.

## **Description:**

Microcontroller	:ATmega328		
Operating Voltage	: 5V		
Input Voltage (recommended) : 7-12V			
Input Voltage (limits)	: 6-20V		
Digital I/O Pins	: 14		
Analog Input Pin	:6		
DC Current per I/O Pin	: 40 mA		
DC Current for 3.3V Pin	: 50 mA		
Flash Memory	:32KB (ATmega328)		
SRAM	:2KB (ATmega328)		
EEPROM	:1KB (ATmega328)		
Clock Speed	: 16 MHz		
Length	: 68.6 mm		
Width	: 53.4 mm		

## **GSM MODULE:**

The sim 900A module with RS232 interface is a fully quad band solution in land grid array type which can be installed in purchaser applications.SIM900A supports Transmission of voice, SMS and data instruction with low power consumption, and it can fix in to reduce and compressed demands of custom design. Sim900A can be guided using simple AT commands.

#### **GPS MODULE:**

GPS abbreviated as Global positioning system. This is also known as NAVSTAR, that we use was implemented by the military of US and has been fully functional since 1995.

Presently the GPS system is worked by 31 active satellites, inclined 55 degrees to the equator in a space orbit.



## **ULTRSONIC SENSOR:**

Ultrasonic sensor is an electronic device which is used to measure the distance/range to an obstacle by sound waves.

ultrasonic observing is one of the best method to sense vicinity and detect levels with more reliability. The main principle of ultrasonic sensor is high frequency sound pulses at regular intervals.

#### **BUZZER:**

Buzzer is also known as Beeper. it is an audio signalling instrument. it is either mechanical, electromechanical or piezo electric/piezo.

The main moto of Beeper is Indication by Alarm to the rider which is operated with 4-8V DC at frequency of 2300hz.

#### ALCOHOL SENSOR:

An alcohol sensor finds the concentration of alcohol in the air and an analog voltage is an output reading. This sensor can activate at temperature from - 10to50 degree centigrade with a power supply is less than 150Ma to 5 V.

currently they are mainly used by traffic police to detect the alcohol concentration users have to blow in the straw for few seconds.

#### **RELAY MODULE:**

The relay module is a hardware device with which we can remotely control devices over a network or internet. Relays are used to control many circuits by one signal or to control a circuit by an independent low-power signal.

Relays are used as signal repeaters. Relay is an electromechanical switch which can ON or OFF, it lets the current thorough or not and can be controlled with low voltages provided by the arduino pins.

#### **AIRBAG MODULE:**

Air bag control module is generally placed in driver jacket. It monitors the vehicles sensors and stores the information in a temporary file.

The information is then relayed to the air bag sensors and these are expanded during impact. That causes

a problem and prevents airbag from expanding when they are most needed and results in dangerous consequences.

#### **PRESSURE SENSOR:**

A pressure sensor is a electronic instrument. It is used for pressure measurement of liquids & gases. pressure sensors are designed in dynamic mode for capturing very high speed changes in pressure.

These are mainly used for monitoring in applications. It is also called as pressure transducer, pressure transmitter etc....

#### **PROGRAM CODE:**

#include <SoftwareSerial.h> // Library for using serial
communication

#include <TinyGPS++.h>

SoftwareSerial SIM900(7, 8); // Pins 7, 8 are used as 7tx 8rx used as software serial pins

#define trigPin 13

#define echoPin 12

#define buzzer 6

long duration, distance;

String incomingData; // for storing incoming serial data

String message = ""; // A String for storing the message

int relay\_pin = 10; // Initialized a pin for relay
module

// Arduino gps car accident location tracking system
using Neo 6m gps module and sim900A //gsm
module.

static const int RXPin = 3, TXPin = 2; //tx3 rx2

static const uint32\_t GPSBaud = 9600;

int m = 9740;



int y = 71;	Serial.println(" please wait!");
TinyGPSPlus gps;	pinMode(limits, INPUT);
SoftwareSerial ss(RXPin, TXPin); // for gps	digitalWrite(limits, HIGH);
//SoftwareSerial SIM900(7, 8); // for gsm module	Serial.println(F("Wellcome BOSS"));
	Serial.print(F("plz wait loading"));
String textForSMS;	// set SMS mode to text mode
int limits = 4; // limit switch	SIM900.print("AT+CMGF=1\r");
String datareal;	delay(100);
String dataimaginary;	
String combined;	<pre>// set gsm module to tp show the output on serial</pre>
int raw = 1000000;	out
String datareal2;	SIM900.print("AT+CNMI=2,2,0,0,0\r");
String dataimaginary2;	delay(100);
String combined2;	Serial.println();
void setup()	, ,
	}
{	// conding cms loop for Cns
SIM900.begin(19200);	// sending sms loop for Gps
Serial.begin(9600);	
pinMode(relay_pin, OUTPUT); // Setting erlay pin as output pin	void sendSMS(String message)
digitalWrite(relay_pin, HIGH); // Making relay pin initailly low	{
pinMode(trigPin, OUTPUT);	SIM900.print("AT+CMGF=1\r"); // AT command to send SMS message
pinMode(echoPin, INPUT);	delay(100);
pinMode(buzzer,OUTPUT);	SIM900.println("AT + CMGS =
ss.begin(GPSBaud);	\"+919490717368\""); // recipient's mobile number, in international format
delay(1000); // give time to log on to network.	delay(100);



SIM900.println(message); to send	// message	if(incomingData.indexOf("ON")>=0)
delay(100);		{
	// Fad AT	<pre>digitalWrite(relay_pin, HIGH);</pre>
SIM900.println((char)26); command with a ^Z, ASCII code 2	// End AT 26	message = "ENGINE IS ON";
delay(100);		<pre>// Send a sms back to confirm that the relay is turned off</pre>
SIM900.println();		send_message(message);
delay(1000); time to send SMS	// give module	}
}		digitalWrite(trigPin, LOW);
// loop for limit switch		
		delayMicroseconds(2);
void loop()		digitalWrite(trigPin, HIGH);
{		delayMicroseconds(10);
//Function for receiving sms		digitalWrite(trigPin, LOW);
receive_message();		duration = pulseIn(echoPin, HIGH);
		distance = (duration/2) / 29.1;
<pre>// if received command is to tur</pre>	n on relay	if (distance < 70)
if(incomingData.indexOf("OFF")	>=0)	{
{		digitalWrite(buzzer,HIGH);
digitalWrite(relay_pin, LOW);		delay(1000);
message = "ENGINE IS OFF";		} else
// Send a sms back to confirm t	that the relay is	digitalWrite(buzzer,LOW);
turned on		// GPS loops
<pre>send_message(message);</pre>		while (ss.available() > 0)
}		if (gps.encode(ss.read()))
		displayInfo();
<pre>// if received command is to tur</pre>	n off relay	if(digitalRead(limits) == LOW)



{	}
int Ia0=gps.location.lat();	
int lo0=gps.location.lng();	// info to print on serial monitor
<pre>double latitude1 = gps.location.lat()*10000000;</pre>	
double longitude1 = gps.location.lng()*10000000;	void displayInfo()
long int la1=latitude1-(la0*10000000);	{
long int lo1=longitude1-(lo0*10000000);	Serial.print(F("Location: "));
String latitude=String(la0);	if (gps.location.isValid())
latitude.concat(".");	{
latitude.concat(la1)	<pre>Serial.print(gps.location.lat(), 6);</pre>
String longitude=String(lo0);	Serial.print(F(","));
longitude.concat(".");	<pre>Serial.print(gps.location.lng(), 6);</pre>
longitude.concat(lo1);	Serial.print(" ");
Serial.println(latitude);	}
Serial.println(longitude);	else
textForSMS = "";	{
textForSMS = textForSMS + " Emergency alert	<pre>Serial.print(F("INVALID"));</pre>
accident at ";	}
textForSMS.concat(latitude);	
textForSMS = textForSMS + " ";	Serial.println();
textForSMS.concat(longitude);	}
sendSMS(textForSMS);	
Serial.println(textForSMS);	void receive_message()
Serial.println("message sent.");	{
delay(1000);	if (SIM900.available() > 0)
}	{
else	incomingData = SIM900.readString(); // Get the
digitalWrite(limits, HIGH);	data from the serial port.



Serial.print(incomingData);

```
delay(10);
```

```
}
```

```
}
```

void send\_message(String message)

#### {

SIM900.println("AT+CMGF=1"); //Set the GSM Module in Text Mode

delay(100);

SIM900.println("AT+CMGS=\"+919490717368\""); // Replace it with your mobile number

delay(100);

SIM900.println(message); // The SMS text you want to send

delay(100);

SIM900.println((char)26); // ASCII code of CTRL+Z

delay(100);


SIM900.println();

delay(1000);

}

## **RESULT:**





#### **CONCLUSION:**

Finally we are going to conclude our project is mainly to prevent accidents by making riders should follow the traffic rules to rider must wear helmet, eye blinking sensor which is used to activate automatically when the rider going to inactive stage. vehicle will automatically off when the rider taken alcohol. we can lock engine when the vehicle going to theft through SMS by rider mobile. we can also provide air bag for safety to the rider. Its alerts the rider when obstacle comes. among all these we need some power, we are providing that power through wireless charging.



## **REFERENCES:**

- Proceedings of the international conference on inventive research in computing application(ICIRCA2018) IEEE Explore complaint part number:CFP18N67-ART:ISBN:978-1-5386-2456-2.
- Ahrems, Janeks. "Development of V2V and GPS based collision warning algorithm for uncontrolled intersections." Electronics, 2017. IEEE, 2017.
- Neethu P and Siddharth Shelly. "INTER INTRA VEHICULAR COMMUNICATION" International Journal on Cybernetics & Informatics (IJCI) Vol. 5, No. 2, April 2016.
- Balador, Ali, et al. "A reliable token-based MAC protocol for V2V communication in urban VANET." Personal, Indoor, and Mobile Radio Communications (PIMRC), 2016 IEEE 27th Annual International Symposium on. IEEE, 2016.
- Begun,daniela.;"Mercedes implements a drowsy driver alert system,"internet:http://hothardware.com/news/me rcedes-implements-a-drowsy-driver-alert system/,December 26,2016.
- "Adoptive cruise control and distance alert-to help the driver keep a proper distance to the vehicle infront", internet:http://www.zercustoms.com/news/volvocollision-warning-with-auto-brea.html,aug 28,2014.