

Automatic Railway Gate Controlling and Smart System of Railway Gate Crossing Using IoT

Akash Waghmare¹, Himanshu Ghate², Gaurav Maske³, Pradarshit Kurzekar⁴

Department of Computer Science & Engineering Priyadarshini Bhagwati College of Engineering

Abstract -The main objective of this paper to propose the smart system of controlling the railway gate automatically to avoid the accident while crossing the railway gate as well as smart way of railway gate crossing using the mobile application. In this system we are using the Internet of Thing(IoT). IoT is a network of interconnected devices which are connected with sensors. These IoT devices are communicating with each other without human interaction. This work will provide an Automatic Railway Gate Control, which operates the railway gate without gatekeeper which makes it useful for operation at levelcrossing. This system deals with the reduction of time of which the gate is being kept closed and providethe safety to the road users by reducing the accidents that usually occur due to carelessness of road users andthe gatekeepers. In addition to this, one more additional feature is implemented for the drivers convenience who can use for the level crossing. Here, driver needs to install the mobile application in their mobile by which they can check the railway gate is open or close. The Ultrasonic sensor detect the train is coming or not and with help of NodeMCU send to the Google Firebase and Firebase will send the same information to NodeMCU which is located at level crossing and close the gate with the help of Servo Motor, and when the train departure from the another side Ultrasonic Sensor it will again send data to Google Firebase and Firebase again give command to NodeMCU to open the gate which is located at level crossing. This is cost effective, real time and time saving automatic system.

Key Words: NodeMCU, Ultrasonic Sensor, Servo Motor, LED(Light Emmiting Diode), Aurduino IDE, Google Firebase, MIT App Inventor, Wi-Fi.

1.INTRODUCTION

India has the world's fourth longest railway network. The railway system in India and other countries is the most commonly used for transportation mode and it is also a one of the low cost transportation mode which appplied in various transportation mode. In India there are thousands of rails

running on track every day. In railway system, it isimpossible to stop some of the critical situations or emergencies which are arising during the running of train. In these transportation many accidents are happened at raiway level crossing because carelessness of gatekeeper. To avoid these accident we are introducing the automatic railway gate cntrolling and smart way of level crossing. In order to avoid the human mistakes that could occur during the operation of railway gates, a new automatic railway gates control system using IoT is developed. The proposed system attempts to develop a system which automates the gate operations, which also reduces human power and also increases the efficiency. It minimize the maintainence cost and one time installation is done instead of various times installation.

The proposed of automatic railway gate control system is to run automatically without gateman. An arrangement of physical components in a such way that the sensor sense the arriving of the train and departuring of the train, gate is open and close automatically whenever it get the commands from the sensor through the Google Firebase. Two Ultrasonic sensors placed near about 6-7 Km away from the railway gate crossing on both the side. This Ultrasonic sensor are connected to NodeMCU. And NodeMCU should connected to Wi-Fi. At railway gate crossing Servo Motor is connected to another NodeMCU which will open and close the gate.

In addition to these railway gate is opened or closed cheking mobile application is developed. For the information of gate is opened or closed user have to install the RGCPoint (Railway Gate Check Point) in his/her mobile. For sending the information of railway gate same Google Firebase service is used. Whenever the railway gate data change it will also reflect on the mobile application.shows the suggested format and appearance of a manuscript prepared for SPIE journals. Accepted papers will be professionally typeset. This template is intended to be a tool to improve manuscript clarity for the reviewers. The final layout of the typeset paper will not match this template layout.

2. Related Work

ProposedTechnique	Author	Year	Published
			in



International Journal of Scientific Research in Engineering and Management (IJSREM)

Volume: 04 Issue: 02 | Feb -2020 ISSN: 2582-3930

Pressure SensedFast Response Anti- Collision System for AutomatedRailway Gate Control	Subrata Biswas, Rafiul Hoque Bhuiyan, Samiul Hoque, Robiul Hasan, Tanzila Nusrat Khan	2013	American Journal of Engineerin g Research (AJER)
Automatic Railway Gate Control System Using RFID withHigh Alerting System	Rohini Jadhav, Harshal Patil, Prof. M. S. Wagh	2017	Concepts Journal of Applied Reasearch (CJAR)
Automatic Control of Railway Gates and DestinationNotificatio n System using Internet of Things (IoT)	Chandrappa S, Dharmanna Lamani, Shubhada Vital Poojary, Meghana N U	2017	Morden Education and Computer Science (MECS)
Unmanned Multiple Railway Gates Controlling and Bi- directional Train Tracking with Alarming System using Principles of IoT	Afsana Ahmed, Kazi Rifah Noor, Ahmed Imteaj,Tanveer Rahman	2018	Innovations in Science, Engineerin g and Technology (ICISET)

A. Pressure SensedFast Response Anti-Collision System for AutomatedRailway Gate Control

It developed the anti-collision system when sometimes vehicles get stuck at the level crossing of the rail-lineand train is coming to that level crossing the railway gate automatically control and it will not change the signaling light for the train. The whole operation of this project has been controlled by a MicrocontrollerPIC16F84A.

B. Automatic Railway Gate Control System Using RFID withHigh Alerting System

This paper deals with control system of railway gate using the microcontroller. This model uses automatic control or operation of gate and reduces the human labors. The concept of the paper is to control the railway gate using microcontroller PIC16F877A.

C. Automatic Control of Railway Gates and DestinationNotification System using Internet of Things (IoT)

This paper proposed the advanced system of controlling the railway gate using Rasbery-Pi. A special feature is added to these system it also send the destination notification using RFID(unique Id assigned for each train). To send the message

to passengers an online portal way2sms is used.Here passenger needs to provide name, email id, password, and phone number.

D. Unmanned MultipleRailway GatesControlling and Bidirectional Train Trackingwith Alarming System using Principles of IoT

This paper developed the controlling of the railway gate by using the GPS(Global Positioning System) module to find out the location of train and distance between railgate andtrain. And it also use the GSM(Global System for Mobile) module for sending alert message to any kind of vehical.

3.Design And Implimentation

A. Hardware Arrangement and Physical Connection:

In this project we are using harware such as NodeMCU, Ultrasonic Sensor, Servo Motor, LED, Buzzer, etc. For working the system component we need to do the hardware connection as shown in the Fig. 1. Digital pins D1, D4 of NodeMCU are connected to Tring of Ultrasonic sensors and digital pins D2, D3 of NodeMCU are connected to Echo of sensors. Digital pin D5 is connected to Green LED, D6 is connected to Red LED, D7 is connected to Servo Motor, D8 is connected Buzzer. GND of all component are connected to GND of NodeMCU. 5V of Servo Motor and VCC of Ultrasonic Sensor is connected to 3V of NodeMCU.

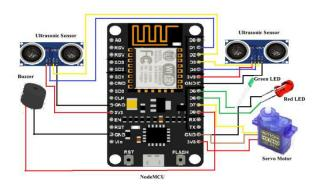


Fig -1: Hardware Arrangement and Physical Connection

The following Fig. 2 is the actual implementation of the hardware. All component are connected to microcontoller NodeMCU and also it operate by the NodeMCU. There are 16 general purpose input output pins in NodeMCU. It also having inbuilt Wi-Fi module. So we are using only singal NodeMCU. In this we are using only one NodeMCU, two Ultrasonic Sensor, one Servo Motor, one Buzzer and Red and Green LED.






Fig -2: Setup of Hardware

B. Upploding Code To NodeMCU:

We are using Aurdino IDE for uploading the code to the NodeMCU. For uploading the code we have to use USB cable. Arduino IDE is a software by that we can do the programming for the various IoT base hardware like NodeMCU. The Arduino IDE programming language is similar to C/C++ languages.

We install ESP8266 board by ESP8266 Community to make the interface between the Aurdino IDE and NodeMCU. For sending the data to the Google Firebase we include the preprocessing library FirebaseArduino.h . This will help to make connection between NodeMCU and Google Firebase, it also done the coding for other component in C language.

C. Developing Mobile Application:

In this project we are using the MIT App Inventor for developing the mobile application. MIT App Inventor is a web application integrated development environment. It is originally provided by Google, and now maintained by the Massachusetts Institute of Technology (MIT). We can develop Android Mobile Application. It is open source for the developing the mobile application.

We developed the application for checking the status of the railway gate. We are using the same Google Firebase data to show the status in mobile application. Whenever the firebase data is changed by the NodeMCU that changed reflect in Mobile Application.

D.1 Working of Automatic Railway Gate:

The following Fig. 3 is showing how the woking of the Automatic Railway Gate Control.

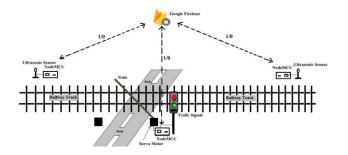


Fig -3: Working of Automatic Railway Gate

Whenever the train arrives and sense by the sensor it will send 1 to the NodeMCU and NodeMCU will send the same data to the Google Firebase. As the data is changed of Sensor-1 and got by the NodeMCU which is placed at level crossing it will ringing the Buzzer for few second, Green-LED will OFF and Red-LED will ON and Gate will Close. Gate will remain closed untill the train does not departure from the Sensor-2. As the train departure from the Sensor-2 it send 1 data to the Google Firebase and again as the data is change in Firebase and got by the NodeMCU it will Open the gate and Red-LED will OFF and Green-LED will ON.

D.2 Working of Mobile Application:

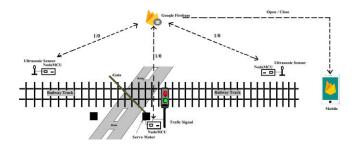


Fig -4: Working of Mobile Apllication

The above Fig. 4 shows the status of Railway Gate can be check through mobile from anywhere in the world. It required the internet to get the data in mobile application.

Mobile application get the data from the same Google Firebase and shows the Railway Gate is Open or Close. As the data changes in the Firebase same reflect in Mobile Application.



4. Output



Fig -5: Train is Arrived from Sensor-1 and Gate is Close

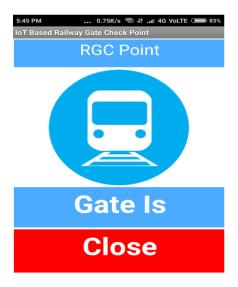


Fig -6: Mobile Application Shows Gate is Close



Fig -7: Train is Departure from Sensor-2 and Gate is Open



Fig:8- Mobile Application Shows Gate is Open

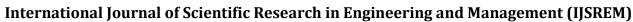
5. CONCLUSION AND FUTURE SCOPE

Thus, the project developed the Automatic Railway Gate Control using IoT, which control the Railway Gate, Signals, Buzzer and also send same data on the Mobile Application. This project is fully automated thus this project is very useful in remote places and villages where the railway gatekeeper is not present. The Mobile Application is also shows the accurate status of Railway Gate.

Future scope of this project any kind of railway gate can control and increases the efficiency of controlling the railway gate which is helpful for avoiding the level crossing accident, also Mobile Application saves the time of level crossing vehical as they know the status of Railway Gate.

REFERENCES

- Subrata Biswas, Rafiul Hoque Bhuiyan, Samiul Hoque, Robiul Hasan, STanzila Nusrat Khan (2013) "Pressure Sensed Fast Response Anti-Collision System for Automated Railway Gate Control". American Journal of Engineering Research (AJER).
- Rohini Jadhav, Harshal Patil, Prof. M. S. Wagh (2017) "Automatic Railway Gate Control System Using RFID with High Alerting System". Concept Journal of Applied Research(CJAR).
- 3. ChandrappaS, Dharmanna Lamani, Shubhada Vital Poojary, Meghana N U (2017) "Automatic Control of Railway Gates and Destination Notification System using Internet of Things (IoT)". Morden Education And Computer Science (MECS).
- Afsana Ahmed, Kazi Rifah Noor, Ahmed Imteaj, Tanveer Rahman (2018) "Unmanned Multiple Railway Gates Controlling and Bidirectional Train Tracking with Alarming System using Principles of IoT". Innovations in Science, Engineering and Technology (ICISET).
- Masharul Bin Mahfuz, Zohair Mehtab Ali, Md. Shakhawat Hossain, Avijit Das (2017) "Development of a Smart Railway System for Bangladesh". IEEE Region 10 Conference (TENCON), Malaysia.
- Sayli R. More, Ruchira J. Raut, Rasika K. Tandle, Snehal D. Yendhe (2015) "Intelligent Railway Crossing Gate Control with





- High Speed Anti-Collision Alerting System". National Conference on Role of Engineers in National Building(NCRENB).
- Bharath Sripathy, Ronak Patel , Shaikh Ashhar Ahmed , Dr.M. Santoshrani (2018). "Railway Tracking and Automatic Gate Control System". International Journal of Pure and Applied Mathematics.
- 8. Krishnamurthi, K., Bobby, M., Vidya, V., & Baby, E. (2015). "Sensor based automatic control of railway gates". International Journal of Advanced Research in Computer Engineering & Technology (IJARCET).
- Dhande, B. S., and U. S. Pacharaney (2017). "Railway Management System using IR sensors and Internet of Things Technology." International Journal of Scientific Research in Network Security and Communication.
- Yadav, R., & Temkar, R. (2017). "Combined IoT and cloud computing solution for railway accident avoidance". Int Res J Eng Technol.