# Comparative study of Windows, Linux and Mac Operating System based on User experience, Usability, Learnability and Desirability

### Niti Rajendra Patel<sup>1</sup>, Uday Joshi<sup>2</sup>, Nirmala Shinde<sup>3</sup>

<sup>1</sup>Niti Rajendra Patel, Student,K.J.Somaiya College of Engineering <sup>2</sup>Uday Joshi,Guide,K.J.Somaiya College of Engineering <sup>3</sup>Nirmala Shinde,Co-Guide,K.J.Somaiya College of Engineering

\*\*\*

Abstract -This report abstractly introduces the relevant technologies about usability, effectiveness, Learning, User interface satisfaction, Desirability of operating systems like Windows, Linux and MAC Operating System. The paper also summarizes the results of all the 3 operating system based on the above mentioned criteria. A survey was conducted by preparing a questionnaire using google forms. Every version of all the operating system has different features which can be either easy or sometimes challenging for the user to understand and remarked. The struggle is often elicited that because of Human-Computer Interaction faults are not only because of the design but are often due to the overview of a mental model. Hidden functions modified features of updated versions contribute significantly to the predicaments of the users in performing basic tasks. This data can then be utilized by the developers to evaluate the extent of the problems and later scrutiny in resolving them. Our study can play a major role in ensuring prompt satisfaction of the users, achieving good user experience, usability and Learnability

*Key Words*: Windows OS, Linux OS, MAC OS, User interface, usability, effectiveness, Learning, User interface

satisfaction, Desirability evaluation, Human Computer Interaction

#### 1. INTRODUCTION

During latest years the topic of operating systems has received much consideration in the computer literature. This is not unforeseen, that operating systems are the backbone of computer systems, and understanding of operating systems issues is closely tied to our comprehension of computer science in general. However, most of the available literature deals with theory or with specific implementations. Treatments providing a comparative discussion and analysis of commercial operating system designs are essentially nonexistent. And yet, there is much to be learned from such efforts. It is precisely this observation that motivated this special issue of Computer. Operating systems have evolved from simple standalone and command line programs like MSDOS to distributed multi-user systems like windows and Linux, which support graphical user interface. Every new version of the operating system tries to address the hidden loopholes and to improve the efficiency, user experience and usability. Windows has also evolved a long way from 16 bit OS to 32-bit operating system. Linux being an open source system is evolving at a wilder pace.MAC OS has been known over the years for its simplicity, aesthetic interface, advanced technologies, applications,



Volume: 04 Issue: 04 | April -2020 ISSN: 2582-3930

security and accessibility options. A comparative study of these three operating systems in context of the important features like usability, effectiveness, Learning, User interface satisfaction, Desirability implementation would help us discern the similarities and differences between them. Windows operating system, which uses a standard display modefort the desktop. Linux by default was a text based (command line) operating system but now users can choose from a variety of graphical user interfaces Two of the common interfaces being the GNOME, KDE[1][2][3][4]. The KDE has a comprehensive office suit web browser and text editor. The configurability of these interfaces is what differentiates Linux from windows allowing for highly customizable desktop environments. Apple Macintosh series of computers were introduced in 1984, it is a graphical user interface (GUI) based OS. Mac OS is considered the pioneer of GUI based operating systems.

The study in the report uncovers many issues by comparing the results of analysis based on the feedbacks and reviews based on their personal experience. The user feedbacks and analyzed to provide thorough result required for thorough results required for our study. Each issue related to mentioned criteria would need to be identified and prioritized to suggest ways to improve the interface.

#### 2. LITERATURE SURVEY

The literature survey specifies the work done by other others, this survey is refers various literatures to understand the types of operating systems and its different uses of the global era.

Author 1 has compared windows, Android and iOS operating system based on user interface, Learnability and operations and test cases based on Interface

aesthetics, coordination testing and user interface based on questionnaire survey as shown in Fig(1)below.

No.		1	2	3	4	
Test Item		Friendline ss of UI	Easy to learn	Easy to operate	Abundant on-line assistance	
Description		How about simplicity	extra ability	difficult for	Accuracy and all sidedness of on- line assistance for web program	
Test Outcome	Windows	succinct	There is navigation and users have related industry background; easy to learn		There is "system service" button at first-level navigation to offer Q&A service.;	
	Android			Easy to operate		
	ios				effective in some extent	

Fig(1) Comparison of Windows, Android and iOS

Author 2 compares the different versions of windows operating system based on user interface, learnability, operations, assistant and Navigation and user satisfaction as shown in Fig(2) given below.[3]

	Windows 7 users		Windows 8 users	
	N	%	N	%
Strongly Agree	0	0%	3	60%
Agree	0	0%	2	40%
Neutral	3	60%	0	0%
Disagree	2	40%	0	0%
Strongly Disagree	0	0%	0	0%
Strongly Agree	3	60%	0	0%
Agree	1	20%	1	20%
Neutral	1	20%	4	80%
Disagree	0	0%	0	0%
Strongly Disagree	0	0%	0	0%
Strongly Agree	0	0%	0	0%
Agree	2	40%	3	60%
Neutral	1	20%	2	40%
Disagree	1	20%	0	0%
	Agree Neutral Disagree Strongly Disagree Strongly Agree Agree Neutral Disagree Strongly Disagree Strongly Disagree Strongly Agree Agree Neutral Neutral	N   Strongly Agree   0   Agree   0   Neutral   3   Disagree   2   Strongly Disagree   3   Agree   1   Neutral   1   Disagree   0   Strongly Disagree   0   Strongly Disagree   0   Strongly Disagree   0   Strongly Agree   0   Agree   2   Neutral   1	N   %	N   %   N

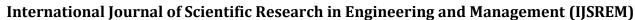
Fig(2) Quessinaire Analysis on different versions of windows Operating system.

#### 2.1 METHODOLOGY

The Methodology discussed in this paper contains a questionnaire prepared using google form which includes questions that covers 2 objectives:-

- 1. Associating effectiveness in terms of usability, learnability and desirability.
- 2. Analysis the efficiency based on uniformity and user interface satisfaction.

The survey also completes by giving the analysis based on the above objectives received from user satisfaction

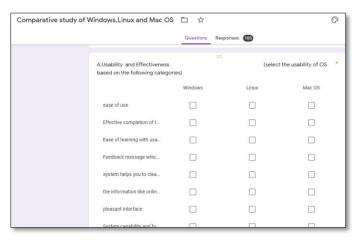




ISSN: 2582-3930

under different age group and identifying the result under each criteria.

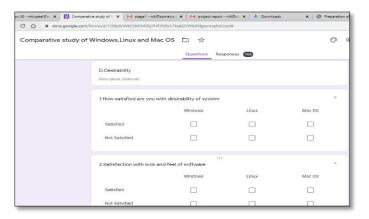
The following Fig (3,4,5) shows the Google form based on each comparative criteria.



Fig(3)Google Form for Usability and effectiveness of Windows,Linux and Mac Operating System.



Fig(4)Google Form for Learnabilityof Windows,Linux and Mac Operating System.



Fig(5)Google Form for Desirability of Windows,Linux and Mac Operating System.

#### 2.2 ANALYSIS AND RESULTS

This section includes the survey questionnaire with the analysis received from participants based on effectiveness, usability, learnability and desirability and UI satisfaction of Windows, Mac and Linux Operating Systems.

#### 2.2.1 Usability and Effectiveness:

Usability is part of "user experience" and refers to the ease of access or use of a product. Usability is a quality characteristic that assesses how easy user interfaces are to use. The word "usability" also refers to methods for improving ease-of-use during the design process.

#### **2.2.1.1**Ease of use:

The ease of use defines how easy the finished product is to use by its intended users. Following analysis shows the ease of use for all three OS as shown in Fig (6) below

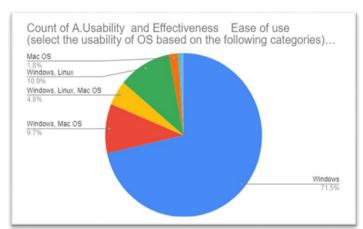


Fig 6-Analysis of 3 OS based on ease of use

## **2.2.1.2**Effective Completion Of The Work Using The System:

It specifies how effectively the user can complete any given task using any application for the OS. The analysis is shown in Fig (7) below

Volume: 04 Issue: 04 | April -2020 ISSN: 2582-3930

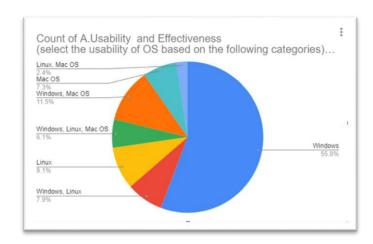


Fig 7-Analysis Effective completion of the work using the system of 3 OS

**2.2.1.3.Feedback message which clearly tells how to fix the problems:** This specifies how the system gives feedback which allows the user to fix the problem for all 3 OS as shown in fig(8) below.

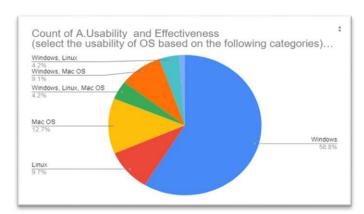


Fig:8 Analysis of Feedback message which clearly tells how to fix the problems of 3 OS.

**2.2.1.4. Pleasant interface:**A good interface makes it easy for users to tell the computer what they want to do, for the computer to request information from the users, and for the computer to present understandable information. Clear communication between the user and the computer is the working premise of good UI design. The analysis of all 3 OS is shown in Fig (9) below.

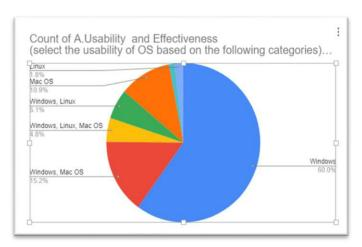


Fig 9-Analysis Pleasant interface of 3 OS

**2.2.1.5 System reliability:** The probability that a system, including all hardware, firmware, and software, will satisfactorily perform the task for which it was designed or intended, for a specified time and in a specified environment.

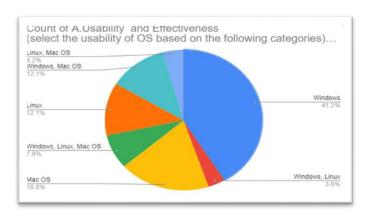


Fig 10-Analysis System reliability of 3 OS

**2.2.1.6Effectiveness of the system:**It measures of the ability of a system to achieve a set of specific mission requirements

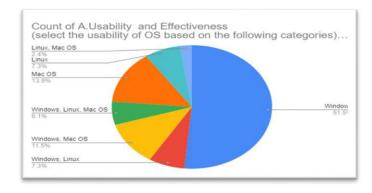
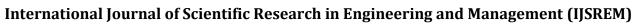


Fig 11-Analysis Effectiveness of the system of 3 OS



IJSREM e-Journal

Volume: 04 Issue: 04 | April -2020 ISSN: 2582-3930

**2.2.1.7Clear interaction with system:**It specifies how easy and clearly the system can interact with user and vice a versa by using all the 3 OS

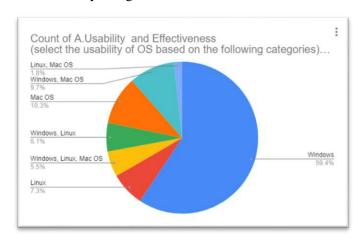


Fig 12-Analysis Clear interaction with system of 3 OS

#### 2.2.2 Learning

**2.2.2.1.Learning ability in operating system:**it is a quality of products and interfaces that allows users to quickly become familiar with them and able to make good use of all their features and capabilities.

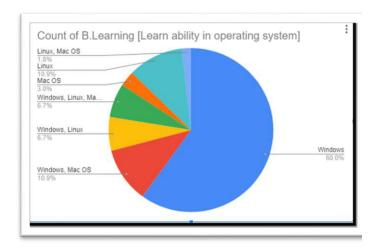


Fig 13-Analysis Learning ability of 3 OS

#### 2.2.2.2.Remembering names and using commands:

This specifies how easy you can remember the commands in any OS for performing the task

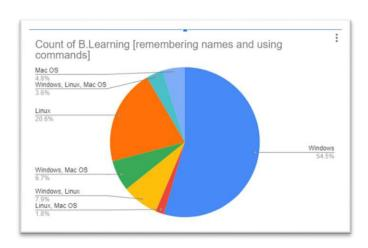


Fig 14-Analysis remembering names and using commands of 3 OS

#### 2.2.2.3 Exploring new features by trial and error:

This states how easily can you explore new features by sing trial and error method for all 3 OS

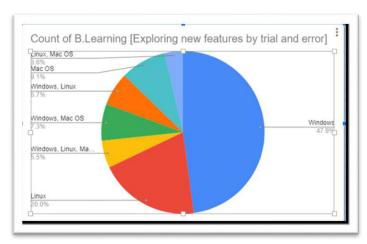
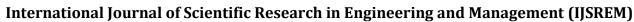


Fig 15-Analysis exploring new features by trial and error of 3 OS

#### 2.2.3 User Interface Satisfaction

**2.2.3.1. Screen-Reading character on screen:** this specifies the size of font available and reading of that character for all 3 OS



Volume: 04 Issue: 04 | April -2020 ISSN: 2582-3930

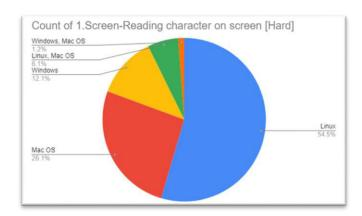


Fig 16-Analysis Screen-Reading character on screen of 3 OS

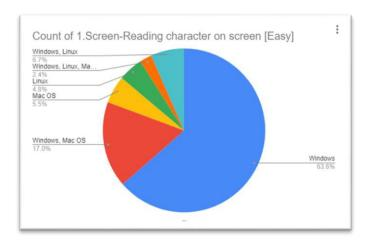


Fig 17- Analysis Screen-Reading character on screen of 3 OS

**2.2.3.2** Use of Terms Throughout the system: this specifies the use of language and terms for all OS which should give clear understanding to user

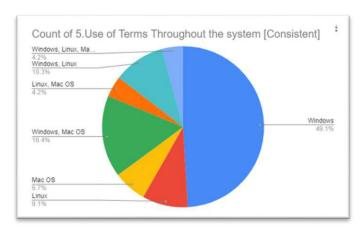


Fig 18-Analysis Use of Terms Throughout the system (Consistent) of 3 OS

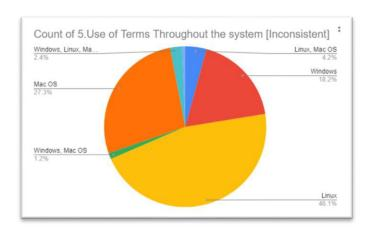


Fig 19-Analysis Use of Terms Throughout the system (inconsistent) of 3 OS

#### 2.2.4.Desirability

**2.2.4.1** How satisfied are you with desirability of system: it is defined as a product or system's potential to motivate a user to approach, obtain or interact with it.

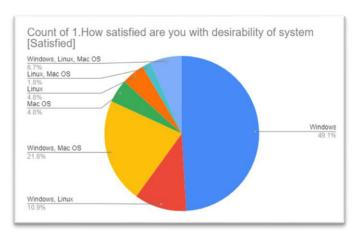
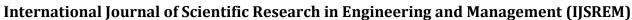


Fig 20-Analysis of satisfaction with desirability of 3 OS **2.2.4.2. Satisfaction with look and feel of software:**it provides branding, helping to identify a set of products and also it increases ease of use, since users will become familiar with how one product functions



USREM e-Journal

Volume: 04 Issue: 04 | April -2020 ISSN: 2582-3930

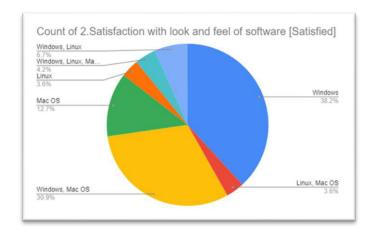


Fig 21-Analysis Satisfaction with look and feel of software of 3 OS

**2.2.4.3. Desirability with interaction**: refers to all the ways the user can communicate or otherwise interact with the computer system for all the OS

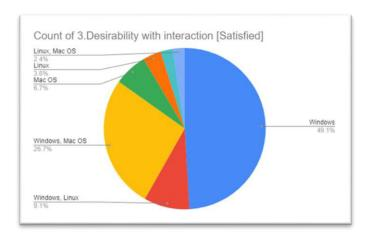


Fig 22-Analysis Desirability with interaction of 3 OS **2.2.4.4. Security of system:**Refers to the processes and methodologies involved with keeping information confidential, available, and assuring its integrity with respect to all OS

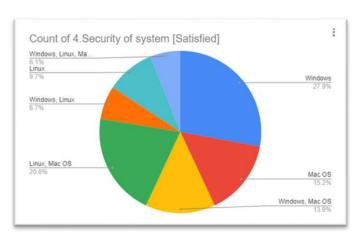


Fig 23-Analysis Security of system of 3 OS

#### 3. CONCLUSIONS

We conclude that amongst all the operating system the Windows is easy to understand, simple and has excellent user experience. It is user-friendly and explorer friendly whereas it has more security features and adds an extra twist and extra compatibility to Windows. towards other operating systems, Ubuntu is a mixture of Windows and Macintosh. It looks like Mac but shortcut keys is similar to Windows. Macintosh is one of the easiest operating system to learn for a complete beginner (although switching from windows has a slight learning curve). It is ideal for the everyday user but Linux is better than Ubuntu. Linux is very similar to other operating systems, such as Windows and OS X. Linux is already successful on many different kinds of devices, but there are also many technological areas where Linux is moving towards, even as desktop and server development continues to grow faster than any other operating system today. But from the survey the most popularly used OS is Windows OS due to the higher curve in terms of user satisfaction, usability, learning and desirability.[3][4]

#### ACKNOWLEDGEMENT

I would like to acknowledge my Guide Uday Joshi Sir and Co-Guide Nirmala Shinde Madam for their constant Guidance would also like to thank all the users you filled the survey forms and gave there feedback on same.



ISSN: 2582-3930

#### REFERENCES

[1] Usability of Software Online Documentation: A User Study, Abbas Moallem, Ph.D. PeopleSoft, Inc. 4460 Hacienda Drive Pleasanton, CA 94588-8618

[2] Comparison of different Operating System Niti gupta, Amrita ticku, Manoj kumar Faculty: Department of cse at Dronacharya Group Of Institution Knowledge Park-III, Greater Noida, Uttar Pradesh, India [3] Student: Department of cse at Dronacharya Group Of Institution Knowledge Park-III, Greater Noida, Uttar Pradesh, India Proceedings of National Conference on Recent Advances in Electronics and Communication Engineering (RACE-2014), 28-29 March 2014

[3] An Analysis of Linux Operating System, International Journal of Trend in Research and Development, Volume 3(1), ISSN: 2394-9333, Nandhini.U, 2Nivetha.B and 3Shobana.D 1,2Scholar, 3Assistant Professor, Department of Information Technology, Sri Krishna Arts and Science College, Coimbatore, India

[4] Usability and Accessibility Evaluation of Windows International Journal of Innovative Research in Computer Communication Engineering (A High Impact Factor, Monthly, Peer Reviewed Journal) Vol. 5, Issue 11, Novemver 2017 ISSN(Online): 2320-9801 ISSN (Print): 2320-9798 Mehwish Umer Mizna Khalid Aiman Saboor Jinnah University for Women, 5-C Nazimabad Karachi, Pakistan

[5] https://garyperlman.com/quest/quest.cgi?form=PUTQ-Usability

[6]https://garyperlman.com/quest/quest.cgi?form=USE-Satisfaction, usefulness

[7]https://garyperlman.com/quest/quest.cgi?form=QUIS-Userinteraction Satisfaction