

### DIFFERENT METHODS TO ANIMAL EXPERIMENTS FOR ZOOLOGICAL INVESTIGATE

Y.K Chandra Mohan Reddy<sup>1</sup>, P. Deepa<sup>2</sup>, Y. Venkatalakshmi<sup>3</sup>, Dr C. Subbarayudu<sup>4</sup>

<sup>1</sup>Lecturer in Zoology, C.S.S.R & S.R.R.M Degree & P.G College, Kamalapuram

<sup>3</sup>Final Year BSc Student C.S.S.R & S.R.R.M Degree & P.G College, Kamalapuram

<sup>4</sup>Academic Advisor, C.S.S.R & S.R.R.M. Degree & P.G. College, Kamalapuram.

#### Abstract:

The sources of the idea of options in contrast to animal testing during the 1950s, and the scope of substitution elective techniques and progress toward their consolidation into principal and applied research, instruction are examined. Relevance, Availability, Visibility, The Awareness are characterized. Significance and focal points of options in contrast to creature testing strategies are referenced. Data is given about the establishments investigating options in contrast to creature testing and assets accessible to help with looking for choices are recorded. Consideration is then centered on approval, the procedure whereby techniques test are autonomously assessed for the unwavering quality and pertinence for their expressed purposes. A small number of issues which right now go up against the approval process are familiar, and an ongoing suggestion that an undifferentiated from refutation process is required, is examined. At last, accentuation is set on the requirement for dynamic cooperation in the center ground, to propel the welfare of the two people and creatures.

**Keywords:** Relevance, Availability, Visibility, Awareness, Vitro cell culture, Organoids, Organs on Chips, Human on- a Chip, Computer Simulation, Epidemiological Studies, Noninvasive Imaging, Micro dosing.

#### **<u>1. INTRODUCTION:</u>**

In present study on animals are brutal, costly, and generally irrelevant to humans—the world's most advanced scientists have moved on to develop and use methods for studying diseases and testing products that replace animals and are actually related to human health. These alternatives to animal testing contain of advanced tests using cells and tissues, future computer-modeling techniques, and studies with human volunteers.

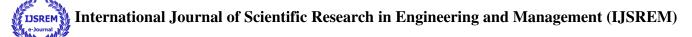
The non-animal techniques are not impeded by species contrasts that make applying creature test results to people troublesome or outlandish, and they generally take less time and cash to finish. PETA and its members finance the improvement of a significant number of these options in contrast to creature testing, vivaciously elevate their utilization to governments and organizations around the globe, and distribute inquire about on their prevalence over customary creature tests.

#### 2. REGULAR METHOD'S

Elective is the term generally utilized inside established researchers to depict the "3Rs"— techniques to supplant, decrease or refine creature use in a current test or methodology. Since this area of our site tends to item wellbeing and poisonous quality testing, the spotlight here will be on creature testing options proposed for danger testing applications that are being considered for acknowledgment by administrative organizations.

Animal testing options fall into 3 primary classes. A substitution elective is a test strategy that has been supported by a fitting authority as being prepared to do completely supplanting a current administrative test technique with a technique that doesn't utilize live creatures: in vitro (essential societies, cell lines, 3-D cell

<sup>&</sup>lt;sup>2</sup>Final Year BSc Student C.S.S.R & S.R.R.M Degree & P.G College, Kamalapuram



culture), ex-vivo (separated creature tissues and organs) or in silico (scientific models, PC reproductions) strategies. A decrease elective is a strategy that lessens the quantity of creatures utilized. What's more, a refinement elective is a strategy that lessens creature languishing.

### **2.1 RELEVANCE**

Judgment of the pertinence of a given model by the individual researcher and his/her companions is generally essential: The point isn't to play out a specific method yet to take care of a specific issue. Just every so often the accessibility of a specific technique, for example effectively settled ability will incite continuation and decide the subject to be considered. To hinder such cycles, for example to maintain a strategic distance from that a researcher with ability in vivo basically keeps on working in vivo in light of the fact that this is his/her strength, it is essential that avocations for in vivo work should these days be given to moral audit sheets all the time. This makes the researcher contend (and ideally likewise question) his/her methodology and the requirement for the creature try.

# **2.2 AVAILABILITY**

As opposed to most creature tests, most in vitro methods require generally advanced hardware. While numerous colleges offer offices to complete creature explores, a typical framework for in vitro work is uncommon.

# 2.3 VISIBILITY

The different databases created in the course of the most recent decade have made accessible data on choices (Janusch et al., 1997; Janusch-Roi et al., 2000; Grune et al., 2000). Nonetheless, minor references and the separate portrayals in the distributed articles are generally too concise to even consider allowing the selection of a strategy. Moreover, it is frequently hard to follow the arrangement of revisions of a strategy after some time when just the first

depiction is found. A database of techniques including Standard Operation Protocols (SOP, for example, ECVAM's Scientific Information Service (SIS) is useful to empower the fruitful exchange of strategies. Such databases ought to include the lab that built up the technique to guarantee fulfillment and lasting refreshing. Bottrill (2002) gives a review of accessible databases on the landing page of FRAME and Grune et al. (2001) recorded quest procedures for 3R-techniques on the web at the Linz 2001 gathering on options.

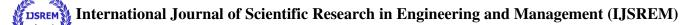
### 2.4 AWARENESS

The individual researcher must be made mindful of the chances and points of interest of in vitro procedures. In this way, the assemblage of strategies and ideas must turn into an essential piece of any training in the existence sciences. It is opportune to actualize the subject officially in instruction programs, introduce seats on elective techniques and build up courses and projects (counting web based offers). The informed brain is the best ambassador to spread other options. Following scholastic instruction, understudies assume control over duties in the scholarly community, industry and specialists, prompting an enhancement of the educated thoughts.

# 3. ALTERNATIVES TO ANIMAL RESEARCH

The individuals who safeguard the utilization of creatures in examine fight that nonhuman creatures are sufficient like people to make them logically satisfactory models of people, yet extraordinary enough to make it ethically worthy investigate to them. Notwithstanding the moral issues with making enduring other aware species, intrinsic issues with creature models-remembering contrasts from people for both size and physiology, hereditary contrasts, and varieties in natural targets-limit the capacity of information gathered from a creature model to be meant individuals.

Besides, when creatures are utilized in investigations of human maladies, the fake manner by which the sickness is actuated in the



creature is far expelled from the manner in which illnesses happen normally in individuals, restricting the estimation of such examinations. The legitimacy, value, cost and morals of logical examinations that depend upon creature models are progressively being raised doubt about—by creature advocates, yet by those in established researchers—which is the reason it is fundamental for scientists to create and use models that better reflect human science and give us the most obvious opportunity conceivable of improving human wellbeing and prosperity.

The accompanying area portrays both customary and front line choices which hold the guarantee of diminishing, refining and at last supplanting the utilization of creatures in science.

### 3.1 IN VITRO CELL CULTURE

Cell culture alludes to the development of cells expelled from a creature or plant in a fitting counterfeit condition containing basic segments, for example, supplements, development factors and gases. Cell culture can be utilized for investigations of typical cell work, in medicate screening and advancement, and for the creation of organic mixes, for example, restorative proteins. Cells in culture are simpler to molecularly control, quicker, less expensive and reproducible creature than models. more Critically, human cells can be contemplated in vitro and offer the capability of lessening creature use in a few regions of study.

A wide range of sorts of cells are accessible to use in explore, including set up cell lines and foundational microorganisms. Since immature microorganisms can separate into a wide range of kinds of cells, analysts are amped up for their utilization as research models. Initiated pluripotent stems cells (iPSCs) are turning into an entirely significant instrument in the lab, as advances in cell systems are empowering analysts to gather grown-up body cells from individuals, reconstruct them to an undeveloped undifferentiated organism like state and at last separate the phones to a phone kind of intrigue. These cells are as of now utilized in sedate improvement and sickness demonstrating. Since they can be gotten from patients with various illnesses, iPSCs are assuming significant jobs in customized prescription.

Numerous examinations depend on cells developed on plastic dishes in a level monolayer, while others endeavor to consider cells in three measurements to all the more likely copy the in vivo situation.

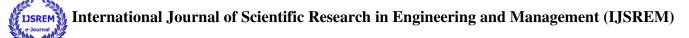
# **3.2 ORGANOIDS**

Headways in undeveloped cell science have encouraged the age of complex models called "organoids," smaller than expected in vitro organs which impersonate a portion of the structure and capacity of genuine organs. These models structure when cells self-amass and arrange into complex 3-D structures. Organoids can be utilized as sickness models, in toxicology and medication revelation considers, and in investigations of organ advancement, among different regions of research. Numerous organoids have just been produced, including the kidney, liver, heart and lung.

# **3.3 ORGANS-ON-CHIPS**

Different models created to reproduce tissue and organ-level usefulness are "organs-onchips," microfluidic cell culture gadgets with channels lined by living cells. They are intended to emulate the multicellular engineering and biochemical and mechanical microenvironment seen in vivo. These "scaled down organs" contain cells developed on adaptable stages that empower them to change shape and react to physical signals in manners unrealistic with conventional 2-D or 3-D societies. Such instruments can assist scientists bettering comprehend the hereditary, with biochemical and metabolic exercises of cells with regards to utilitarian tissues and organs.

Various microengineered organ models have just been produced and keep on being improved, including models of the liver, lung, kidney, gut, bone, bosom, eye and cerebrum. The expectation is that such microsystems, created with human cells, can supplant exorbitant and



ineffectively prescient creature tests, making the procedure of medication advancement and toxicology testing increasingly precise and human-important. These models could be intended to impersonate explicit sickness states and to contemplate tissue improvement and organ physiology, conceivably lessening the requirement for creature testing in these and different territories of research.

#### **3.4 HUMAN-ON-A-CHIP**

The Food and Drug Administration (FDA) as of late teamed up with the Defense Advanced Research Projects Agency (DARPA) and the National Institutes of Health (NIH) to take a shot at a task called Human-on-a-Chip. Expanding on the methodology depicted above for singular organs-on-a-chip, the objective of the human-ona-chip is to create a smaller than usual 3-D model which incorporates 10 distinctive human scaled down organs connected together to frame a physiological framework. Since these individual organs would be connected together and would work in general framework, the human-on-a-chip would be bound to mirror the exercises and natural procedures of the human body. While this new device can upset toxicology testing, it can likewise be changed in manners that would encourage the contemplating of various infection states. The expectation is that this instrument, in unpredictability and view of its humansignificance, will be capable supplant or lessen the quantity creatures associated of with experimentation.

First endeavors to associate various organs together on a similar chip have just been made. While challenges lie ahead, the present models have given a solid evidence of idea that practical associations between various organs can be broke down in these gadgets.

### **3.5 COMPUTER SIMULATION**

Advances in reenactment innovation are encouraging the improvement of mind boggling and modern models of organic frameworks. Notwithstanding displaying events in science that we as of now comprehend and have gathered information for, test systems advance our comprehension by permitting us to test new thoughts and attempt diverse trial conditions. Reenactment can fill in as an option in contrast to conventional exploratory science and has the additional advantage that analyzes that may be unrealistic or too costly to even think about performing customarily should be possible utilizing recreation innovation.


### **3.6 EPIDEMIOLOGICAL STUDIES**

The study of disease transmission is a field of research concentrated on the investigation of the rate, appropriation and control of infection in a populace, empowering researchers to best see how, when and where maladies happen. Disease transmission specialists assume a significant job in improving propelling science and human wellbeing and prosperity on the grounds that their examinations concerning the reasons for sickness and other human medical problems can forestall the spreading of illness and stop the general medical problems from happening once more. One of the significant employments of a disease transmission expert is to attempt to decide hazard factors (for example ecological and way of life factors) related with illness just as variables that may help secure against ailment.

Epidemiological investigations have exhibited the connection among smoking and malignant growth and have revealed the relationship between substance presentation and ailment in the word related division. Albeit epidemiological examinations don't demonstrate that particular hazard factors really cause the illness under scrutiny, they do show the relationship of explicit hazard factors with occurrence of sickness.

### **3.7 NONINVASIVE IMAGING**

Utilization of restorative advances that give pictures of the body, including attractive reverberation imaging (MRI), figured tomography (CT) and ultrasound, have enormously expanded our comprehension of how the body functions and



assume a significant job in analytic medication. Utilization of these strategies can fill in as a substitution elective, as important information can be gotten straightforwardly from persistent populaces.

In spite of the fact that NAVS accepts that the general objective of the 3Rs is substitution of creature use, imaging strategies can likewise assume a significant job in the decrease and refinement of creature use in experimentation. For instance, if taking a gander at ailment movement in a creature model, scientists may forfeit creatures consistently to gather information. Be that as it may, if imaging is utilized rather, they can perform sequential examinations on a similar creature and screen creatures through the span of their lifetimes, fundamentally lessening the quantity of creatures utilized. Imaging can likewise fill in as refinement elective, empowering less intrusive strategies to be performed.

# 3.8 MICRODOSING

"Stage zero" clinical preliminaries, otherwise called microdosing, are a methodology that can lessen the quantity of medications experiencing security and toxicology testing in creatures, which would diminish the quantity of creatures utilized in testing.

In stage zero preliminaries, an extremely modest number of human volunteers, a couple of individuals, would get a low measure of another medication, a portion so low that it won't deliver a pharmacologic impact or unfriendly response. From these investigations, the destiny of the compound in the human body, remembering data for how the body assimilates, disperses and uses the medication, can be resolved. Since the microdose of the new compound is so low, the hazard to the human volunteer is exceptionally little. This sort of testing worldview holds incredible potential for generously decreasing the quantity of creatures utilized in wellbeing, pharmacologic and danger investigations of new mixes, provided that another compound doesn't have an ideal impact in people, at that point the compound would not need to experience extra security contemplates in creatures.

# 4. CONCLUSION

Examination into elective test techniques has so far brought about the joining of a scope of new cell and tissue culture frameworks into the collection of option methods8. In spite of the fact that the endeavors in looking into options in contrast to creature testing techniques throughout the years have delivered various victories, an incredible arrangement despite everything should be done before it will be conceivable to wipe out creature testing totally. This will require predictable utilization of the most progressive research techniques in the territories of atomic science and PC technologies8. Other than sparing endless creature lives, options in contrast to creature tests are productive and dependable. In contrast to unrefined, ancient creature tests, noncreature strategies for the most part set aside less effort to finish, cost just a small amount of what the creature tries that they supplant cost, and are not tormented with species contrasts that make troublesome extrapolation or impossible4. Significant methodologies incorporate the improvement of in-vitro (in the glass) strategies dependent on organic materials (for instance, skin or other human body cells) that will be reasonable for dependably checking the wellbeing and similarity of item fixings; the advancement of insilico (in the PC) techniques to decide the similarity of substances based on their concoction structure.10 Human Genome undertaking's first blue print was discharged on 25th June 2000 and the third guide was discharged in 2001 in this manner, illuminating the shrouded natural targets. They should be raised for their contribution in different cell capacities and their usage in different modified physiological conditions. The DNA G-qadruplexes are one of the objectives being effectively investigated for hostile to malignant growth treatment by hindering them through little molecules17. These days tremendous research in the region of quality conveyance has been directed around the world,



specifically for malignant growth gene18. It has been accounted for that human genome uncovered the accessibility of 750 new GPCRs, 100 ligand gated particle channels, 60 atomic receptors, 50 cytokines and 20 reuptake/transport proteins. They are all yet to be assessed for their capacity.

#### **5. REFERENCES**

1. SK Gupta. Drug screening methods. New Delhi: Jaypee brothers medical publishers (p) ltd; 1993.

2. Bikash Medhi, Ajay Prakash. Practical manual of Experimental and clinical pharmacology. New Delhi: Jaypee brothers medical publishers (p) ltd; 1996.

3. Michael Balls FRAME, Alternatives to Animal Experiments: Serving in the Middle Ground. J Stage 2005 Volume 11 Issue 1 Pages 4-14.

4.Franz P. Gruber and Thomas Hartung, Alternatives to Animal Experimentation in Basic Research. FFVFF, CH-Zurich; 2 ECVAM, EU JRC, I-Ispra and University of D-Konstanz. 5.RANGANATHA N AND I. J. KUPPAST. A REVIEW ON ALTERNATIVES TO ANIMAL **METHODS** TESTING IN DRUG DEVELOPMENT. Department of Pharmacology, National College of Pharmacy, Balraj-Urs Road, Shimoga-577201, Karnataka, India. Received: 3 Sep 2012, Revised and Accepted: 16 Oct 2012.