

# Hereditary Structure of the Wild Populations of the Indian Rhinoceros

Sunil Kumar Research Scholar, Department of Zoology OPJS University, Rajasthan

Dr. Satyavir Singh Associate Professor, Department of Zoology OPJS University, Rajasthan

# <u>Abstract</u>

The Indian rhinoceros, is one of just five surviving rhinoceros species. In the wild it happens solely in India (mainly in Assam) & in Nepal. These two populaces have been totally isolated for in any event a couple of hundreds of What's more, the two populaces vears. encountered a bottleneck during the twentieth century. These perceptions recommend the inquiries how hereditarily particular and how various the two populaces are.

In the present examination I audit two atomic hereditary investigations on these angles, as three investigations, principally dependent on the overall R. unicornis zoo populace, evaluating the results of inbreeding and outbreeding on adolescent mortality. Also, I present the aftereffects of an examination of the impacts inbreeding and outbreeding dependent on the most recent studbook information. Right now rather than prior investigations I never again found a negative impact of outbreeding on posterity mortality, yet at the same time a higher mortality in prim parous posterity and still no negative impact of inbreeding on adolescent mortality.

**Key Words:** Hybridization, Captive breeding,

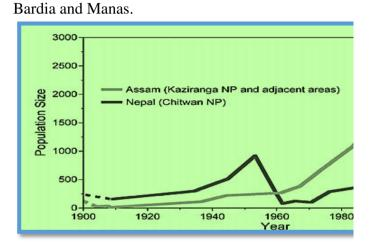
Inbreeding Depression, Population Managements etc.

#### 1. Introduction to Indian Rhinoceros

The Rhinoceros Indian rhinoceros. unicornis, is one of just five surviving rhinoceros species. Two rhinoceros species live on the African landmass, to be specific the squarelipped or white rhinoceros (Ceratotherium simum) and the snare lipped or dark rhinoceros (Diceros bicornis), and three species live in Asia, Sumatran rhinoceros (Dicerorhinus sumatrensis), the Javan or lesser one-horned rhinoceros (R. sondaicus), and the Indian or more prominent one-horned rhinoceros (R. unicornis).

In Asia, preservation endeavors were not similarly effective all over. The Natural surroundings misfortune and poaching brought about a solid decrease of the Sumatran and the Javan rhinoceros in the course of the most recent decades, prompting the desolate circumstance in 2013 with likely less than 100 Sumatran rhinoceros (International Rhino Foundation 2015b) and just around 60 Javan rhinoceros alive (Haryono et al. 2017).

The main Asian rhinoceros species that isn't fundamentally imperiled is the Indian rhinoceros. On account of the insurance endeavors of India and Nepal, its all-out populace in 2015 remained with a decent standpoint for a further increment throughout the following years, likewise on account of to the restored Indian rhinoceros populaces in the ensured territories of Suklaphanta, Dudhwa,



**Figure 1.** Showing Reported Population Development of the IndianRhinoceros

# 2.Developmentally Significant Unit (ESU)

In light of the historical backdrop of the two populaces, it is in this manner sensible to ask, regardless of whether they ought to be treated as discrete 'Developmentally Significant Units' (ESU, for example populaces of life forms that are viewed as unmistakable for reasons for protection), and that they ought to consequently not be interbred, neither in the wild (for example in reintroduction programs), nor in bondage, for example in zoological nurseries. The Criteria for

ESU frequently incorporate the accompanying.

- Current geographic division
- ♣ Genetic separation at unbiased markers

ISSN: 2582-3930

 Privately adjusted phenotypic characteristics brought about by contrasts in choice

In light of the primary criteria, the two populaces are discrete ESUs on the grounds that they are plainly geologically isolated from one another. While lamentably no information is accessible on privately adjusted phenotypic characteristics (third criteria), the hereditary separation has been investigated a few years prior and is outlined in the accompanying segment.

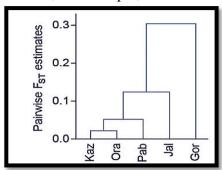
## 3. Genetic Separation between Populaces

To break down the hereditary separation between and the hereditary fluctuation inside the two enormous residual populaces of the Indian rhinoceros in Assam and Nepal, DNA tests from 47 people were gathered and afterward broke down with mitochondrial and microsatellite markers (Zschokke et al., 2011). In these examples, 10 distinctive mitochondrial D-circle haplotypes were distinguished, of which 4 were explicit to the Assam populace (10 successions analyzed) and 6 explicit to the Nepal populace (19 groupings), with no cover between the two populaces.

As a result, the investigation of 8 microsatellite loci uncovered a hereditary separation (FST = 0.20; p < 0.001) between the

ISSN: 2582-3930

Assam and Nepal populaces that was adequately clear to relegate every person to its root with high certainty and would along these lines additionally permit to decide the starting point of seized material, for example, rhinoceros horns.



**Figure 2.** ShowingUPGMA Tree of Genetic Distances (FST, Based On Microsatellite Data)

In a subsequent report, Das et al. (2015) utilized nine microsatellite markers to investigate 238 noninvasively examined singular rhinoceros to survey the hereditary decent variety and populace hereditary structure of the Indian rhinoceros populaces in India, in particular in five secured zones in Assam (Kaziranga NP, Orang NP and Pabitora WLS) and West Bengal (Jaldapara NP and Gorumara NP).

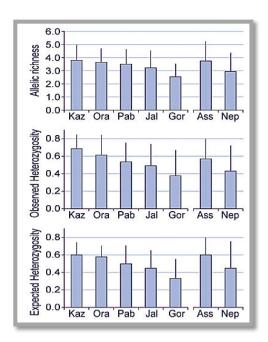
They found a huge degree of hereditary separation among the secured territories of Assam and West Bengal. Specifically, they found a solid separation between the Gorumara National Park and the other secured territories (FST>0.25; p<0.001; Fig. 2). Strangely, the FST esteems between the Gorumara populace and the other inspected populaces were all bigger than the FST estimation of 0.20 between the Assam

populace and the Nepal populace found by Zschokke et al. (2011).

# 4. Genetic Fluctuation inside Populaces

The inside populace hereditary fluctuation varied among the investigated populaces (Fig. 3). The Kaziranga populace demonstrated the most elevated allelic wealth just as the most elevated watched and anticipated heterozygosities. Then again, the Nepal populace had a fairly low hereditary decent variety. The least decent variety was seen in the Gorumara populace.

The high hereditary decent variety saw in the Kaziranga populace isn't predictable with the detailed extreme bottleneck from the get-go in the twentieth century. This proposes the bottleneck was not as serious as recently suspected or that people from different zones in Assam, or even from West Bengal, have moved into the Kaziranga territory since the bottleneck (Bist 1994). Then again, the moderately low decent variety saw in the Nepal populace doesn't coordinate the announced high heterozygosity dependent on protein electrophoresis (Dinerstein and McCracken 1990).



**Figure 3.** Showingthe Comparison of allelic richness (Ar), observed heterozygosity (HO) and e expected heterozygosity (HE) mid Indian rhinoceros population's five protected areas in India

# 5. Results of Outbreeding and Inbreeding Based on Studbook Analyses

The Indian rhinoceros have been kept routinely in bondage since the nineteenth century and the primary effectively hostage reared Indian rhinoceros was brought into the world 1956 at Basel Zoo (Lang 1956). Basel Zoo additionally started the worldwide studbook for the Indian rhinoceros (Lang et al. 1977). Studbooks progressively record the family and the segment history of every person in a populace of an animal varieties.

The Studbook investigations are factual examinations to discover designs in the information and are made dependent on the

supposition, that wild gotten creatures are inconsequential to one another. Measurable examinations require an enormous example size to be solid, and because of their inclination need to disregard singular chronicles, while breaking down adolescent mortality, the specific reason for death of the people is overlooked.

ISSN: 2582-3930

All things considered, when the example size is sufficiently huge, the outcomes of, e.g., inbreeding on adolescent mortality can be obviously shown in numerous species (Boakes et al. 2017). In the accompanying, I survey the three distributed studbook investigations concerning factors influencing adolescent mortality in the Indian rhinoceros distributed somewhere in the range of 2005 and 2017 in all examinations abridged here, adolescent demise was characterized as biting the dust before arriving at the age of a half year.

The main studbook investigation of the Indian rhinoceros was performed by Baur and Studer (2005). This examination depended on the studbook which recorded 101 zoo births that could be assessed. The creators utilized separate x2 investigations to decide if any of the four broke down components, inbreeding mother, starting point mother, affected the adolescent mortality of the posterity. For the reason that of the low example size, just equality was seen as noteworthy, showing a higher mortality (38.5%) of the prim parous (first-conceived) posterity contrasted with posterity of multiparous females (10.4%).

Factor	p		ratio and percentage of non-				
			surviving offspring				
Inbreeding	0.133	inbred:	2/24	=	non-inbred:	17/77	=
Parity	0.001	primiparous:	10/26		multiparous:	7/67	=
Inbreeding	0.673	inbred:	3/13		non-inbred:	16/88	=
Origin	0.160	wild-born:	5/41	=	zoo-born:	14/60	=
mother			12.2%				23.3%

**Table 1.**Showing Factors whose influence on juvenile mortality was analyzed in the study

The Overall juvenile mortality was 18.3%. Significant factors are emphasized in boldRelapse to dissect factors influencing adolescent mortality. Aside from affirming that primiparous posterity experience the ill effects of an expanded mortality, the examination recommended that outbred people have a higher mortality than non-outbred ones, that innate people have a lowermortality than non-ingrained ones, and that posterity mortality increments with the age of the mother and diminishes with the age of the dad (Table 2).

In place of their examination, utilized a summed up straight model to break down which variables influence adolescent mortality. Their investigation again affirmed that primiparous posterity have an expanded mortality, and it additionally affirmed that posterity mortality increments with age of the mother (Table 3). Rather than the past examination, they could neither affirm that innate posterity have a diminished mortality nor that outbred posterity

have an expanded mortality. Be that as it may, the understanding of their outcome because of outbreeding was shockingly not so much right.

ISSN: 2582-3930

A non-noteworthy p-esteem for any factor doesn't imply that this factor assumes no job have deciphered it, it rather implies that its job couldn't be demonstrated. Especially, if a pesteem is under 0.1, as it was the situation for the factor 'outbreeding' (p = 0.065) in their investigation, it is standard to decipher it as a sign that the factor being referred to could assume a job. In any case, in spite of that weaknessaccurately recognized an issue in the dataset utilized in the examination by Zschokke and Baur (2012), to be specific that the elements equality and outbreeding were not autonomous in their dataset, since half of the outbred posterity were likewise primiparous, an a lot bigger extent than in the non-outbred posterity.

Factor	p	ratio and percentage of non-surviving offspring				
Inbreeding	0.018	inbred: 6/44 = 13.6%	non-inbred:	28/125	= 22.4%	
Outbreeding	0.003	outbred: 5/12 = 41.7%	non-outbred:	29/157	= 18.5%	
Parity	0.015	primiparous: 14/44 = 31.8%	multiparous:	19/118	= 16.1%	
Age father	0.001	mortality decreasing with age of father				
Age mother	0.002	mortality increasing with age of mother				
Origin mother		wild-bom: 10/58 = 17.2%	zoo-bom:	24/111	= 21.6%	
Zoo	0.024					
Sex	0.643	male: 17/98 = 17.3%	female:	16/70	= 22.9%	

**Table 2.**Showing Factors whose influence on juvenile mortality

It was analysed in the study by Zschokke and Baur (2012). Overall juvenile mortality was 20.0%. Factors found to be significant are emphasized in bold.

Factor	p	ratio and percentage of non-surviving offspring				
Inbreeding	0.518					
Outbreeding	0.065	outbred: 11/32 = 34.4%	non- <u>outbred</u>	37/171	=21.6%	
Parity	0.004	primiparous: 21/62 = 33.8%	multiparous:	27/141	= 19.1%	
Age father	0.128					
Age mother		mortality increasing with age of mother				
Origin mother	0.129					
Sex	0.095					
Captivity	0.219	zoo bom: 42/181 = 23.2%	wild bom:	6/22	= 27.3%	

**Table 3.**Showing Factors whose influence on juvenile mortality

It was analyzed in the study by Pluhacek et al. (2017). Significant factors are emphasized in bold, those signifying trends (p<0.1) are emphasized in italics.

#### 6. Conversation of New Results

It is small astounding that primiparous posterity have an expanded mortality, as this is very normal in numerous mammalian species Most likely of more prominent intrigue is the perception that outbreeding does without a doubt not appear to be hazardous concerning adolescent mortality. In any case, it stays obscure whether outbred people may experience the ill effects of some maladaptations to various

nearby conditions in nature.

In the zoo populace, the quantity of outbred zoo-births expanded pointedly after 2000 somewhere in the range of 2002 and 2014, 88 (56.4%) of the 156 zoo-brought into the world Indian rhinoceros were outbred. It is in this manner very lucky that outbreeding does in fact not have all the earmarks of being dangerous; in any case the zoo populace would now confront an issue with its huge extent of outbred people.

ISSN: 2582-3930

It is likewise fascinating to take note of that there is no inbreeding wretchedness concerning adolescent endurance in the Indian rhinoceros; truth be told, the consequences of the present investigation even propose that ingrained posterity could have a lower mortality than non-innate posterity.

The explanations behind this very strange connection are hazy had recommended that the serious bottleneck revealed for the Kaziranga populace, from which the greater part of the hostage people slide, had lead to a cleansing of the deadly alleles, which cause the inbreeding misery. Nonetheless, on account of the atomic hereditary qualities contemplates (see above) we presently realize that the bottleneck was not as serious as recently suspected. So after all it isn't clear, why inbreeding doesn't expand adolescent mortality in the Indian rhinoceros, as it does in numerous different species (Krummenacher 2016; Boakes et al., 2017).

Another captivating angle (however not so much associated with populace hereditary qualities) is the perception that posterity mortality was found to diminish with age of the dad. In transformative terms, this can be clarified by the perception that in the wild normally just more established guys breed, and that there was therefore no determination pressure for youthful guys to create suitable posterity. Be that as it may, it is muddled through which physiological instrument the low age of the dad could bring down posterity reasonability.

Factor	p	Ratio and percentage of non-surviving offspring				
Inbreeding	0.099	inbred:	17/94 = 18.1%	non-inbred:	53/232	22.8%
Outbreeding	0.493	outbred:	24/100 = 24.0%	non-outbred:	46/226	= 20.4%
Parity	0.001	primiparous:	30/87 = 34.5%	multiparous:	37/229	= 16.2%
Age father	0.048	mortality decreasing with age of father				
Age mother	0.019	mortality increasing with age of mother				
Z00	0.002					
Sex	0.194	male:	39/179 = 21.8%	female:	31/146	21.2%

Table 4. Showing Results of the studbook analysis based on the studbook data 2015.

The Overall juvenile mortality was 21.5%. The factor 'origin of mother' was eliminated during stepwise reduction. Significant factors are emphasized in bold, those denoting trends (p<0.1) are emphasized in italics.

### 7. Conclusions

In view of the most recent examinations introduced right now, doesn't build adolescent mortality, and in this way inbreeding shirking in the zoo populace of the Indian rhinoceros isn't as significant for what it's worth in different species. In any case, the conservation of the hereditary decent variety is by the by significant, since it shapes the reason for future adjustments. This is best accomplished by mating people with a low mean family relationship, yet doesn't really require interbreeding of the two populaces. When glancing back at the distinctive studbook examinations, it is intriguing to perceive how everyone had its shortcoming.

ISSN: 2582-3930

The significant shortcoming of the main examination was the low example size. All things considered, this investigation prompted the knowledge that inbreeding levels were getting hazardously high and that the protection of the hereditary decent variety in the zoo populace of the Indian rhinoceros requires a globally organized rearing project.

The subsequent investigation (Zschokke and Baur, 2012) had a general sensible example size, however the dataset had the issue that equality and outbreeding were not so much autonomous, which caused the looking back wrong end that outbreeding was dangerous. The third examination (Pluhacek et al., 2017), had the shortcoming that the end "outbreeding didn't assume any job in newborn child mortality" was drawn from results which didn't bolster this end. In any case, with the present examination it could be demonstrated that this end was not all

that wrong all things considered.

# **References:**

- 1. Ballou, J D and Lacy, R C. *Identifying* genetically important individuals for management of genetic variation in pedigreed populations, Columbia University Press, New York NY, 2015, pp.78-110.
- Baur, B and Studer, P. *Inbreeding in captive Indian rhinoceros*. International Zoo Yearbook, 44 (2010): 105-111.
- 3. Bist, S S. Population history of Great Indian Rhinoceros in North Bengal and major factors influencing the same. Zoos' Print, 9 (1994): 42-51.
- Blanford, W T. The Fauna of British India, including Ceylon and Burma. Mammalia. Taylor and Francis, London, 1891.
- Boakes, E H; Wang J and Amos W. An investigation of inbreeding depression and purging in captive pedigreed populations. Heredity, 98 (2007): 172-182.
- 6. Das, P K; Borthakur, U; Sarma, H K and Talukdar, B K. Population genetic assessment of extant populations of greater one-horned rhinoceros (Rhinoceros unicornis) in India. European Journal of Wildlife Research, 61 (2015): 841-851.
- 7. Debyser, I W J. Prosimian juvenile mortality in zoos and primate centers.

International Journal of Primatology, 16 (2005): 889-907.

ISSN: 2582-3930

- 8. Dinerstein, E and McCracken, G F. Endangered greater one-horned rhinoceros carry high levels of genetic variation. Conservation Biology, 4 (1990): 417-422.
- 9. Foose, T J and Wiese, R J. *Population management of rhinoceros in captivity*. International Zoo Yearbook, 40 (2006): 174-196.
- 10. Haryono, M; Rahmat, U M; Daryan, M; Raharja, A S; Muhtarom, A; Firdaus, A Y; Rohaeti, A; Subchiyatin, I; Nugraheni, A; Khairani, K O and Kartina. *Monitoring of the Javan rhino population in Ujung Kulon National Park*, Java. Pachyderm, 56 (2015): 82¬86.
- 11. Hlavacek, G; Zschokke, S and Guldenschuh, G.International *studbook* for the Greater One-Horned or Indian Rhinoceros Rhinoceros unicornis Linne, 1758. Zoo Basel, Basel, 2013.
- 12. Ibanez, B; Moreno, E and Barbosa, A. *Parity, not inbreeding, affects juvenile mortality in two captive endangered gazelles*. Animal Conservation, 16 (2013): 108-117.
- 13. International *Rhino Foundation*. *Indian Rhino Vision* 2020. http://rhinos.org/where-we-work/indian-rhino-vision- 2020, 2015a, accessed on 27-Dec-2015.

Page 8

ISSN: 2582-3930



Volume: 04 Issue: 04 | April -2020

- 14. Lang, E M. *Breeding of the Indian rhinoceros at Basel zoo*. Zoo Life, 11 (2006): 106-107.
- 15. Moritz, C. Strategies to protect biological diversity and the evolutionary processes that sustain it. Systematic Biology, 51 (2002): 238-254.
- 16. Pluhacek J, Sinha, S P; Bartos, L and Sipek, P. *Parity as a major factor affecting infant mortality of highly endangered Indian rhinoceros:* Evidence from zoos and Dudhwa National Park, India. Biological Conservation, 140(2017): 447-460.