PUPAL INDEX (PI) AS A RELIABLE TOOL FOR ASSESSING ADULT POPULATION AND EARLY ADVANCE DIAGNOSIS IN DENGUE

.KALEB RAJA KUMAR¹,KRISHNAMOORTHY².PHILIP SAMUEL³

¹MADURAI KAMARAJ UNIVERSITY ,ICMR-NIE,CHENNAI ,INDIA ² ICMR-VCRC3</sup> ³SCIENTIST-C,ICMR-VCRC, MADURAI, INDIA

ABSTRACT

Objective of this study is to evaluate the Pupal productivity (a close proximity of adult population) in different geographical regions in Chennai to identify key containers to correlate transmission of dengue and dengue virus isolation from adults emerging from pupae for understanding the transovarial transmission (TOT) in nature. This Pupal Index (PI) tool was accurate, dependable and comparable, if viruses found in asymptomatic population. are Epidemiologically, pupae per person have been proposed as a measure of entomological risk for DENV transmission. In this study Pupal production in different geographical regions in Chennai was done to identify key containers to correlate the transmission of dengue. Discarded tires discarded containers storage drums had an especially high positivity rate for larvae and pupa of Aedes mosquitoes.

Key words: Dengue vector, pupal index,transmission, control.

Introduction

The *Aedes aegypti*imosquito is responsible for the transmission of many arthropod-borne viruses (arboviruses), including dengue virus, yellow fever virus, Zika virus, and chikungunya virus [1]. Pupal Index (PI) of Aedes*aegypti* in the containers will be proxy to the number of adults.(2)

Ae.*aegypti* (Linnaeus) is currently distributed in urban areas and usually breeds in indoor and outdoor settings in a wide variety of natural and artificial water-holding containers such as plastic tanks, leaves, water storage jars, cement tanks, flower vases, curing tanks, glasses, rubber tires, and plastic bottles. Breeding habitats in urban areas arise mostly from neglected areas of construction sites and stagnant water that can create favorable conditions for mosquitoes to breed [2, 3]

The likelihood of Aedesmosquito mediated outbreaks can be predicted by the use of risk

indices such as the house index (HI), container index (CI), and Breteau index (BI) [2].

These indices are based on the simple determination of the presence or absence of Aedes mosquito larvae either in individual containers or somewhere in each house. These indices indicate the presence of Aedes mosquitoes and the potential risk of arboviruses and can be used to deploy appropriate interventions for the control of arboviral infections [3].

Methodology

At this study Alandur area of Chennai is divided in to four zones ie North ward no 158 South ward no 164 West ward no 157 and East ward no 156 and each zone have two clusters (sub -divisions) and each cluster will have 100 houses (same house throughout the study) identified for the study (800 households in total) Eight hundred sample houses from four zones East ,West ,North , and South of Western Chennai ie...Four wards East zone156 (cluster 64 & 74), West zone 157 (cluster 99& 104), North zone 158 (116 & 120), South zone164 (142 & 155) of Polichalur/ Mouliwakkam locality and both lies beside the banks of river Adayar were chosen for study as the dengue fever cases were observed in these parts earlier and Same house was visited frequently in every week end to get adequate and authentic immature survey. Polichalur is in the

latitude $12^{0}59.29$ ' N and $.080^{0}$ 08.52'E with the altitude of 15m. Immature collections were done monthly 4- to 5 times from June 2016 to May ,2017 in the domestic and peri-domestic area of the chosen household.

All kinds of breeding habitats in the study areas like overhead tanks, curing tanks, plastic containers (tubs/ drums/ tanks, iron drums) in and arouind the premises were screened for the presence of immature stages of Aedes mosquitoes. Total count of pupae made in each container could be grouped for estimation. All pupae have to be brought to the laboratory to keep emergence for identifying species. Adults Aedes species both males and females have taken for virus isolation All larvae and pupae were reared to adult stage for species identification Both immature and mature stages of Aedes mosquitoes were collected. The larval collections were made from each locality with the help of flash-light, by dipping and pipetting methods (WHO,2009)(7).

.Meteorological data that was prevailing was obtained from meteorology department.

*Stegomyia*indices *viz.*, house index (HI), container index (CI) and Breteau index (BI) were calculated in addition to pupal index was also calculated as per the protocol.

Results.

Entomological collections in the selected clusters were completed in wet and dry seasons.Dengue cases observed in City and Sudy areas were recorded .(able 1) Altogether Ae.aegypti immature were found in different types of water holding receptacles, of these commonly observed were cemented tank (CT) and cisterns (CC), plastic container (PC) and metal containers (MC), Plastic drum (PD) and metal drums (MD) which were used to store the potable water during wet season (Table 2). Habitat wise analysis shows that CC/CT has significantly higher pupal production than other habitats indicating that these relatively larger capacity holding between 20 and 200 liter of water containers are perennial, potential habitats, although these constitute only about a less of the total containers examined. People store water in smaller containers (plastic/metal) having capacity of about 10-15 liter of water, which constitute more proportion of the containers surveyed. However, Ae.aegypti infestation rate was extremely low and pupal production was also very low in these small containers (< 20 lit, capacity) indicate that these having least role in the proliferation of dengue vector Ae. aegyptiin the study area.

Discussions.

A total of 800 houses were surveyed in the selected four zones during wet season and 19.45 % of houses were positive for *Ae. aegypti* larval stages and pupal stages. (Fig 6) A total of 1250 water-holding containers were analyzed, of which 5.3% were positive for *Ae. aegypti* larvae and pupae. The analysis showed regarding indoor containers cemented containers were found highly potential when compared to plastic and metal containers. (Fig 7) The other bigger water storage

containers like drums (PD/MD) have also a role to play because the relative pupal production was generally higher than other containers. Habitat wise analysis shows that indoor big size containers have significantly higher pupal production than other miscellaneous habitats in all the clusters surveyed, indicating that these relatively larger capacity containers are perennial, potential habitats (Fig-4)

The most productive breeding habitats were found to be CT/CC, DC, drum and grinding stones which produced >80% of total pupae. The other containers namely plastic pot and mud pots commonly used by the community (prevalence rate was 66.90) to store potable water produced only around 10% of pupae.

The habitat wise container positivity sources of water, containers with lid, shade level, vegetation in breeding habitats and indoor/peri-domestic location of the habitats is shown (Fig 7). Ae.aegypti immature were found in different types of receptacles, of these commonly observed were cemented tank (CT), cement cisterns (CC), plastic container (PC) and metal containers (MC), Plastic drum (PD) and metal drums (MD) which were used to store the potable water during wet season (Fig 2). The total number pupae collected during lesser than dry season were the rainy season.Habitat wise analysis shows that indoor big size containers have significantly higher pupal production like rainy season than other miscellaneous habitats in all the clusters surveyed, indicating that these relatively larger capacity containers are perennial, potential habitats (Fig 3, 4 ,& 7). These containers can be defined as key containers.

Mean number of pupae per positive containers for different containers ranged from 1.0 (flower vase)

to 84.0 (DC) (fig7 & 8). The most productive breeding habitats were found to be CT/CC, DC, drum which produced >85% of total pupae. Bigger size containers like cemented tank/cistern; drums were found highly potential when compared to plastic and metal containers because the relative pupal production was higher than other containers. The salient findings were mean number of pupae was high in rain water containers in rainy season and containers without any lids were found more supportive for Aedesbreeding.

Conclusion

The ecological factors of Chennai city highly favorable for the transmission of dengue virus and

breeding of dengue vectors. Its proximity to the sea gives it a hot and humid climate for most of the year. Lack of natural water system (70% of the population depends metro water) and irregular water supply lead to water storing practice in plenty of water holding containers with stored water. Inadequate water management system, moderate relative humidity throughout the year, intermittent rainfall from May-December, improper solid waste disposal contributed to the perennial breeding of dengue vectors and transmission of dengue virus.

Table-1

Season	Season East		North	South				
Hot and Dry April - June	34 (1)	22 (2)	17 (2)	16(1)				
Hot and Wet July to September	42 (3)	38(4)	12	12				
Cool and Wet October - December '	38 (2)	48 (6)	32(2)	23 (1)				

Dengue cases and (death) reported in Chennai (Jan 2016 to Dec 2016)

Source : Chennal Corp.

Jan - Mar : Nil case

Table 2

Comparison of *Aedes aegypti* breeding in indoor and outdoor (peridomestic) habitats

	Ward	INDOOR			OUTDOOR		
Zone		No.of Container Examined	Positive Container	a	No. of Container Examined	Positive Container	a
East	64	281	1	0.36	1106	49	4.43
	74	387	4	1.03	821	41	4.99
West	99	733	12	1.64	797	49	6.15
	104	219	12	5.48	945	51	5.40
North	116	502	19	3.78	796	56	7.04
	120	521	3	0.58	848	49	5.78
South	142	639	14	2.19	678	27	3.98
	155	562	11	1.96	619	21	3.39
	TOTAL	3844	76	1.98	10282	639	6.21

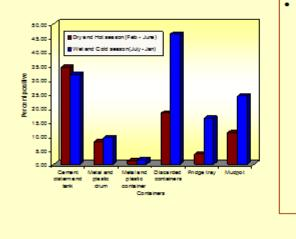
Table 3

Breeding habitats of Ae. aegypti in different season

Гуре of containers	Avg. No./100 houses	Avg. +ve	Avg. No. +ve in dry season	Avg. No +ve in wet season				
arge size (>25lt)								
C/CT	20	30.20	27.90	33.00				
letal / Plastic drum	93	6.40	5.90	6.90				
mall size (<25lt)	560	0.80	0.73	0.94				
iscarded container	13	28.50	6.25	36.73				

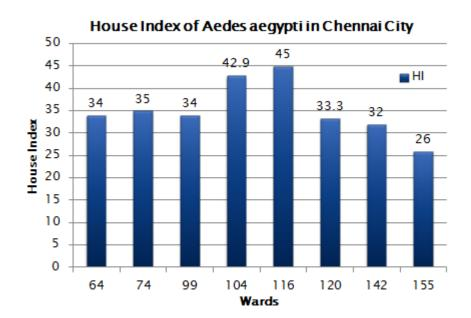


Breeding habitats of *Aedes aegypti* in Chennai in different seasons

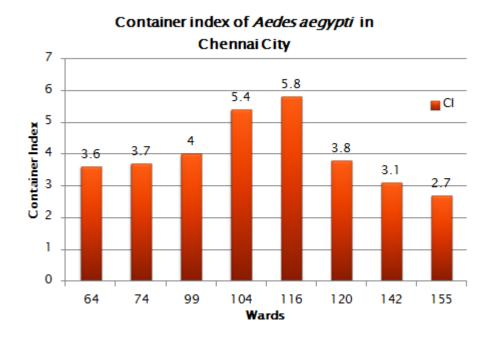


 Water storage containers viz., Cement cistern & tank, and Drums (Metal & Plastic) were found potential breeding source of *Ae. aegypti* in Chennai city.

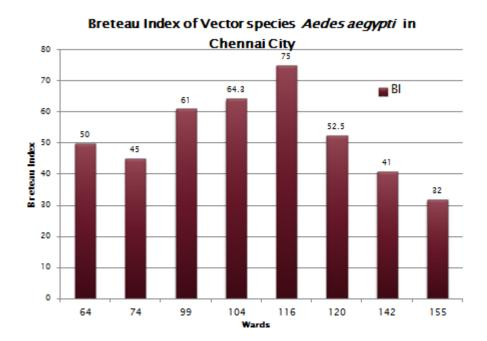
Fig 2











© 2020, IJSREM | <u>www.ijsrem.com</u>



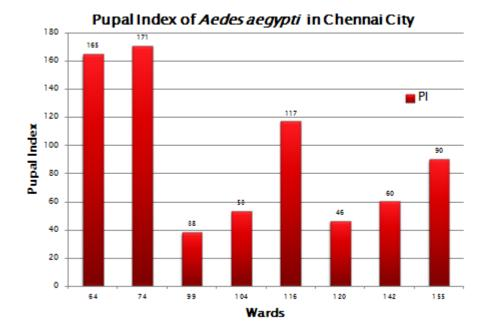
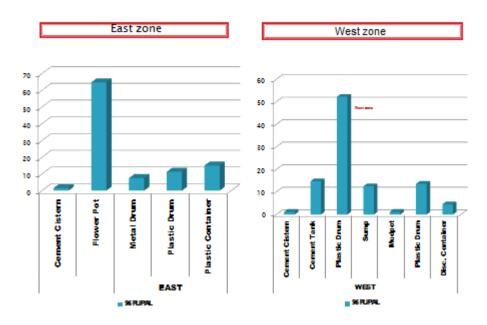


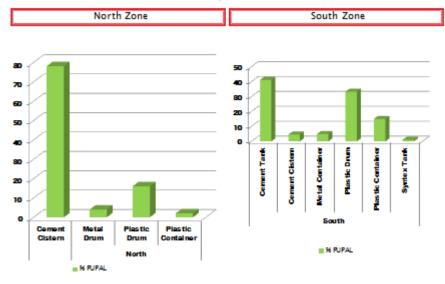
Fig 6

Container preference of Pupal productivity in the study area





Container preference of Pupal productivity in the study area



Ref:

1.Centers for Disease Control and Prevention Zikavirus.Availablehttps://www.cdc.gov/zika/prevention/index.html1.Centers for Disease Control and PreventionZikavirusAvailable from:

2. Chareonviriyaphap T, Akratanakul P, Nettanomsak S, Huntamai S. Larval habitats and distribution patterns of Aedesaegypti (Linnaeus) and Aedesalbopictus (Skuse), in Thailand. Southeast Asian J Trop Med Public Health. 2003;34:529–535

3. Preechaporn W, Jaroensutasinee M, Jaroensutasinee K. The larval ecology of Aedesaegypti and Ae.albopictus in three topographical areas of Southern Thailand. Dengue Bull. 2006;30:204–213.

4. Folks et al.,1993D.A. Focks, D.G. Haile, E. Daniels, G.A.

MountDynamic life table model for Aedesaegypti (Diptera: Culicidae): simulation results and validation

Journal.Medical Entomology, 30 (1993), pp. 1018-1028

5. Chan KL. Methods and indices used in the surveillance of dengue vectors. Mosq Borne Dis Bull. 1985;1:79–88. (Japanese)

5. Pan American Health Organization. 1994. A World Safe from Natural Disasters: The Journey of Latin America and the Caribbean. Washington, D.C.: PAHO.

6.<u>Focks DA</u>, <u>Chadee DD</u>. Pupal survey: an epidemiologically significant surveillance method</u>

for Aedesaegypti: an example using data from Trinidad. <u>Am J Trop Med Hyg.</u> 1997 Feb;56(2):159-67.

7. Bulletin of the World Health Organization, 88 (2010), pp. 173-184 &

World Health Organization, Dengue Hemorrhagic Fever: Diagnosis, Treatment, Prevention and Control. 2nd ed. Geneva, 1997,2009.