

International Journal of Scientific Research in Engineering and Management (IJSREM)

Volume: 04 Issue: 07 | July -2020 ISSN: 2582-3930

Weather prediction Using ML

Deependra Singh Galgotias University Greater Noida,India Mr.Anirudh Kumar Singh Galgotias University

ABSTRACT- weather performs a totally critical function in lots of primary sectors for manufacturing, e.g. farming. The modifications in climate at a drastic charge nowadays, that's why the older weather prediction approach less powerful and further annoying. So it's miles very crucial to decorate and alter the climate prediction model, those predictions affect a country's monetary system and the lives of people. system gaining knowledge of and statistics analytics algorithms are used which includes wooded area category are used for the prediction of climate.. the weather is one of the handiest environmental constraints in every section of our lives on the planet, we need to are watching for the weather which incorporates temperature, rainfall, humidity and so on to shield ours from notable situations. The goal of our artwork is to format an effective climate prediction. Earth climate will alternate inside the long term to return again and what form of the effect it'll have on the lives of future generations. Our version which may be looking ahead to destiny climates gives an superb desire for supplying the data as a way to permit the arena's insurance makers to make an knowledgeable desire at the future of the earth. Our method is largely growing a model in an excellent manner to govern the situation of underfitting and underfitting properly and does its venture of predicting weather precisely.

I. INTRODUCTION

Forecasting is completed at the bases of the actual-time version in temperature, humidity, and pressure the use of various sensors. The neural network that is one of the major systems of tool analyzing allows us to analyze and beautify from enjoyment without being programmed by way of a patron. nowadays it's far quite a good deal less hard to expect and statistics evaluation we best require preceding statistics to assume the future final effects that's why this approach plays a very vital function in climate prediction/forecasting. Random wooded area type in this we use multiple gaining knowledge of models and outputs the statistics. There are plenty of assumption-based evaluation on climate prediction consisting of Numerical climate prediction, climatic variability evaluation, weather surveillance radar, prediction of caution, Scientists are however searching 86f68e4d402306ad3cd330d005134dac approach to expect the climate via introducing intelligence to machines. Neural networks are a high-quality way to offer intelligence, as it has a have a look at from the memories and replace itself.weather can be very critical for everyone, but it's also vital for power structures, flood prediction, and so on. big scale prediction records maybe access from climate record services for a huge place, but, big-scale static forecasts aren't sufficiently strong on a small scale wherein nearby outcomes and regency come to be enormous.

1.1) PURPOSE: Human has a bent to alter themselves in line with the climate circumstance, starting from their dressing behavior to strategic organizational making plans sports, for the motive that damaging climate conditions can reason damage to human lives and homes.

We want to normally keep an eye fixed on horrible climate conditions and usually be organized with the aid of using taking a few precautions and using a prediction method to find out them and offer early warnings of risky climate phenomena. weather prediction is an essential requirement for all and sundry.the climate is essential for all components of human existence; as an end result climate prediction may be very beneficial, humans have tried to make predictions approximately the climate numerous times which includes religious elements additionally, within the present scenario we've were given determined to accumulate climate statistics and measured the measured its precision the usage of linear regression. The climate prediction model created by way of using us is probably very useful to the farmers and for the regular being as nicely. on this we basically use historic facts to are searching beforehand to the climate on a selected day, however, the main goal is to apply the historical information set and use them to forecast the destiny final results.

The Forecasting includes:
Wind course – the course of breeze
Wind speed – the speed of air (fee of speed)
Humidity – the amount of wet in the surrounding
Temperature – the degree of warmth or coldness

1.2) Scope: weather performs a totally crucial role in our worldwide, so main climate studies intuitions and firms are keen to put money into such research so that they can be able to forecast neighborhood and huge scale.

II. LITERATURE SURVEY:

system studying consists of neural community in it that is able to mechanically analyze via revel in. And information mining permits in to find out styles in massive datasets and neural networks will observe from the ones patterns. system studying is all about format and improvement of algorithms that could evolve itself through experience which incorporates sensor data or databases, system studying can be very beneficial in choice making and education of the information and apprehend the complicated sample and to study from them. in the modern-dayday years, many beneficial gadgets studying programs had been advanced together with fraudulent credit card transactions, to information filtering structures that analyze consumer's analyzing alternatives from cache reminiscence, to self-enough motors that discover ways to pressure (using force much less vehicles) on the majority highways, at the same time development has happened within the principle and algorithms which may be the inspiration of these fields.

The statistical estimation model turns to be a failure in handling categorical statistics, cope with missing records factors, the

© 2020, IJSREM | www.ijsrem.com Page 1



International Journal of Scientific Research in Engineering and Management (IJSREM)

Volume: 04 Issue: 07 | July -2020 ISSN: 2582-3930

spread of information factors, and most importantly loss of reasoning abilties has introduced approximately an boom within the sort of machine studying techniques. system getting to know covers all the essential factors together with synthetic intelligence, computational complexity and manipulate idea, cognitive technology, records theory, and bid records. There are two foremost gadget learning algorithms are **supervised learning and unsupervised learning:**

- **2.1) Supervised Learning:** It essentially reads the enter-output dating information of a system primarily based on given input-output education information. The input-output statistics additionally known as as labelled education data or supervised information, getting to know from labelled information or inductive gadget mastering. Supervised learning allows us to research the mapping among the input and output and might predict the output of the gadget given new inputs.
- **2.2) Unsupervised Learning** It basically represents the statistical structure of the general accumulated inputs pattern and it's also referred to as reinforcement gaining knowledge of; it essentially brings in advance bases as to what components of the form of the input need to be captured in the output.

III. OVERVIEW OF THE IMPLEMENTATION SYSTEM

Our model consists of amassing the historical weather records that consist of numerous critical factors responsible for the weather exchange that includes the temperature, each the most and minimal temperature, the moisture or humidity in the surroundings, precipitation, UV Index of the surroundings and the proposed stress of the atmosphere. In our proposed version the accumulated dataset is segregated into the factors which can be of use and which aren't of any use to the tool studying model. After that, the dataset is going through the records preprocessing component wherein the records are exceeded at once to a manner wherein the missing and the error values within the dataset are changed through the use of the imply values or the maximum occurring rate in that filed. a few other manner is not to don't forget those values and replacing the ones empty values with EAN and carrying out the possibility duties. After the records pre-processing is completed there comes the detail in which the wiped clean dataset is segregated into components mainly the education set and the test the set. The schooling set is used to educate the device studying version to educate the version to compute the results and the trying outset is the used to find out the consequences after which comparing the actual and the calculated fee and using the mistake rate due to the fact the benchmark to train the system getting to know model similarly. The schooling phase may also contain fold pass-validation in which the dataset is divided into adequate units okay times and then the dataset is split into check and education units such that during a difficult and speedy schooling unit are decided on randomly after which in sets, the version is knowledgeable. The kth set is then used due to the fact the check set for the educated gadget getting to know model. This technique not handiest does allows us to lessen the situation of underfitting and the

circumstance of overturning into as

Well.

3.7 How Clare:

Date Search State S

IV. IMPLEMENTATION Extracting and reading outcome Deriving relationships

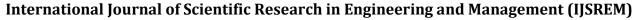
Plotting graph

Deriving first-rate in shape line

Advantage: beneficial if we have surprising values that we should care about. a totally high or low rate that we should pay attention to.

Disadvantage: If we make an unmarried very lousy prediction, the squaring will make the mistake even worse and it could skew the metric in the direction of overestimating the version's badness. that could be a particularly complex behavior if we've got noisy information (that is, information that for something purpose isn't always totally reliable) — even a —ideall version may additionally have an excessive MSE in that situation, so it will become tough to decide how well the model is appearing. however, if all of the errors are small, or as a substitute, smaller than 1, than the opposite effect, is felt: we may additionally underestimate the version's badness.

V. PROPOSED MODEL Our version consists of amassing the historic weather information that consists of diverse essential factors liable for the weather trade that consists of the temperature, every the most and minimum temperature, the moisture or humidity in the surroundings, precipitation, UV Index of the atmosphere, and the imply strain of the surroundings. In our proposed model the amassed dataset is segregated into the components which might be of use and which aren't of any use to the device gaining knowledge of version. After that, the dataset is going thru the information preprocessing factor wherein the records are passed





Volume: 04 Issue: 07 | July -2020 ISSN: 2582-3930

on to a device in which the lacking and the mistake values in the dataset are modified via the suggest values or the most happening cost in that filed. any other manner isn't always to maintain in mind the values of the only and changing those empty values with EAN and carrying out the opposite duties. After the information pre-processing is finished there comes the issue in which the wiped smooth dataset is segregated into parts specifically the schooling set and the take a look at the set. The training set is used to teach the machine learning the model to teach the model to compute the outcomes and the checking outset is the used to find the results and then comparing the real and the calculated fee and the usage of the mistake charge because the benchmark to train the tool learning model in addition. The schooling section will also contain fold govalidation wherein the dataset is cut up into adequate units k instances and then the dataset is cut up into taking a look at and schooling units such that during a tough and speedy education devices are decided on randomly after which in units; the model is skilled. The kth set is then used due to the fact the test set for the trained machine gaining knowledge of the version. This technique not best does allow us to lessen the condition of underfitting and the condition of overfitting as well.

Algorithm:

- 1.educate model with y wherein y belongs to z, z ={meant, meanH, meanP, windspeed} of the ancient time.
- 2. easy the dataset through doing away with or changing the missing values.
- 3. evaluate and optimize the version with take a look at set.
- 4. dispose of the outliers.
- 5.reduce the cost function
- 6.input a number of days
- 7. are expecting the meant for the preferred day or a number of days be it for the future or in the past.

Module splits up:

- Data set
- Data pre-processing
- Splitting into train and test set
- Extraction of the data
- Deriving relationship
- Plotting graph
- Deriving best match line

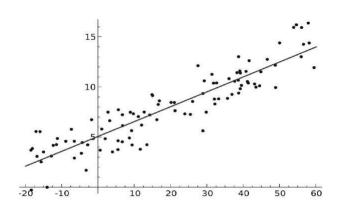
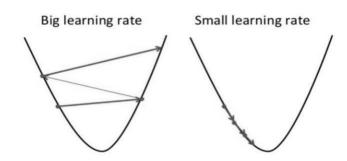


Fig.1 Sample Best fit line

- **5.1) Cost function:** It helps us to decide out the great possible values a_0 and a_1 that could offer a nice healthy line for the statistics factors. A_0 and a_1, we convert this is looking for hassle right into a minimization problem wherein we would really like to lower the mistake amongst anticipated values and the actual values. The difference among the anticipated values and ground fact measures the error difference, this fee feature is likewise called imply rectangular error feature.
- **5.2) Gradient Descent:** it's miles away from importing a0 and a1 to reduce the charge feature. It allows us to discover a manner to trade the values. it is an optimization set of rules used to limit features with the aid of using iteratively shifting in course of steepest descent is known as horrible of the gradient.



- **5.3**) **Learning Rate:** This allows us masking all sectors to advantage high getting to know price however there is a hazard of overshooting the lowest element due to the fact the slope of the hill is constantly converting.
- **5.4) Feature scaling**: it is a technique used to standardize the range of independent variables or features of statistics. In information processing, it's also referred to as records normalization and is typically carried out throughout the statistics pre-processing step

VI.METHODS:

Rescaling (min-max normalization):

additionally referred to as min-max scaling or min-max normalization, is the exceptional method and includes rescaling the sort of capabilities to scale the range in [0, 1] or [-1, 1]. selecting the target variety depends on the character of the statistics. the overall method is given as:

where x is an authentic value, x' is the normalized fee.

6.1)Tools Used

© 2020, IJSREM | www.ijsrem.com Page 3



International Journal of Scientific Research in Engineering and Management (IJSREM)

Volume: 04 Issue: 07 | July -2020 ISSN: 2582-3930

Spyder IDE:

effective clinical environment written in python for the records analysts.

GNU Octave:

mathematics oriented syntax and visualization equipment.

Jupyter Notebook:

Open deliver net utility that will let you create and share file stay code.

Libraries used:

Sklearn: Machine learning library that helps in making models.

Numpy: Mathematical library.

Future: Getting incompatible changes that are used in the

future release.

6.1) The Dataset:

- The Data Set we're the use of has been received by an internet site named
- It gives present as well as historic climate records several years lower back in time relying upon the region of the weather stations.
- The information set furnished by means of the source is a form of dependable and has enough features to work for instance imply temp, max temp, humidity, precipitation, and so forth.
- The statistics set we're using is of a selected vicinity (New Delhi) and is categorized date sensible.

VII. CONCLUSION

professional weather forecasting gear isn't perfect, however, their predictions are typically greater correct than those of this linear regression version. this means that weather is a nonlinear system. All of my predictions are based on facts from one vicinity in place of more than one place this is used the most.

REFERENCES

- [1] M. E. Hellman,"DES will be totally insecure within ten years" IEEE Spectrum, Vol.16, N0.7, pp32-39, July 1979.
- [2] Alani, M.M.," A DES96 improved DES security ", 7th International Multi-Conference on Systems, Signals and Devices, Amman , 27-30 June 2010.
- [3] Seung-Jo Han , Heang-Soo Oh , Jongan Park," IEEE 4th International Symposium on Spread Spectrum Techniques and Application Proceedings ", 22-25 Sep 1996.
- [4] Manikandan. G, Rajendiran.P, Chakarapani.K, Krishnan.G, Sundarganesh.G,"A Modified Crypto Scheme for Enhancing Data Security", Journal of Theoretical and Advanced Information Technology, Jan 2012.
- [5] Shah Kruti R., Bhavika Gambhava,"New Approach of Data Encryption Standard Algorithm", International Journal of Soft Computing and Engineering (IJSCE), ISSN: 2231-2307, Volume-2, Issue-1, March 2012.
- [6] Govind Prasad Arya, Aayushi Nautiyal, Ashish Pant, Shiv Singh, Tishi Handa,"A Cipher Design with Automatic Key Generation using the Combination of Substitution and Transposition Techniques and Basic Arithmetic and Logic Operations",The SIJ Transactions on Computer Science

Engineering & its Applications (CSEA), Vol. 1, No. 1, March-April 2013.

[7] Diaasalama, Abdul Kadar, MohiyHadhoud, "Studying the Effect of Most Common Encryption Algorithms", International Arab Journal of e-technology, vol 2, no.1, January 2011.

© 2020, IJSREM | www.ijsrem.com Page 4