A Classifier Approach towards Eye Blink Detection for Paralyzed People

T. NIVYA ROY¹, PAVITHRA B².

Post Graduate Student, Department of Master Computer Applications, D.S.C.E., Bangalore, India Assistant Professor, Department of Master Computer Applications, D.S.C.E., Bangalore, India

a) <u>nivyaroy97@gmail.com</u> b) pavithrab-mcavtu@dayanandasagar.edu

Ideal- Immobility can be a result of Muscle atrophy seen in an area of the body. They takes place once when it could also be trouble of communication with signals among muscular tissues. Few incapacitated individuals can't stream even AN widowed piece of the sting besides the eyes. Therefore, purpose of the paper is to create an actual real-time interactive machine which would bring the unfit who can regulate apparatus together with lighting, lovers and lots of others. By gambling recorded messages, via a pre-set type of bat-one-s-eyes. Profile-Image process methods are enforced on the thanks to stumble upon the eye bats. The machine, profile observation would be dead with the help of employing the educated algorithm, model similar methodology is given. The uncontrollable winks which unfit character is accustomed discover an affected person's optic that vary of linked additives during the body. Optics are detected, and an internet model was made which then accustomed music of affected person's eye

INTRODUCTION

Immobility, the whole lack of atrophy in body operate because of additional noteworthy strength association. disfunction will cause failure of emotions, quality at intervals of damaged parts. disfunction may be generalized, it should observe a selected method. Every loss of motion really hurt by anxious gizmo (I.e., Spinal wire accidents) square measure constant in nature; but, there square measure sorts of periodic disfunction, like sleep disfunction, that square measure as a results of various factors. disfunction is most often due to damage to the fearful device, specifically the funiculus. Major causes square measure of nerve harm, infantile paralysis, schistorrhachis, some of pathology. in line with a survey by approach of the patron saint and Dana Reeve basis, virtually one in every fifty groups of people square measure unfit [2].

Paralyzed sufferers require a day guide. But within the current and age, it's not continuously viable for everyone to be to be had in the least times. So, the affected person is alone during a area, he/she might use this package to involve assist if needed or activate/off a gentle, a devotee or another instrumentality. Hence, our package can facilitate the affected person to be self-sustaining to a certain volume.

There area unit unnumbered programs obtained by innate reflex spotting that aren't restrained in practice through simplest paralytic individuals. A green, actual time blink detection set of rules are nearly of work. They work as changing the modes of appliances including TV, oven, email, skype.

Uncountable techniques are developed for profile trailing. Camshafts profile observation set of rules, Haar face observation algorithmic program and face observation the employment of Eigenfaces area unit a number of those. There area unit few methods developed for optic detection. The area unit package program-orientated i.e. a couple of area unit hardware-related mistreatment sensors. a number of portrayal process methods accommodates optic movement. The solid techniques area unit typically mistreatment infrared and magnetic sensors, use of radar where the whole device is further compressed. The dangers regarding security of optic area increase the good side which is related to the device machine.

Although variety of ways were applied for instinctive reflex action, the utility which is built that can easily positioned optic movement to smart word. The hypothesis about machine therefore a human is a drawn-out manner which supporting the unfit to accumulate few stage of isolation. However, few set of rules furnished by [1] has been progressed upon, by manner of incorporating face observation, to be ready to scale back the result due to actions within the background.

ALGORITHM IMPLEMENTED

The calculation utilised for eye squint discovery is completed in five phases square measure incontestable in fugure1. the primary phase involves face watching thus on scale back the examine square length. Leading process includes distinctive place of optic with the help of police investigation involuntary eye blinks. The 1/3 section entails introduction of a web model which relates to the open optic. The Next section is where the optic following, therefore the last process would be the collection of optic-movement. Few set of rules are implemented mechanically that , realm which cause attention are mistaken by formula ree-starts by itself to find necessity. Machine incorporates a time limited which will last a amount of 10 sec at some stage within that

© 2022, IJSREM | www.ijsrem.com DOI: 10.55041/IJSREM12898 | Page 1



International Journal of Scientific Research in Engineering and Management (IJSREM)

time a person can batter the eye popular vary counts. At long last once the clock runs out , the scope of eye sparkles is used to play out the perfect movement, on the off probability that it compares with previous price .

1. Profile-face Detection

Firstly, the algorithm is uploaded into this method. A enter photograph would rework from multiple - one channel as speed process. Profile space will be known. The sq. instrumentality will be given for stipulate profile section, also points of parallelogram will be given at subsequent phase.

2. Configuration

Framework component will be omitted the basic photograph of a trial which omit the disturbance. Component implemented could be a three x three star fashioned Convoluton karnel. the quantity one impact outcome result that have a front-region type a bit like the structuring detail or that may completely turn over concerning issue. the opposite areas of front-region quality are removed.

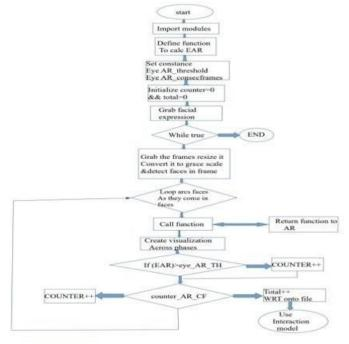
•

Leading process leads a search out of amount of combined parts within the basic photograph. so as an algorithmic naming manner was employed. The decrease in vary of combined parts observed suggests of formula of running of meant. Selection variety range selection choice where combined parts observed in massive of variety, basic click obtaining will be removed also device repeats again.a watch combine, may vary with coupled parts of 2.

Images of preceding phases ends up in tiny low selection of joined parts, the subsequent step is to see that of those joined parts represent a watch try. The separation see available optic groups is performed with the help of creating use of through an experiment derived heuristic. Measures viewed consist of 2 dimensional distance among center caused by additives therefore breadth of peak by the additives. The measures lead to values that might sometimes not be associated with an eye a watch fixed try, then it's ready to be all over that the connected additives ascertained do not represent a watch try. On the compressed additives reaching things of obligatory to victimization.

3. Optic templet Development and Combining

this can be dole out essentially thanks to the actual fact the larger coupled issue contains additional brightness knowledge which allows allocating of potency to machine. optic eye templets are diverse areas n organization area unit displayed below.



Block A. Block diagram of the entire system



Block B. Optic examples with varied measures of templets creation

subsequent stage will seek out attention utilizing created optic format. Signature accustomed distinction the present image of the attention and also the antecedently developed model is that the normalized price of the sq. of the distinction between the brightness of the present frame and also the model. The condition given below.

In the higher than Formulae [8], $T(S^-,Y^-)$ shows shine window of purpose S^- , Y^- , $I(S^-,Y^-)$ shine prototype of P Int S^- , Y^- . because of operate machines , sq. Distinction which varied pictures, civil time similar area unit found common. The min threshold price, once activity methods, is zero. Hence, if the worth of R(s, y)exceeds zero. The machine ree-begins the process.

D Blink Detection

A last task of the machine is the attention. so to obtain it, idea of movement observation is employed, progression of essentially a same because of progression wherever client's. Optic measure of square reduced, so as to determine the eyeball fixed wink, methods square measure put to action, most vital half need to be solely a solitary connected half, the following

© 2022, IJSREM | <u>www.ijsrem.com</u> DOI: 10.55041/IJSREM12898 | Page 2



International Journal of Scientific Research in Engineering and Management (IJSREM)

decide being that the half ought to be placed at the centre of mass of the client's eye.

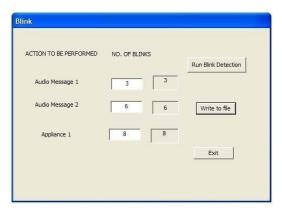


Figure C. The GUI used to keep the number of eye blinks

OUTCOME

The system was on the entire developed and examined on a Windows seven laptop. The video was captured with an artless camera cof the device. Flim become contained at thirty windows to keep with 2nd developed black white photos. They had been of a size of 120 x 340Px. several capacities from the open repository was used. It then become scripted in MSV Explorer, therefore user interface become advanced the usage of the [VS MFC]

Software

Consumer was needed where allocating variability eye batters lead to one-of-a-kind appliances and different options. This must each instant of attention optic recognition machine is working. Wide selection of optics resembling software package are often modified by instant of time. client API became established during which person will give-in numbers like distinctive home instrumentality by beginning system. subsequent parent could be a capture of the animated person Gui created wide style of trials of tasks where developed to see extent to which potency for algorithmic program beneath numerous instances. The potency of the set of rules become calculated, using varied measures of attention. Single task become a person's sporting lens. potency become additionally discovered based totally on the space of the buyer from the digicam. nonetheless each different basis that became employed to achieve the potency become to require away the face trailing algorithmic program from the most algorithmic program. The performance of the machine progressed appreciably. Our observations area unit tabulated as follows.

Table I. No Profile capturing measure used

Count	Optic mov. detected
30	21
30	16
30	17
30	27

30 30

Efficiency: 74%

Table II. No Profile measuring algorithm, with Lens

Count	Optic mov. detected
30	18
30	20
30	22
30	26
30	28

Efficiency: 70%

Table III. No Profile measuring algorithm, distance (80cm)

Count	Optic mov. Detected
30	25
30	26
30	21
30	21
30	27

Efficiency: 81%

Table IV. With Profile measuring algorithm, motion

Count	Optic mov. detected
30	10
30	9
30	12
30	8
30	15
F.C	<u> </u>

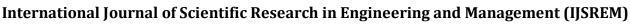
Efficiency: 55%

From the tabulations, it may be thought-about that the rule works a lot of effortlessly once the user isn't sporting lens. Moreover, there's a awfully minute distinction within the potency code off amendment in space between optic and screen. Conjointly seen an important downfall within potency which rule once profile chase of additionally enforced. The profile chase isn't enclosed, the productivity of the calculation with person's taking possession the background is about to zero.

EPILOGUE

Optic movement structures lives in various functions, associate degree use of optic movement machines to caused by dominant home instrumentation which no longer is erstwhile dead. whereas device was meant for guide of unfit human beings might sincerely be utilised to everyone. key mission considered

© 2022, IJSREM | www.ijsrem.com DOI: 10.55041/IJSREM12898 | Page 3





within practical use for machine that improvement actual clock strong optic algorithmic program. several methods had been used to implement the motive, Few of which hare bigger comparatively. Provided a optic movement machine supported line templet pattern.

Begin section upset the optic movement section; where other section upset enumeration of eye batters and accordingly manipulate home instrumentation of small power. allowing unfit achieve management alite district of lives, offers an extent of isolation. The helpers World Health Organization ar appointed the mission of tending to unfit humans via the day will then be afforded a spoil. The machine needs gentle process energy, creating it applicable for smart work.

Machine will be restricted of mistreatment and potency for optic movement formula for which potency decreases equally beneath confined lights measures. Data format formula depends totally on different among adjacent windows, history motion within the window might transient wrong information . The motion causes optic pairs to be assigned, this can be achieved to some stageby means that of proscribing the profile region of a person or lady, through imposing a face pursuit formula before blink detection, even so, this so will prompt diminished proficiency in squint recognition. A choice for buyer so that he can pick one from the device while not profile observation, the degree to which it is expandable will attained, utility of the profile optic device contrivance isn't confined to the manipulate of home instrumentation however can also be used

Contour Extraction. Proceedings of SPIE-IS&T Electronic Imaging. San Jose, CA, USA.

- [4] M. Takagi, K. Mohri, M. Katoh and S. Yoshino,1994.Magnet- Displacement Sensor Using Magneto-Inductive Elements for Sensing Eyelid Movement. IEEE Translation Journal On Magnetics In Japan, Vol. 9,No.2, pp 78-83.
- [5] Kohei Aai and Ronny Mardiyanto, 2011. Comparative Study on Blink Detection and Gaze Estimation Methods for HCI, in Particular, Gabor Filter Utilized Blink Detection Method. Proceedings of Eighth International Conference on Information Technology: New Generations. Las Vegas, USA, pp. 441-446.
- [6] Chinnawat Devahasdin Na Ayudhya, Thitiwan Srinark, A Method for Real-Time Eye Blink Detection and Its
- [7] Application

REFERENCES

- [1] Michael Chau and Margrit Betke,2005. Real Time Eye Tracking and Blink Detection with USB Cameras. Boston University Computer Science Technical Report No. 2005-12. Boston, USA
- [2] ChristopherandDanaReeve Foundationhttp://www.christopherreeve.org/site/c.mtKZKgM WKwG/b.4453145/k.564C/Paralysis and Its Impact.htm
- [3] Liting Wang, Xiaoqing Ding, Chi Fang, Changsong Liu, Kongqiao Wang, 2009. Eye Blink Detection Based on Eye

© 2022, IJSREM | www.ijsrem.com DOI: 10.55041/IJSREM12898 | Page 4