

A REVIEW ON A COST EFFICIENT AUTOMATIC HAND SANITIZER USING AURDINO

Author

Digvijay Shinde, Bhushan Shirsath , Hemant Kore , Arun Lokhande GUIDED BY - Prof. S.M.Upasani Department of Electrical Engineering Savitribai Phule Pune University, Pune ,India

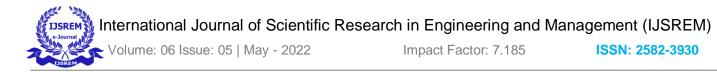
ABSTRACT

A sanitizer is designed to kill germs on skin, objects and surfaces. This project aim is to plan and execute a low cost brilliant hand sanitizer gadget with door regulator in light of the ATMEGA328P(Microcontroller) electromagnetic lock and Ultrasonic sensor that can assist with settling a the difficulties looked by security guards at the various stations, for example, bank doors, school-gate, medical clinic gate and so on. in enforcing this to hand sanitizing activity prior to giving people access any place they are expect to enter as some of people are not able to work together, some gander at it as a for wastage of their time and furthermore sometimes this security guards can allow total to people in without sanitizing in light of the fact that they are there companion or family relative which is exceptionally risky. Along these lines, the smart hand sanitizer is stationed at the entrance door and it was connected to the door in such a method of matter that sanitizer controls it. That is to say, when an individual needs to get to the entrance door, they should first sanitizer their hand or probably the door will remain locked. With these shrewd hand sanitizer dispenser, a ultrasonic sensor is utilized to actually look at the presence of hands beneath the power source underneath the sanitizer machine. It will be persistently work out the distance between the sanitizer outlet and itself and advises the micro-controller to turn on the servo engine as at whatever point the distance is under 10cm to push the sanitizer out and following the sanitizer outlet dropping some sum into your hands, the electromagnetic lock will de-energize (unlock the door) illuminating a green LED then the subsequent servo engine will be open the entrance door. Otherwise, the door will be neither unlock nor opened but a red LEDS will be continuously be ON.

INTRODUCTION

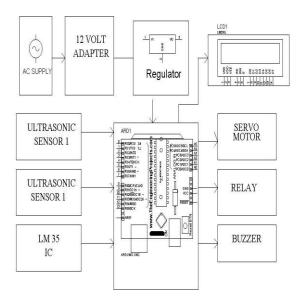
The corona virus disease is a major problem in a future world. Presently there is no medicine nor vaccine viewed as in the current world. As there is a severe attack in this world, individuals are experiencing corona disease. The corona disease isn't simple virus attack, it makes severe to the human body by infecting a respiratory framework. The virus disease is vigorously harming in the world, as the nations are attempting to monitor additionally keep up with the spread of corona in the country and different nations. The world is enduring a ton because of this corona virus. There is a strict assessment wherever to control the corona disease and spread to the nation. The hospital and the medical caretaker people are suffer to cure the affected people and stop spread the virus to the adjoining people. The mask and the sanitize is give wherever to protected the people from spreading the virus and to kill the virus from the human hand. The virus is spread from the human hand and mouth salivas. The mouth spreading is control with the mask cloth and the human hand is control by the hand wash sanitizer. The hand touch while press the dispense use additionally spreading from one human to another. There should be an automatic hand wash sanitizer dispenser, to control and maintain the spread from humans to humans. As there is impact being used the hand wash sanitation by foot or by press the sanitizer bottle used to have a spread of the virus disease from one human to another. A long pressing is made with the hand, to such an extent that the stress is made on the instrument. The mechanical stress made, is forced to spray out the Sanitizer liquid. The human at aged people is unable to use this systems as there is mechanical stresses and there is a sudden liquid forces coming from the sanitizers bottles. The Easy Non- -

I



Contact Automatic Hand Sanitizer Dispenser or Automatic Soap Dispenser With Arduino, it has the Arduino micro-controller to control the sanitizer liquid with the help of a Servo motor. This is used to power up the system by the external power supply of 6-V battery or through computer USB cable. This method is good as to used and the drawback is battery replacement for the use of the system

BLOCK DIAGRAM



PROBLEM STATEMENT

The policyes taken worldwide has less its affect to some extent but could not nearly eradicate it. Lockdown has economically weaken numerous nations worldwide, and testing of different medicines has likewise not proven to be satisfactory. The inquiry presently prevail is Life versus Livelihood. The weaker section of the society is facing the hardship because of vigorous lockdown around the world. Seeing the image of India, one of the most encouraging countries in technology, the workers are rushing for a little piece of grain. The starving faces reveal the pain. Industries are in loss, worker are lose positions, economy development of the country has taken a secondary lounge, however it ought to be realized that an ordinary observing of body temperature and periodical hand disinfection can prevent the spread of the pandemic to the mess.

SOLUTION

The project's objective is to the develop an device that can automate the processing of hand sanitizer bym the making it perfectly contactless, as well as measure the temperatures of the subjects, and detect anomalies, if any. The design has to been done for easy installation of the hardware in every possible place across the globe. The design of these prototype aims to reduce an total surface area which will be cover by the module and give the maximum efficienci possible.

• Commit to the need of the hour, the project serves two essentials functions. One of it is to sanitize the people and the adjacent atmosphere. Another aim is to detect the temperatures of the people that are in entering in the range of the devices. This is done by with the help of the non-contact MLX sensor. The objective of the project are to make use of the different sensors to develop a worin module using their

 $\cdot Boundaries, which include: \cdot Installing temperature sensor, \cdot (b) A LCD for showing temperature \cdot (c) Ultrasonic sensor and utilizing Arduino Uno$

CONCLUSION

A minimal expense Covid 19 Base Automated Non Contact Temperature Sensor and Sanitizer must be planned and it is equipped for really looking at internal heat levels and administering two hands and body sanitizer.

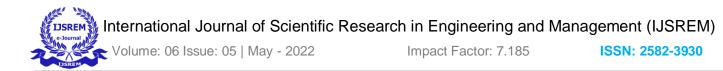
FUTURE SCOPE

future works to alternative source of energy can be incorporated for the device to work 24hours daily

REFERANCES

[1] P. Hongsoongnern, A. Britton, S. Varsha, "Reduced Germ Exposure from Changing Out Manual Soap and Sanitizer Dispensers to Touchless Closed System Dispensers," American Journal of Infection Control, pp. 78, 2016.

[2] N. Kenters, A. Eikelenboom-Boskamp, J. Hines, "product Dose Considerations for Real-world hand Sanitiser Efficiency," American Journal of Infection Control, pp. 503-506, vol. 48(5), 2020.



[3] D. Rakshit, B. Baral, S. Datta, PB. Deb, P. Mukherjee, "Water Level Indicator," International Journal of Scientific & Engineering Research. pp. 7-10, vol. 7(4), 2016.

[4] H. N. Le, C. Zhu, Y. Zheng, K. Luu, and M. Savvides,"Robust hand detection in vehicles," In Intl. Conf. on Pattern Recognition (ICPR), pp. 573-578, 2016