SJIF Rating: 8.176

ISSN: 2582-3930

ADAPTIVE STRATEGIES FOR DIGITAL TRANSFORMATION: A COMPARATIVE STUDY OF BANKING INNOVATIONS AND ROADMAP FOR BANKS IN INDIA

JAYASHREE. R

Research Scholar UP22G9550008/2023

Department of Commerce

Vels Institute of Science, Technology and Advanced Studies, Pallavaram, Chennai – 600 117.

&

Dr. S. JAYAKANI

Associate Professor

Research Supervisor & Guide

Department of Commerce

Vels Institute of Science, Technology and Advanced Studies,

Pallavaram, Chennai – 600 117.

Abstract: This research paper explores adaptive strategies employed in digital transformation within the banking sector, presenting a comparative analysis of innovative practices and proposing a roadmap for banks in India. The digital era has prompted banks to reinvent their operational paradigms, necessitating agile approaches to remain competitive. Through an in-depth examination of banking innovations across global contexts, this study elucidates diverse adaptive strategies that institutions have undertaken to navigate digital transformation challenges.

Focusing on the Indian banking landscape, the paper examines the unique dynamics and challenges faced by banks in this rapidly evolving market. By scrutinizing successful case studies from both domestic and international banks, it identifies key drivers and barriers for digital transformation adoption. Synthesizing these insights, the study develops a comprehensive roadmap tailored specifically for banks in India, offering a

strategic framework to guide their digital transformation journey.

The findings of this research focus on effective strategies, organizational restructuring, technological integration, and customer-centric initiatives that can be harnessed by Indian banks to achieve sustainable and impactful digital transformation. By synthesizing global best practices with local nuances, the proposed roadmap provides a robust guide for banks in India to not only adapt to the digital age but also thrive within it.

Keywords:

- Operational paradigms
- ➤ Competitive advantage
- > Technological integration
- > Impactful digitalization
- > Sustainable transformation
- Customer-centric initiatives



1. Introduction

Digital transformation has become imperative for organizations aiming to remain competitive and relevant in today's business dynamic environment. The process of digitalization has led to a tectonic shift in the traditional practices in banking sector and is being reshaped by digital innovations. This paper seeks to explore and compare strategies adopted by banks to adapt to digital transformation, with a specific focus on the Indian banking sector. The goal is to provide Indian banks with a roadmap that outlines adaptive strategies for successful digital transformation.

> 1.1 Statement of Problem

In today's rapidly evolving digital landscape, the banking sector is witnessing a model shift towards embracing digital transformation to enhance operational efficiency, customer experience, and competitive advantage. The advancements in technology have given rise to innovative practices in banking worldwide, with India being no exception.

The banking industry's digital transformation journey involves the integration of cutting-edge technologies such as artificial intelligence, blockchain, metaverse, mobile banking, and data analytics. While developed economies have made significant strides in adopting these technologies, emerging economies like India face a unique set of challenges and

opportunities due to socio-economic diversity, regulatory frameworks, and infrastructure constraints.

ISSN: 2582-3930

> 2. Literature Review

SIIF Rating: 8.176

> Technological Integration

Technological integration has profoundly transformed the landscape of banking innovations, ushering in a new era of efficiency, accessibility, and customercentric services(Grifoni & Messy, 2012). This integration involves the seamless assimilation of advanced technologies into various aspects of banking operations, including customer interactions, financial processes, security protocols, and data management. In the context of India, the roadmap for banks navigating this integration is dynamic and continually evolving, driven by both regulatory mandates and industry competition.

One of the cornerstones of technological integration is the implementation of robust cybersecurity measures. As banks in India increasingly rely on digital channels, they become vulnerable to cyber threats(Khan, 2022). Hence, investments in advanced security systems, biometric authentication, encryption technologies, and real-time monitoring are integral to the roadmap for safeguarding sensitive financial information and maintaining customer trust.

Customer-Centric Initiatives.



SJIF Rating: 8.176

Customer-centricity in the context of banking involves placing customers at the core of every strategic decision and operational process(Anthony Jnr, 2023). This approach goes beyond traditional banking services, as banks strive to create personalized and seamless interactions for their customers. The Indian banking sector, like its global counterparts, has recognized the importance of focusing on customercentric initiatives to remain competitive and relevant in an increasingly digital era.

One key area of innovation is digital banking, which encompasses a range of technologies and services designed to cater to customers' evolving preferences for online and mobile banking(Ramadhan and Sudrajad, 2022). With the proliferation of smart phones and improved internet connectivity, banks are investing in userfriendly mobile apps and websites that offer a suite of services including account management, fund transfers, bill payments, and even wealth management advice. Additionally, innovations like biometric authentication, and voice-based banking are being integrated to enhance customer convenience and security(Mondal Das, 2023.

> Impactful Digitalization

India, with its burgeoning population and growing technology adoption, stands as a prominent example of a nation embracing digitalization in banking(Singh,

2021).(Digitalization in banking innovations has reshaped the landscape of the financial sector, and India's banks are poised to make significant strides in this journey. By embracing the trends, innovations, and following a strategic roadmap, banks can not only enhance their operations but also provide customers with seamless, efficient, and secure banking experiences in the digital age(Park & Mithas, 2020).

ISSN: 2582-3930

> 3.1 Data Collection

The data used in this study is Primary data based on Questionnaire Survey Method. Research data collected was from Domestic and Foreign banks and Customers of India. Data is collected through structured questionnaires designed to measure customer satisfaction and loyalty. The questionnaire included Likert-scale questions, open-ended questions, and demographic information to capture both quantitative and qualitative aspects of customer perception.

> 3.1.1 Sample Method

Convenience sample consisting of 325 individuals is used who are customers of various domestic and foreign banks operating in India. Individuals at bank branches, online banking forums, and through social media platforms were selected for survey.

> 3.1.2 Hypothesis

SJIF Rating: 8.176

Traditional brick-and-mortar banking is being complemented, and in some cases, replaced by online banking platforms, mobile applications, and other digital channels(Nicoletti, 2021). This can lead to the creation of new and differentiated services that cater to the diverse needs of consumers. thereby bolstering their satisfaction levels./H1: There is significant impact of Digital Banking Innovations on Satisfaction of Consumers.] Economic diversity plays a pivotal role in accentuating regional challenges(Nicoletti, 2021). States with higher per capita income tend to exhibit a greater affinity for sophisticated banking solutions, as they possess the financial resources to invest in and sustain such advancements.

[H2: There is a significant difference between challenges faced on the basis of region.]

Dependent Variables: Two Dependent variables are used in the study i.e., Challenges Faced by Banking Sector and Satisfaction of Consumers.

Independent Variables: This study uses seven independent Variables of Innovative digital Banking services i.e. (Unified Payments Interface), Digital Wallets, Biometric Authentication Code Payments, Digital KYC, Contactless Cards and Virtual Banking Assistants

> 3.1.3 Statistical Tools:

SPSS Version 26 and Microsoft Excel is used to analyze the data and the test used in analysis are Correlation, Multiple Regression, Friedman's Ranking Test, Descriptive analysis and One-way ANOVA test.

ISSN: 2582-3930

3.2 Data Analysis

> 3.2.1 IMPACT OF DIGITAL BANKING INNOVATIONS ON SATISFACTION OF CONSUMERS

H₁: There is a significant impact of Digital Banking Innovations on Satisfaction of Consumers.

	Digital Innovations in Banking Sector	Satisfaction Level of consumers	UPI (Unified Payments Interface)	Digital Wallets	Biometric Authentication	QR Code Payments	Digital KYC	Contactless Cards	Virtual Banking Assistants
	Satisfaction Level of consumers	1							
Pearson Correlation	UPI (Unified Payments Interface)	0.527	1						
	Digital Wallets	0.691	0.268	1					
	Biometric Authentication	0.677	0.438	0.293	1				
	QR Code Payments	0.752	0.474	0.326	0.438	1			
	Digital KYC	0.69	0.294	0.401	0.18	0.597	1		
	Contactless Cards	0.678	0.463	0.294	0.388	0.907	0.544	1	
	Virtual Banking Assistants	0.66	0.639	0.443	0.518	0.453	0.383	0.439	1
Sig. (1-tailed)	Satisfaction Level of consumers	-	0.000	0.000	0.000	0.000	0.000	0.000	0.000

Model	R	R Square	Adjusted R Square	Std. Error of the Estimate	F	Sig.
1	.971a	0.943	0.942	0.2099	748.043	0.000

a Predictors: (Constant), Virtual Banking Assistants, Digital KYC, Digital Wallets, Biometric Authentication, Contactless Cards, UPI (Unified Payments Interface), QR Code Payments

b Dependent Variable: Satisfaction Level of consumers

The data in Table 2, which summarizes the model, reveals that the model has a strong explanatory power. The coefficient of determination (R-squared) is 0.943, indicating that approximately 94.3% of the variability in consumer satisfaction

SIIF Rating: 8.176



Volume: 07 Issue: 09 | September - 2023

can be explained by the included predictor variables. The adjusted R-squared, which accounts for the number of predictors, is 0.942, implying that the model's goodness of fit remains high even when considering the complexity of the model. The F-statistic of 748.043 with a significance level of 0.000 suggests that the overall model is statistically significant. This indicates that predictor variables included in the model has a significant relationship with consumer satisfaction. The predictor variables listed include Virtual Banking Assistants, Digital KYC, Digital Wallets, Biometric Authentication, Contactless Cards. UPI (Unified Payments Interface), and QR Code Payments. These variables are likely contributing significantly to the model's ability to explain consumer satisfaction.

Model		Unstanda	rdized	Standardized	t	Sig.
		Coefficients		Coefficients		
		В	Std. Error	Beta		
1	(Constant)	094	.049		-1.904	.058
	UPI (Unified Payments Interface)	.012	.013	.017	.903	.367
	Digital Wallets	.226	.010	.341	21.726	.000
	Biometric Authentication	.283	.013	.361	21.547	.000
	QR Code Payments	.230	.028	.278	8.069	.000
	Digital KYC	.202	.012	.298	16.681	.000
	Contactless Cards	015	.025	019	582	.561
	Virtual Banking Assistants	.070	.017	.079	3.984	.000

The coefficients presented in Table 3 provide insight into the relationship between specific digital banking innovations and their impact on consumer satisfaction. Each coefficient represents the change in the dependent variable (satisfaction level of consumers) associated with a one-unit change in the corresponding independent variable, while keeping other variables constant. Here's an interpretation of the coefficients:

1. UPI (Unified Payments Interface): The coefficient for UPI is 0.012 with a p-value of 0.367. Since the p-value is greater than 0.05, the UPI's impact on consumer satisfaction is not statistically significant at the conventional level, implying that UPI might not have a substantial effect on satisfaction.

ISSN: 2582-3930

- 2. Digital Wallets: The coefficient is 0.226 with a very low p-value (p < 0.001), indicating a significant positive impact of digital wallets on consumer satisfaction. Specifically, a one-unit increase in the usage or adoption of digital wallets is associated with a 0.226 increase in consumer satisfaction.
- 3. Biometric Authentication: The coefficient is 0.283 with a very low p-value (p < 0.001), suggesting a significant positive impact of biometric authentication on consumer satisfaction. A one-unit increase in the use of biometric authentication methods corresponds to a 0.283 increase in consumer satisfaction.
- 4. QR Code Payments: With a coefficient of 0.230 and a low p-value (p < 0.001), QR code payments also show a significant positive impact on consumer satisfaction. A one-unit increase in the usage of QR code payments leads to a 0.230 increase in consumer satisfaction.

SJIF Rating: 8.176

- 5. Digital KYC: The coefficient for Digital KYC is 0.202 with a very low p-value (p < 0.001), indicating a significant positive impact on consumer satisfaction. This suggests that a one-unit increase in the adoption of digital KYC processes is associated with a 0.202 increase in consumer satisfaction.
- 6. Contactless Cards: The coefficient for contactless cards is -0.015 with a high p-value (p = 0.561), indicating that there is no statistically significant impact of contactless cards on consumer satisfaction.
- 7. Virtual Banking Assistants: The coefficient is 0.070 with a very low p-value (p < 0.001), suggesting a significant positive impact of virtual banking assistants on consumer satisfaction. A one-unit increase in the utilization of virtual banking assistants corresponds to a 0.070 increase in consumer satisfaction.

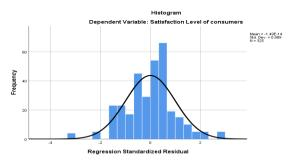
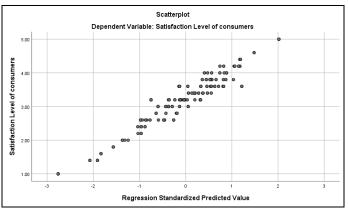


Figure 1 Histogram on Satisfaction Level of Consumers

Figure 1 depicts majority of consumers are satisfied with innovative digital services provided by banking sector.



ISSN: 2582-3930

Figure 2 Scatter Plot of Satisfaction Level of Consumers

> 3.2.2 CHALLENGES FACED BY BANKING SECTOR BASED ON REGION.

H₂: There is a significant difference between challenges faced on the basis of region.

Table 4 Descri	ptive Statistics	and ANOV	A Results			
Challenges Faced	Region of India	Mean	Std. Deviation	N	F	Sig
Lack of	North	2.9231	1.36468	39	1.56	0.199 (Non- Significant)
Technological Infrastructure	South	2.8571	1.65748	14		
	East	3.1139	1.13213	79		
	West	3.3212	1.34258	193		
	Total	3.2031	1.31538	325		
Security and	North	2.8718	1.62512	39	4.3	0.005 (Significant)
Privacy Concerns	South	3.2143	1.76193	14		
Concerns	East	3.0127	1.17117	79		
	West	3.5233	1.31922	193		
	Total	3.3077	1.36675	325		
Resistance to	North	1.3077	0.46757	39	30.07	0.000 (Significant)
Change	South	3.7857	1.25137	14		
	East	3.1392	1.20612	79		
	West	3.2902	1.34581	193		
	Total	3.0369	1.39173	325		
Skill Gaps	North	3.1538	0.84413	39	23.027	0.000 (Significant)
Among Employees	South	3.8571	0.36314	14		
Employees	East	3.4937	1.16436	79		
	West	4.1503	0.64808	193		
	Total	3.8585	0.89837	325		
Regulatory	North	1.7692	0.84173	39	11.155	0.000 (Significant)
Hurdles	South	2.9286	1.07161	14		
	East	3	1.48497	79	1	
	West	3.3575	1.73555	193	1	
	Total	3.0615	1.64314	325	1	

The data presented in Table 4 provides descriptive statistics and ANOVA results for various challenges:

Lack of Technological Infrastructure: The mean scores for this challenge were found to be
 2.9231 in the North, 2.8571 in the South,
 3.1139 in the East, and 3.3212 in the West. The overall mean for this challenge across all

SJIF Rating: 8.176 ISSN: 2582-3930

regions was 3.2031. However, the ANOVA results indicated that the differences in means were not statistically significant (p = 0.199), suggesting that the challenges related to technological infrastructure were similar across different regions.

- 2. Security and Privacy Concerns: The mean scores for security and privacy concerns were 2.8718 in the North, 3.2143 in the South, 3.0127 in the East, and 3.5233 in the West. The overall mean for this challenge across all regions was 3.3077. ANOVA results indicated a statistically significant difference (p = 0.005), suggesting that security and privacy concerns varied significantly across different regions.
- 3. **Resistance to Change:** The mean scores for resistance to change were 1.3077 in the North, 3.7857 in the South, 3.1392 in the East, and 3.2902 in the West. The overall mean for this challenge across all regions was 3.0369. The ANOVA results were highly significant (p < 0.001), indicating substantial variations in resistance to change across regions.
- 4. **Skill Gaps Among Employees:** The mean scores for skill gaps among employees were 3.1538 in the North, 3.8571 in the South, 3.4937 in the East, and 4.1503 in the West. The overall mean for this challenge across all regions was 3.8585. The ANOVA results were again highly significant (p < 0.001), suggesting significant disparities in skill gaps among employees across regions.
- 5. **Regulatory Hurdles:** The mean scores for regulatory hurdles were 1.7692 in the North, 2.9286 in the South, 3.0 in the East, and 3.3575 in the West. The overall mean for this challenge

across all regions was 3.0615. ANOVA results indicated a significant difference (p < 0.001), signifying that regulatory hurdle varied significantly across different regions.

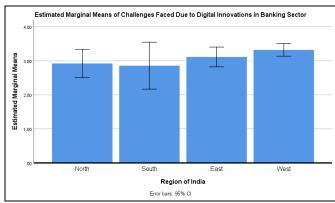


Figure3Means Plot of challenges faced by banking sector based on region

Figure 3 depicts majority of challenges faced by banking sector are from western region of India.

3.2.3 CUSTOMER CENTRIC PREFERRENCE TOWARDS DIGITAL SERVICES OFFERED BY BANKING SECTOR- FRIEDMAN TEST

Items Ranked as per Various Digital Innovations in Banking Sector	Nos.	Mean	Mean Rank	Preference
UPI (Unified Payments Interface)	325	2.9138	3.38	7
Digital Wallets	325	3.2308	3.87	6
Biometric Authentication	325	3.2954	4.1	4
QR Code Payments	325	3.4031	4.12	3
Digital KYC	325	3.36	4.03	5
Contactless Cards	325	3.48	4.24	2
Virtual Banking Assistants	325	3.2954	4.27	1
Chi-Square				60.632
Df				6
Sig.				0.000

The statistical analysis using the Chi-Square test yielded a significant result (Sig. = 0.000), suggesting that there is a significant difference in the preferences of customers regarding these digital services.

4. RESULTS AND DISCUSSION:

4.1 IMPACT OF DIGITAL BANKING INNOVATIONS ON SATISFACTION OF CONSUMERS The study's findings provide strong evidence to support the hypothesis that there is a significant positive impact of digital banking

innovations on consumer satisfaction. The positive correlations between various digital banking

SJIF Rating: 8.176

innovation factors and consumer satisfaction underscore the importance of these innovations in shaping consumers' perceptions and experiences within the banking sector. (Table-1)

Based on the model summary (Table 2), the analysis supports the hypothesis (H₁) that there is indeed a significant impact of digital banking innovations on the satisfaction of consumers. The model's strong explanatory power and statistical significance indicate that the included digital banking innovations are important factors in influencing consumer satisfaction levels.

Based on the coefficients and their corresponding p-values, digital wallets, biometric authentication, QR code payments, and digital KYC (Table-3) are found to have significant positive impacts on consumer satisfaction. However, UPI, contactless cards, and the constant term do not appear to be statistically significant predictors of consumer satisfaction in this context. Virtual banking assistants also show a significant positive impact on satisfaction.

4.2 CHALLENGES FACED BY BANKING SECTOR BASED ON REGION:

The analysis of challenges faced by the banking sector based on different regions of India demonstrates mixed results (Table-4). While some challenges, such as security and privacy concerns, resistance to change, skill gaps among employees, regulatory hurdles, exhibit significant differences based on the region, challenges like lack of technological infrastructure do not show statistically significant variation. This suggests that the banking sector's challenges are influenced by regional context to varying highlighting the need for tailored strategies to address these challenges effectively in different areas of the country.

4.3 CUSTOMER PREFERRENCE TOWARDS DIGITAL SERVICES:

The study found that customers preferred Virtual Banking Assistants the most, followed closely by Contactless Cards and QR Code Payments (Table5). This suggests that these digital innovations are more appealing to customers in the banking sector. On the other hand, UPI was the least preferred option. This data could be valuable for banks aiming to enhance their digital offerings and tailor their services to align with customer preferences, ultimately leading to improved customer satisfaction and engagement.

ISSN: 2582-3930

5. Conclusion

digital summation. the roadmap transformation in Indian banks should be a synergistic blend of global wisdom and local insights, fostering an environment of innovation and customer-centricity. With the right strategies, a well-executed organizational overhaul, seamless technological integration, and an unwavering commitment to customers, Indian banks can embark on a journey that leads not only to adaptation but also to prosperity in the digital era. This transformation is not just a necessity; it's an opportunity to redefine banking in India and set new standards for the global financial industry.

6. Recommendation

Indian banks must combine global best practices with a deep understanding of local nuances. While the fundamental principles of digital transformation remain consistent, customizing strategies to fit the specific needs of the Indian market is vital. This approach supports flexibility, spurs innovation, and strengthens connections with the diverse customer base.

For successful organizational restructuring, it's essential to adopt a comprehensive view. Efficiency is important, but fostering an innovative culture is equally necessary. Shifting to an agile, learning-focused mindset is key to staying competitive in the ever-changing digital landscape.

When integrating technology, a clear vision should drive its implementation. The goal is to enhance customer experiences, streamline operations, and generate new revenue streams. Using advanced tools,

SJIF Rating: 8.176

ISSN: 2582-3930

platforms, and prioritizing cyber security will ensure the transformation's sustainability.

Throughout the process, a customer-centric approach is paramount. Understanding customers' evolving needs, using data analytics, and providing personalized services build enduring relationships. By prioritizing customers, Indian banks can not only survive but excel in the digital era, delivering exceptional value and experiences.

References

- Almunawar, M. N., Islam, M. Z., & de Pablos, P. O. (Eds.). (2022). Digital Transformation Management: Challenges and Futures in the Asian Digital Economy. Routledge.
- Anthony Jnr, B. (2023). Distributed ledger and decentralised technology adoption for smart digital transition in collaborative enterprise. Enterprise Information Systems, 17(4), 1989494.
- David, D., & Venkatachalam, A. (2018). A comparative study on the role of public-private partnerships and green investment banks in boosting low-carbon investments (No. 870). ADBI Working Paper.
- ❖ El Maalmi, A., Jenoui, K., & El Abbadi, L. (2023, April). Sustainable supply chain innovation: model validity and resilience study in the Moroccan context. In Supply Chain Forum: An International Journal (Vol. 24, No. 2, pp. 194-216). Taylor & Francis.
- ❖ Ferede, D. M., Negash, S., & Meso, P. (2023). Strategic Information Systems (SIS) implementation at a bank in an

- emerging economy: implications for strategic enterprise capabilities and societal development. Information technology for development, 1-23.
- Galanti, T., De Vincenzi, C., Buonomo, I., & Benevene, P. (2023). Digital Transformation: Inevitable Change or Sizable Opportunity? The Strategic Role of HR Management in Industry 4.0. Administrative Sciences, 13(2), 30.
- Grifoni, A., & Messy, F. A. (2012). Current status of national strategies for financial education: A comparative analysis and relevant practices.
- Hacioglu, U. (Ed.). (2019). Handbook of research on strategic fit and design in business ecosystems. IGI Global.
- Khan, I. U. (2022). How does culture influence digital banking? A comparative study based on the unified model. Technology in Society, 68, 101822.
- Khanna, T., & Palepu, K. G. (2010). Winning in emerging markets: A road map for strategy and execution. Harvard Business Press.
- Kuchciak, I., & Warwas, I. (2021). Designing a roadmap for human resource management in the banking 4.0. Journal of Risk and Financial Management, 14(12), 615.
- Mehdiabadi, A., Tabatabeinasab, M., Spulbar, C., Karbassi Yazdi, A., & Birau, R. (2020). Are we ready for the challenge of Banks 4.0? Designing a roadmap for banking systems in Industry

International Journal of Scientific Research in Engineering and Management (IJSREM)

Volume: 07 Issue: 09 | September - 2023

SIIF Rating: 8.176

ISSN: 2582-3930

- 4.0. International Journal of Financial Studies, 8(2), 32.
- Mondal, S. R., & Das, S. (2023). Human-Centric Digitalization for New Sustainable Development: An Explorative Study in Human Resource Management. In New Normal in Digital Enterprises: Strategies for Sustainable Development (pp. 247-269). Singapore: Springer Nature Singapore.
- Motohashi, K. (2015). Global business strategy: Multinational corporations venturing into emerging markets (p. 259). Springer Nature.
- Motohashi, K. (2015). Global business strategy: Multinational corporations venturing into emerging markets (p. 259). Springer Nature.
- Nicoletti, B. (2021). Banking 5.0: How Fintech Will Change Traditional Banks in the 'New Normal' Post Pandemic. Springer Nature.
- Park, Y., & Mithas, S. (2020). Organized Complexity of Digital Business Strategy: A Configurational Perspective. MIS quarterly, 44(1).
- Pramanik, H. S., Kirtania, M., & Pani, A. K. (2019).Essence of digital transformation—Manifestations at large financial from institutions North America. Future Generation Computer Systems, 95, 323-343.
- Pristiyono, P., Juliana, J., & Prayoga, Y.
 (2022). Measuring Customer Trust Through
 Digital Transformation Of Banking As A

- Competitive Advantage. Jurnal Ekonomi Bisnis dan Kewirausahaan, 11(2), 214-229.
- ❖ Prokopenko, O. V., Biloshkurska, N. V., Biloshkurskyi, M. V., & Omelyanenko, V. A. (2019). The role of banks in national innovation system: general strategical analytics. Financial and credit activity problems of theory and practice, 3(30), 26-35.
- ❖ Radosavljević, K. (2023). Digital transformation and risk mitigation in emerging insurance markets: A comparative analysis between China and Serbia. Oppor Chall. Sustain, 2(2), 104-115.
- ❖ Ramadhan, A. T., & Sudrajad, O. Y. (2022). A Comparative Study of Banking Financial Performance Before and After the Bank Digitalization in Indonesia. International Journal of Advanced Research in Economics and Finance, 4(3), 129-141.
- Schallmo, D., Williams, C. A., & Boardman. L. (2017).**Digital** transformation of business models—best practice, enablers. and roadmap. International journal of innovation management, 21(08), 1740014.
- ❖ Schmitt, M. G., & Gautam, T. (2016).

 Transformation of Banking Institutions:

 Comparing Germany and India. In The
 Palgrave Handbook of Managing

 Continuous Business Transformation (pp.
 151-171). London: Palgrave Macmillan

 UK.

International Journal of Scientific Research in Engineering and Management (IJSREM)

Volume: 07 Issue: 09 | September - 2023 SJIF Rating: 8.176 ISSN: 2582-3930

Singh, J. G. (2021). Accelerating Digital Transformation in the Banking Industry: A Comparative Study on Smart Digital Platforms (Doctoral dissertation, University of Bridgeport).

Unnithan, C., & Swatman, P. (2001). eBanking adaptation and dot. com viability: A comparison of Australian and Indian experiences in the banking sector.