

# Advancements in Text-to-Image Generation through Generative AI

Ananya Srivastava<sup>1</sup>, Anshika Gupta<sup>2</sup>, Khyati Srivastava<sup>3</sup>, Anjali Vishwakarma<sup>4</sup>

<sup>1,2,3,4</sup> Students, Department of Computer Science and Engineering, Babu Banarsi Das Northern India Institute of Technology

Mr Puneet Shukla

Assistant Professor, Computer Science and Engineering, Babu Banarsi Das Northern India Institute of Technology

## 1. Introduction

**Abstract:** Text-to-image generation, a fascinating intersection of natural language processing and computer vision, has witnessed remarkable progress in recent years. This research paper provides a comprehensive review of the state-of-the-art techniques, challenges, and applications in the field of text-to-image generation. The paper aims to analyze various approaches, discuss their strengths and limitations, and highlight potential directions for future research. Generative Artificial Intelligence (Generative AI) has revolutionized the fusion of textual information and visual content, giving rise to sophisticated Text-to-Image generators. In this context we will discuss dynamic landscape of Generative AI-driven text-to-image synthesis, exploring the state-of-the-art models, underlying architectures, and the impact of training strategies on the quality of generated images. The paper provides a comprehensive overview of Training strategies, encompassing dataset selection and fine-tuning approaches, are scrutinized for their impact on model performance. Common challenges, such as handling ambiguous textual descriptions and ensuring the avoidance of mode collapse, are addressed, offering insights into potential avenues for improvement. Training strategies, encompassing dataset selection and fine-tuning approaches, are scrutinized for their impact on model performance. Common challenges, such as handling ambiguous textual descriptions and ensuring the avoidance of mode collapse, are addressed, offering insights into potential avenues for improvement. Applications of Generative AI text-to-image generators are explored, ranging from content creation to virtual environment design, highlighting their versatility and real-world utility. Ethical considerations surrounding potential misuse, including the creation of deepfakes, are examined to foster a balanced understanding of the technology's societal implications. The research paper concludes with a forward-looking exploration of future directions in Generative AI text-to-image generation. Emphasizing the transformative potential of this technology, the paper envisions advancements in model architectures, training methodologies, and emerging applications, inviting researchers and practitioners to contribute to the ongoing evolution of this exciting field.

In the era of rapid technological advancement, the convergence of artificial intelligence (AI) and multimedia has given rise to transformative innovations. Among these, the synthesis of visual content from textual descriptions stands out as a captivating frontier, propelled by the prowess of Generative AI. Text-to-Image generation, a subfield at the intersection of natural language processing and computer vision, harnesses the creative potential of algorithms to translate textual information into vivid, realistic images.

This research paper embarks on a comprehensive exploration of Text-to-Image generation using Generative AI, aiming to unravel the intricacies of the underlying technologies, showcase recent advancements, and elucidate the broader implications of this groundbreaking fusion.

The ability to convert textual descriptions into visually coherent and contextually relevant images has far-reaching implications across diverse domains. From simplifying content creation workflows to facilitating enhanced communication for individuals with visual impairments, the impact of Text-to-Image generators is profound and multifaceted.

As we traverse through the intricate landscape of Text-to-Image generation, we will delve into the architectural intricacies that enable these generative models to decipher textual semantics and translate them into visually compelling images. Moreover, we will scrutinize the training strategies employed, investigating the role of datasets and transfer learning in refining the output quality.

Beyond the technical aspects, ethical considerations loom large. The potential for misuse, such as the creation of deepfakes, necessitates a nuanced examination of the societal implications accompanying the proliferation of this technology.

The transformative ability to convert textual descriptions into visually coherent and contextually relevant images holds

immense potential across diverse domains. From streamlining content creation workflows to facilitating improved communication for individuals with visual impairments, the impact of Text-to-Image generators spans a spectrum of applications.

As we navigate through the intricate landscape of Text-to-Image generation, we will delve into the architectural intricacies enabling generative models to decipher textual semantics and translate them into visually compelling images. Furthermore, we will scrutinize the training strategies employed, investigating the role of datasets and transfer learning in refining output quality.

It paves the way for future advancements. By illuminating the challenges, opportunities, and ethical dimensions, we aim to contribute to a deeper understanding of this dynamic field and inspire further research that aligns with the responsible development and deployment of these innovative technologies.

Beyond the technical facets, ethical considerations loom large. The potential for misuse, such as the creation of deepfakes, necessitates a nuanced examination of the societal implications accompanying the proliferation of this technology.

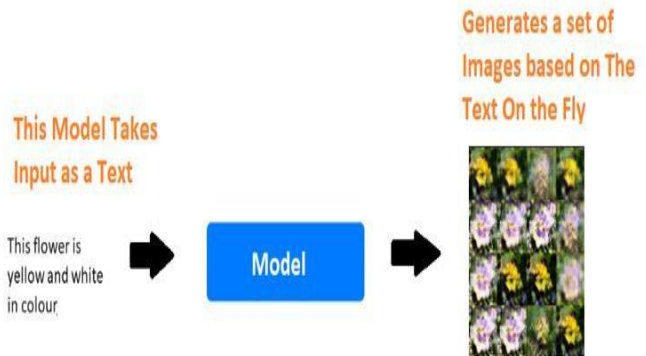
This research paper not only seeks to unveil the current state of Text-to-Image generation using Generative AI but also aims to lay the foundation for future advancements. By illuminating the challenges, opportunities, and ethical dimensions, we strive to contribute to a deeper understanding of this dynamic field, inspiring further research aligned with the responsible development and deployment of these innovative technologies.

## 2. Problem Statement

Generating Images from Text is a very difficult problem that can be approached by using Generative AI models and will be extremely useful for content creators wherein they can type a description and have the type of content generated automatically saving them a lot of money and work. Imagine Thinking about a Description and having to draw something that matches the description in a meaningful way. It's even a difficult task for humans but artificial intelligence can understand the underlying structure of the content and might be able to generate that automatically. There by eliminating the need of domain expertise.

One of the breakthroughs with Generative AI models is the ability to leverage different learning approaches,

including unsupervised or semi-supervised learning for training. This has given organizations the ability to more easily and quickly leverage a large amount of unlabeled data to create foundation models. In this problem we have used Hugging Face Diffusion model which is an

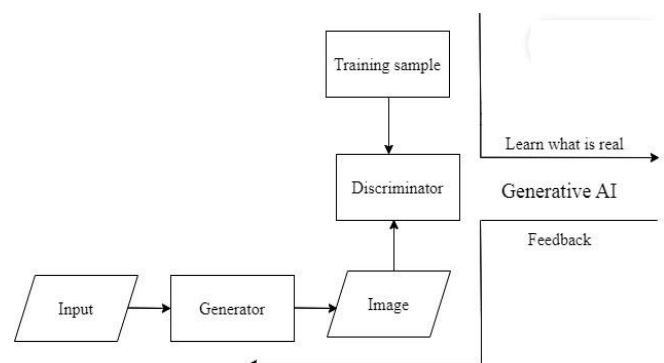


open source model to generate content.

## 3. Solution

We are developing a website that will be presented to the user. The user can access the website provided with and an option to input the text on clicking generate image, the request is processed in the backend in java and a resultant image is displayed. We can regenerate another image of the same text if required.

Creating a data flow diagram for a text-to-image generator involves breaking down the process into sequential steps. Below is a simplified flowchart representing the typical stages involved in a text-to-image generation system:



**1. Input Text:** Represents the textual description provided as input to the system.

**2. Generator :** After training, the system can generate

images based on new textual inputs. This step showcases the primary functionality of the text-to-

image generator. It creates an image from scratch from a text description. This text to image generator uses AI to understand your words and convert them to a unique image each time.

**3. Output Image:** Represents the generated image produced by the system in response to the input text.

**4. Training samples:** Involves extracting relevant features from the preprocessed text. This could include semantic embeddings or other representations that capture the meaning of the text.

**5. Discriminator:** It tries to distinguish real data from the data created by the generator. It could use any network architecture appropriate to the type of data it's classifying.

**6. Generative AI:** Represents the validation phase where the model's performance is assessed on a separate dataset to ensure generalization and prevent over fitting. Involves any additional steps or enhancements applied to the generated image to improve its quality or adhere to specific requirements.

**7. Feedback:** Throughout the AI system's development lifecycle, feedback mechanisms are essential to ensuring that the systems adjust to changing conditions, increase accuracy, and achieve the desired outcomes. Good feedback loops help AI models continue to learn and develop, which over time strengthens and increases their dependability.

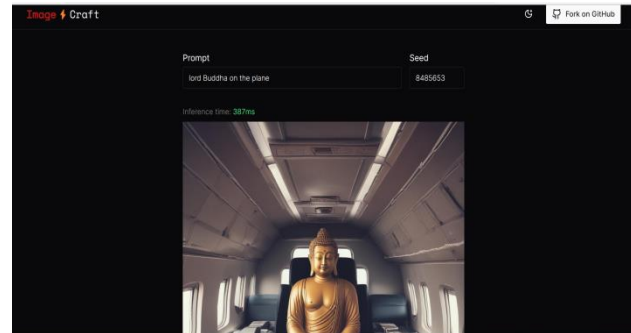
It's important to note that the actual implementation of a text-to-image generator can be complex, involving careful consideration of the dataset used for training. This flowchart provides a high-level overview of the key steps in the process, and the specifics may vary depending on the architecture and techniques employed in a particular system.

#### 4. Test cases

Test Case 1:

Test Input: Provide a sample input text input that represents a specific scenario or content

For instance: "Lord Buddha on the plane".

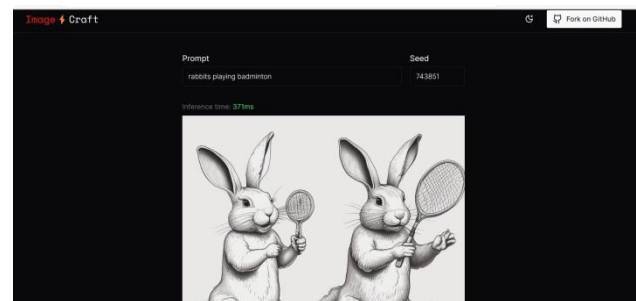


Expected Output: Describe the expected characteristics according to the text provided. This could include details like color scheme, and overall composition.

Test Case 2:

Generate an image from a given text input using Text to Image Generator.

Test Input: Rabbits playing badminton



Expected Output: An adorable image of rabbits playing badminton.

This example provides an image that you can use based on your unique requirements from text to image generator. If user wants to access multiple options they can regenerate another image using the same text.

#### 5. Technology used

When building a generative AI project, the technology used refers to the specialized tools and frameworks for developing AI models that can create new content, such as text, images, or music, based on patterns learned from existing data. This includes libraries like TensorFlow or PyTorch for deep learning, along with specific algorithms like GANs (Generative Adversarial Networks) or RNNs (Recurrent Neural Networks). The choice of technology is crucial for training models that can generate realistic and coherent outputs.

## 5.1 Generative AI

Generative AI is a kind of artificial intelligence technology that can provide various types of content, that is, text, image, audio, etc. The recent on dit around generative AI has been inspired by the simplicity of new user interfaces for creating high-quality text, graphics and videos in a fraction of seconds.

It is think up to generate new data or content based on patterns it has learned from a given collection of data. In lieu of simply recognizing patterns or making predictions like many other AI models, generative models have the ability to create entirely new examples that bore resemblance to the training data.

## 5.2 NLP (Natural Language Processing)

Natural Language Processing (NLP) is a field of artificial intelligence (AI) that focuses on the interaction between computers and human language. The goal of NLP is to enable machines to understand, interpret, and generate human language in a way that is both meaningful and contextually relevant. NLP involves a range of tasks and challenges associated with processing natural language, which is the way humans communicate, both in written and spoken forms. NLP involves complex challenges due to the inherent ambiguity, variability, and richness of human language. Advances in deep learning, particularly with the development of transformer-based models like GPT and BERT, have significantly improved the performance of NLP systems.

NLP applications are diverse and have widespread use in areas such as search engines, voice assistants, chatbots, sentiment analysis, language translation, and many others. Researchers continue to explore and develop new techniques to enhance the capabilities of natural language processing systems.

---

## 6. Tools used

Building a generative AI project with an API key involves using several key tools and technologies. Firstly, you would need a deep learning framework such as TensorFlow or PyTorch for developing and training the AI model. Next, you might use cloud services like Google Cloud Platform or AWS to host and deploy your model. Additionally, you may utilize specialized APIs for tasks like natural language processing (NLP) or image recognition, depending on your project's requirements. The API key is used to authenticate your requests to these APIs, ensuring secure access to their functionalities for your AI project.

## 6.1 API (Application Programming Interface)

An API, or Application Programming Interface, is a set of rules, protocols, and tools that allows different software applications to communicate and interact with each other. It defines the methods and data formats that developers can use to request and exchange information between their applications and another service or system.

APIs enable different software systems to connect and share data, allowing them to work together seamlessly. APIs are essential for software development, as they provide developers with a way to access the functionality of libraries, frameworks, or services. This allows developers to focus on building their applications without having to re-implement common features. APIs are often used for automating tasks, such as sending

notifications, updating data, or performing repetitive operations.

### 6.1.1 API Key

An API key is a unique identifier used to authenticate and authorize access to an API (Application Programming Interface). It serves as a form of security mechanism to control access to the resources and functionality provided by an API. When a developer or user wants to access an API, they typically need to include their API key in the API request.

API keys are used as a means of authentication, verifying the identity of the requester. By including the API key in the request, the API server can verify that the requester is authorized to access the API. API keys can also be used to track the usage of the API, providing insights into how it is being used by developers and applications. This information can be valuable for monitoring performance, identifying trends, and making informed decisions about API improvements.

---

## 7. Languages used

The choice of programming languages used while building a project is crucial for several reasons. Firstly, different languages have different strengths and weaknesses, so selecting the right language can significantly impact the project's performance, scalability, and maintainability. For example, a project requiring high-performance computations might benefit from languages like Javascript or Typescript, while a web application might be better suited for languages like



JavaScript or Python.

Secondly, the availability of libraries, frameworks, and tools for a particular language can greatly simplify development tasks and accelerate the project timeline. A language with a vibrant community and strong ecosystem can provide valuable resources and support to developers.

Lastly, the skill set of the development team should also be considered. Using languages that developers are familiar with can enhance productivity and reduce the learning curve, leading to a more efficient development process.

### 7.1 HTML (Hypertext Markup Language)

HTML (Hypertext Markup Language) is the standard markup language used to create and structure content on web pages. It defines the structure and semantics of the content, including text, images, links, forms, and

other elements displayed in a web browser.

HTML elements can have attributes that provide additional information about the element or modify its behavior. Attributes are added to the opening tag and typically consist of a name and a value, separated by an equal sign. HTML provides semantic elements that convey the meaning or purpose of the content they contain. Semantic markup helps improve accessibility, search engine optimization (SEO), and overall understanding of the document's structure.

### 7.2 CSS (Cascading Style Sheet)

Cascading Style Sheets is a stylesheet language used to describe the presentation of a document written in HTML or XML (Including XML dialects such as SVG, MathML, or XHTML).

CSS is among the core languages of the Open Web and is standardized across web browsers according to W3C specifications. Previously the development of various parts of CSS specification was done synchronously, which allowed the versioning of the latest recommendations. you might have heard about CSS1, CSS 2.1, or even CSS3. There will never be a CSS3 or a CSS4; everything is now CSS without a version number.

### 7.3 Javascript

JavaScript is a lightweight, interpreted programming

language. It is designed for creating network-centric applications. It is complementary to and integrated with Java. JavaScript is very easy to implement because it is integrated with HTML. It is open and cross-platform. JavaScript is the most popular programming language in the world and that makes it a programmer's great choice.

JavaScript helps you create a really beautiful and crazy-fast website. You can develop your website with a console-like look and feel and give your users the best Graphical User Experience. Once you learn JavaScript, it helps you develop great front-end as well as back-end software using different JavaScript-based frameworks like jQuery, NodesJS, etc.

### 7.4 Typescript

TypeScript is an open-source programming language developed and maintained by Microsoft. It is a superset of JavaScript, meaning that any valid JavaScript code is also valid TypeScript code. TypeScript extends JavaScript by adding optional static typing, which enables developers to catch errors early in the development process and write more robust and maintainable code.

TypeScript comes with a rich set of tools and

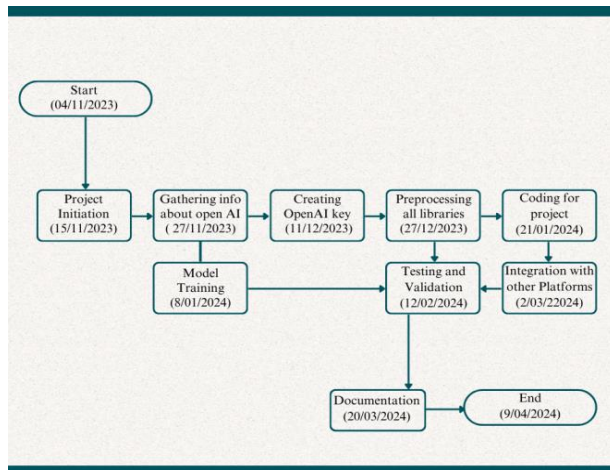
integration to enhance the development experience. It includes a compiler (tsc) that transpiles TypeScript code into plain JavaScript, allowing it to run in any browser or JavaScript runtime.

---

## 8. PERT (Program Evaluation Review Technique)

A PERT diagram, short for Program Evaluation Review Technique, is a project management tool used to plan, schedule, and coordinate tasks within a project. Developed in the late 1950s by the United States Navy, PERT has since become a widely adopted method in various industries due to its effectiveness in managing complex projects.

At its core, a PERT diagram is a graphical representation of a project's tasks and their dependencies, designed to help project managers visualize the sequence of activities and estimate the time required to complete them. The diagram consists of nodes, representing project tasks, and arrows, indicating the flow and dependencies between tasks.



## 9. Platform used

In IT, a platform is any hardware or software used to host an application or service. An application platform, for example, consists of hardware, an operating system (OS), and coordinating programs that use the instruction set for a particular processor or microprocessor. In this case, the platform creates a foundation that ensures object code executes successfully.

When building a project, the platform refers to the underlying technology or environment on which the project is developed, deployed, and run. The platform choice can have a significant impact on the project's

performance, scalability, and compatibility. The platform also influences how the project is deployed and maintained, so it's important to carefully consider the platform choice based on the project's requirements and objectives.

### 9.1 VS Code

Visual Studio Code (VS Code) is a lightweight, open-source code editor developed by Microsoft. It supports a wide range of programming languages and features a rich set of tools for code editing, debugging, and version control. VS Code's user-friendly interface and customizable layout make it popular among developers of all skill levels.. With its fast performance and cross-platform compatibility, VS Code has become one of the most popular code editors in the software development community.

One of the key strengths of VS Code is its extensive customization options. It supports a wide range of

programming languages through extensions, allowing developers to tailor the editor to their specific needs. VS Code also offers built-in Git integration, making version control seamless.

### 9.2 Node JS

Node.js is a powerful, open-source, server-side runtime environment built on Chrome's V8 JavaScript engine. It allows developers to run JavaScript code outside of a web browser, making it ideal for building scalable, real-time applications. One of Node.js's key features is its event-driven, non-blocking I/O model, which enables it to handle a large number of concurrent connections efficiently.

Node.js has a rich ecosystem of libraries and frameworks, such as Express.js, which simplifies the process of building web applications. Its package manager, npm, is one of the largest software registries, providing access to a wealth of reusable code packages. Overall, Node.js has revolutionized server-side development, empowering developers to create fast, scalable network applications with JavaScript.

## 10. Benefits

1. Save time and effort: They can quickly create detailed and realistic images in a fraction of the time compared to traditional image creation.
2. Cost-effective: AI image generators provide a more cost-efficient solution than manually creating images from scratch or searching through stock images. It helps save both time and money.
3. Better visual content: They allow users to generate images that accurately capture the desired emotion, style, and design.
4. Offers customization: AI image generators can offer customization options to create images tailored to your needs.
5. High-quality images: Advanced AI image generators can produce images of high quality that are visually pleasing and can be used for professional-grade projects.
6. They automate the process of optimizing images for various platforms, including web, mobile, and print.

## 11. Future Scope

1. Enhanced Realism and Detail: Continued advancements in generative models may result in text-to-image generators producing images with even greater realism, finer details, and improved visual quality.

2. Dynamic and Interactive Generation: Development of systems that allow users to interactively modify and refine generated images in real-time, fostering a dynamic and collaborative creative process between users and AI.

3. Customization and Personalization: Improved customization options, allowing users to specify and control various aspects of the generated images, such as style, color schemes, and visual elements, to better align with their preferences and requirements.

4. Applications in Virtual and Augmented Reality: Integration of text-to-image generation in virtual and augmented reality applications, creating realistic virtual environments, objects, or scenes based on textual descriptions.

5. AI-Generated Stock Imagery: The emergence of AI-generated stock imagery for use in marketing, advertising, and other creative industries, providing a cost-effective and efficient alternative to traditional stock photos.

6. Advancement in Hardware and Efficiency: Progress in hardware capabilities, including specialized accelerators and more efficient algorithms, leading to faster and more energy-efficient text-to-image generation.

## 12. Conclusion

In conclusion, this research paper dig into the rapidly evolving realm of text-to-image generation, an interdisciplinary field that elaborate of natural language processing and computer vision. The review meticulously navigates through the state-of-the-art techniques, challenges, and applications, offering a panoramic view of the landscape shaped by Generative Artificial Intelligence (Generative AI). The synergy of textual information and visual content has led to the emergence of sophisticated Text-to-Image generators, marking a revolutionary leap in the capabilities of AI systems.

Throughout the paper, a detailed analysis of various approaches reveals both the strengths and limitations inherent in current models. The exploration of underlying architectures, coupled with an investigation into the impact of diverse training strategies on image quality, provides a nuanced understanding of the dynamic

landscape. The comprehensive overview of training strategies encompasses critical aspects such as dataset selection and fine-tuning approaches, unraveling their profound influence on model performance.

Addressing common challenges, including the nuanced interpretation of ambiguous textual descriptions and the imperative need to prevent mode collapse, the paper not only highlights existing hurdles but also proposes insightful directions for future research and improvement. By synthesizing knowledge from the forefront of Generative AI-driven text-to-image synthesis, this review serves as a valuable resource for researchers and practitioners, fostering a deeper understanding of the current state and guiding the trajectory of innovation in this captivating intersection of artificial intelligence.

---

## 13. References

1. <https://fal.ai/>
2. <https://www.canva.com/design/DAF1Sd2zmY/-4ZZzK3a2TOIjKjSQLz96g/edit>
3. <https://www.youtube.com/watch?v=9-3QtP1ky9E&t=29s>
4. <https://github.com/ChatTeach/Fastest-Text-to-Image-Generator>
5. <https://nodejs.org/en/download>
6. T. Che, Y. Li, A. P. Jacob, Y. Bengio, and W. Li. Mode regularized generative adversarial networks. In ICLR, 2017.
7. C. Doersch. Tutorial on variational autoencoders. arXiv: 1606.05908, 2016.
8. E. L. Denton, S. Chintala, A. Szlam, and R. Fergus. Deep generative image models using a laplacian pyramid of adversarial networks. In NIPS, 2015.
9. J. Gauthier. Conditional generative adversarial networks for convolutional face generation. Technical report, 2015.
10. J. Goodfellow, J. Pouget-Abadie, M. Mirza, B. Xu, D. Warde-Farley, S. Ozair, A. C. Courville, and Y. Bengio. Generative adversarial nets. In NIPS, 2014.
11. K. He, X. Zhang, S. Ren, and J. Sun. Deep

residual learning for image recognition. In CVPR, 2016.

12. X. Chen, Y. Duan, R. Houthoofd, J. Schulman, I. Sutskever, and P. Abbeel. Infogan: Interpretable representation learning by information maximizing generative adversarial nets. In NIPS, 2016.

---