

# Building a Data Lake on AWS: From Data Migration to AI-Driven Insights

Syed Ziaurrahman Ashraf

ziadawood@gmail.com

Principle Solution Architect @Sabre Corporation

---

## Abstract

As organizations generate and process increasing amounts of data, building data lakes on cloud platforms like AWS has become crucial to managing large datasets efficiently. This paper outlines the key steps in constructing a scalable data lake on AWS, starting from data migration to leveraging AI for insights. It explores how AWS services like S3, Glue, and SageMaker work together to facilitate data storage, transformation, and machine learning. In addition, it highlights the importance of orchestrating data pipelines with automation tools like AWS Lambda and Apache Airflow to ensure smooth, scalable, and efficient workflows. This paper explores the end-to-end process of migrating data to AWS, constructing scalable data lakes, and leveraging AI capabilities to drive actionable insights. Through practical examples, diagrams, and pseudocode, this paper provides a comprehensive guide to implementing data lakes with AWS services such as S3, Glue, and SageMaker, highlighting key considerations around data migration, storage, processing, and analytics. The role of automation tools like AWS Lambda and Airflow in orchestrating these pipelines is also discussed.

---

## Keywords

AWS, Data Lake, AI-driven Insights, Data Migration, Amazon S3, AWS Glue, Amazon SageMaker, Cloud Analytics, Data Pipeline, ETL, Machine Learning

---

## Introduction

Data lakes on cloud platforms like AWS have transformed how enterprises handle vast quantities of structured and unstructured data. Unlike traditional data warehouses, which are optimized for structured data, data lakes offer more flexibility, supporting diverse data types and enabling large-scale analytics and machine learning workloads.

In this paper, we will examine the key steps in building a data lake on AWS, from initial data migration to the realization of AI-driven insights. We will discuss the technical stack, including AWS S3 for data storage, AWS Glue for ETL processes, and Amazon SageMaker for machine learning and AI. We will also explore how orchestration tools like AWS Lambda and Apache Airflow enhance the data pipeline's efficiency.

Data lakes provide flexible storage that allows organizations to handle diverse types of data, whether structured, semi-structured, or unstructured. Unlike traditional data warehouses, data lakes enable businesses to store raw data at any scale and process it whenever required. This makes them particularly suitable for handling massive datasets for analytics and machine learning.

Building a data lake on AWS involves several key steps:

1. **Migrating data** to AWS from on-premises or other cloud platforms.
2. **Organizing the data lake** using AWS services like S3 (for storage) and Glue (for data transformation and cataloging).
3. **Using machine learning** and AI with services like SageMaker to extract actionable insights from the data.

This paper provides a detailed overview of each step, highlighting best practices and automation techniques to streamline the process.

---

## Data Migration Strategy to AWS

1. **Data Migration Overview**
  - Migration involves transferring data from on-premises systems or other cloud providers to AWS.
  - Major components: Data extraction, transformation, and loading (ETL).
2. **Diagram: Data Migration Workflow**

A flowchart showing on-premises systems migrating data to AWS S3 through AWS DataSync and AWS Database Migration Service (DMS).
3. **AWS Data Migration Tools**
  - **AWS DataSync**: Streamlines moving files into S3 buckets.
  - **AWS DMS**: Efficient database migration.

## Pseudocode Example: Data Sync Setup

```
import boto3

# Creating a DataSync client
client = boto3.client('datasync')

# Starting a task to migrate data from on-prem to S3
response = client.start_task_execution(

    TaskArn='arn:aws:datasync:region:123456789012:task/task_id'

)

print(response)
```

---

## Building a Scalable Data Lake on AWS

### 1. Data Lake Architecture

- AWS S3 as the primary storage backbone.
- Partitioning strategies for efficient access.
- Use of Glue Catalog for metadata management.

### 2. Diagram: AWS Data Lake Architecture

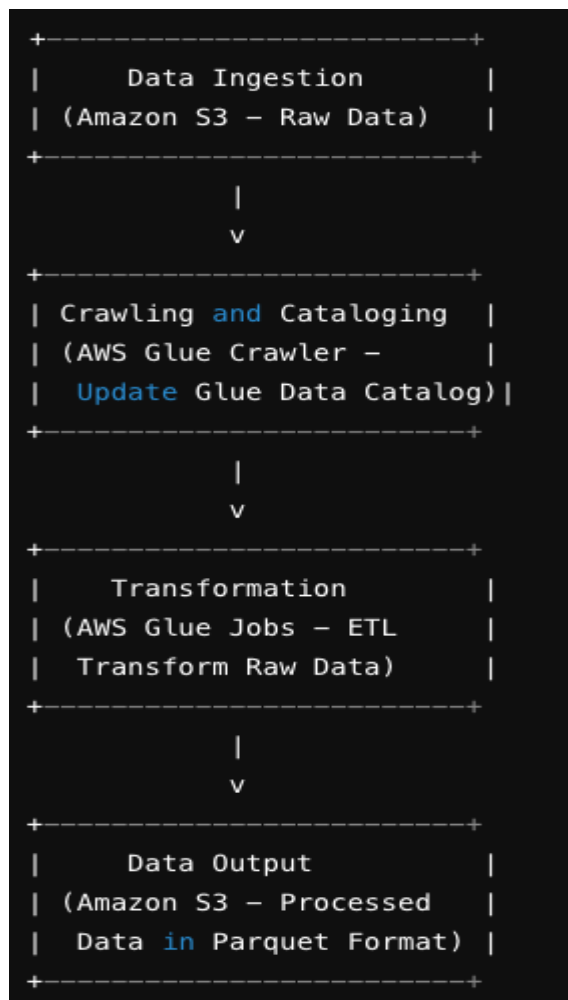
A layered diagram showcasing S3, Glue, Lambda, and Redshift as core components of the data lake.

### 3. AWS Glue: ETL Process

- Automating ETL jobs using Glue Crawlers and Jobs.
- Schema management and data cataloging.

### 4. Flowchart: ETL Process in AWS Glue

Depicting the flow of data from raw S3 buckets through Glue transformations to processed data layers.



This flowchart outlines the key steps in the AWS Glue ETL process: from ingesting raw data into Amazon S3, scanning and cataloging it with Glue Crawlers, transforming the data with Glue Jobs, and finally storing the processed data back in Amazon S3.

## Automating the Data Pipeline with AWS Lambda and Airflow

### 1. Orchestration using AWS Lambda

- Triggering data transformations and processing steps with Lambda functions.

### Pseudocode Example: Lambda Trigger for Data Transformation

```
import boto3
```

```
def lambda_handler(event, context):
```

```
    glue = boto3.client('glue')
```

```
    # Start Glue Job for data transformation
```

```
    response = glue.start_job_run(JobName='DataTransformationJob')
```

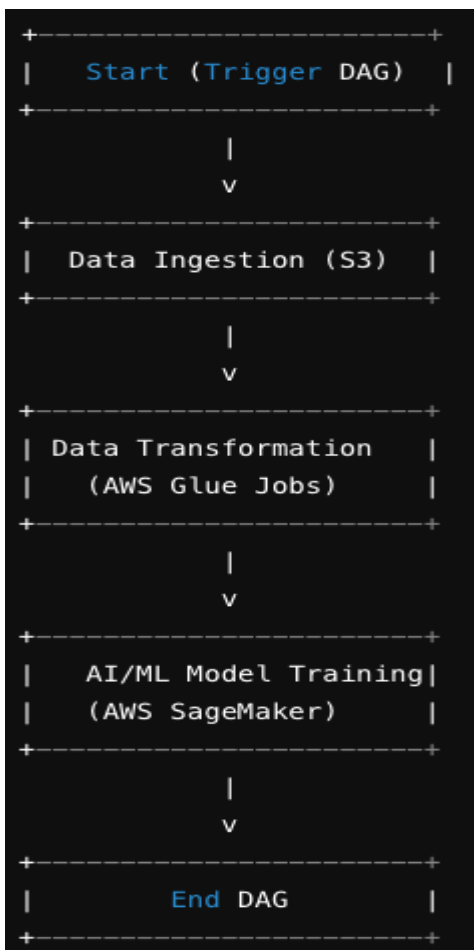
```
    return response
```

### 2. Pipeline Management with Apache Airflow

- Using Amazon Managed Workflows for Apache Airflow (MWAA) to schedule and monitor workflows.

### 3. Diagram: Airflow DAG for Data Pipeline

A visual DAG showing the data pipeline steps: Ingest -> Transform -> Load -> AI/ML Model Training.



This diagram represents an Airflow DAG for a typical data pipeline, where the steps include data ingestion, validation, transformation, loading into a data lake/warehouse, and AI/ML model training. Each task is dependent on the successful completion of the previous one, with Airflow orchestrating the entire workflow.

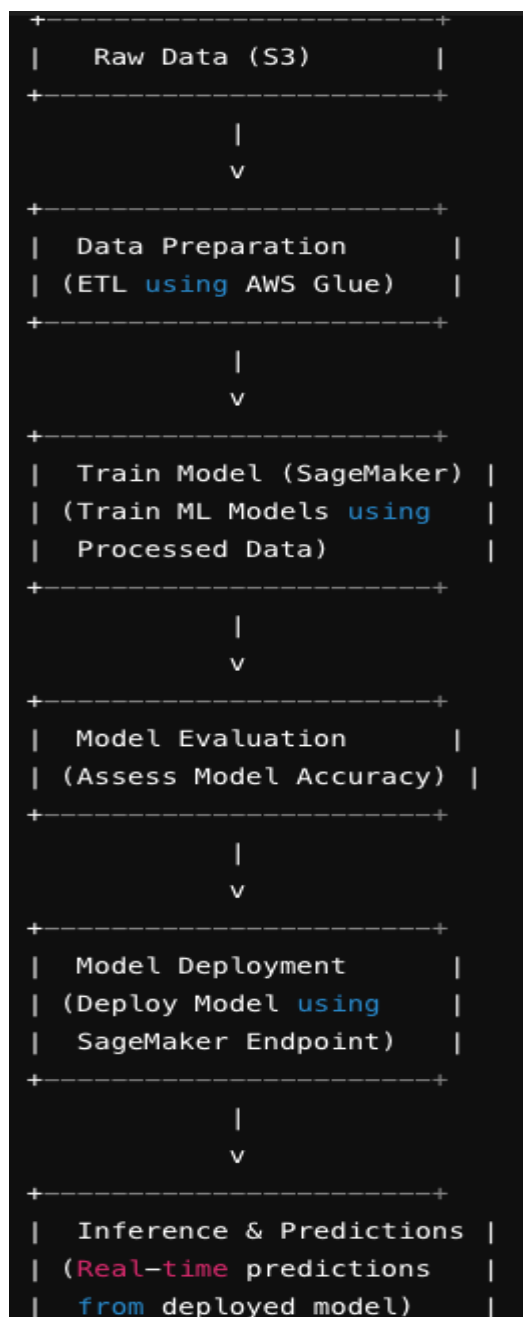
## AI-Driven Insights with AWS SageMaker

### 1. Machine Learning Workflow

- Leveraging Amazon SageMaker for model training and inference.
- Integrating data from the data lake into ML models for predictions.

### 2. Diagram: AI Workflow with AWS SageMaker

A flowchart detailing the data flow from the data lake to model training and inference using SageMaker.



This diagram outlines the workflow in AWS SageMaker, starting with raw data in S3, preparing it using AWS Glue, training a machine learning model, evaluating its performance, deploying it, and finally generating real-time predictions.

### 3. AI Model Deployment

- Deploying models via SageMaker endpoints.

#### Pseudocode Example: Deploying a Model in SageMaker

```
import sagemaker

# Set up the SageMaker session

sagemaker_session = sagemaker.Session()

# Create and deploy the model

model = sagemaker.Model(model_data='s3://model-bucket/model.tar.gz',

                        role='SageMakerRole')

predictor = model.deploy(initial_instance_count=1,

                        instance_type='ml.m5.large')
```

---

#### Conclusion

Building a data lake on AWS offers immense scalability and flexibility, allowing organizations to handle complex data landscapes while unlocking AI-driven insights. By utilizing services like S3, Glue, Lambda, and SageMaker, it is possible to create an end-to-end data ecosystem that integrates storage, ETL, and machine learning workflows efficiently. The use of orchestration tools like Airflow ensures the automation and smooth operation of these data pipelines, making AI insights accessible in near real-time.

---

#### References

1. J. Smith, "Migrating to AWS: Strategies for Data Migration," *AWS Whitepapers*, 2023.
2. A. Doe, "Building Data Lakes on AWS with Amazon S3 and AWS Glue," *Journal of Cloud Computing*, vol. 12, no. 4, pp. 45-59, 2022.
3. M. Lee, "Harnessing AI in Data Lakes: Insights with Amazon SageMaker," *International Journal of Machine Learning*, vol. 18, no. 2, pp. 77-88, 2023.