# Volume: 06 Issue: 07 | July - 2022

# CAMOUFLAGED OBJECT DETECTION

<sup>1</sup> ABILASH R, <sup>2</sup>AMOS R

<sup>1</sup>Student, Department of Master Computer Application, Maharaja Institute of Technology, Mysore, Karnataka, India

<sup>2</sup>Assistant Professor, Department of Master Computer Application, Maharaja Institute of Technology, Mysore, Karnataka, India

\_\_\_\_\_\*\*\*\_\_\_\_

# **ABSTRACT**

Camouflage is an attempt to conceal the texture of a foreground object into the background image frame texture. Camouflaged Object Detection method is basically used to detect foreground objects hidden in the background image Here presenting a comprehensive study on a new task named camouflaged object detection (COD), which aims to identify objects that are "seamlessly" embedded in their surroundings. The high intrinsic similarities between the target object and the background make COD far more challenging than the traditional object detection task. To address this issue, we elaborately collect a novel dataset, called COD10K, which comprises 10,000 images covering cam camouflaged objects in various natural scenes, over 78 object categories.

#### 1. INTRODUCTION

The word "camouflage" comes from the French word "camoufler," which in English means "to conceal." The process of disguising the foreground to look like a backdrop is known as camouflage. Applying hiding and obscurity to an object's natural hue or to artificially camouflaged images is known as camouflage.

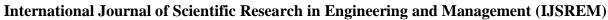
Camouflaged Object Detection is use to reveal the target object from its background.

There are two types of camouflaged objects: those that are camouflaged naturally, like animals or insects that hide from predators, and those that are artificially camouflaged, like soldiers and weapons that are covered in synthetic texture patterns. Prior adopting camouflaged textures via the colorization of clothing or cover, these objects first evaluate their surroundings. Both kinds of camouflaged objects are challenging to spot in pictures.

# 2. EXISTING AND PROPOSED **SYSTEM**

This section includes tips for optimizing the efficiency of the intended system and briefly explains the present system, its flaws and restrictions.

© 2022, IJSREM | www.ijsrem.com DOI: 10.55041/IJSREM15880 Page 1



**Impact Factor: 7.185** 



Volume: 06 Issue: 07 | July - 2022

# **EXISTING SYSTEM:**

As a result, it is challenging to find and segment camouflaged objects autonomously, and discriminative traits are not important because we must overlook objects that capture our attention. Although it is technically challenging, locating camouflaged items is helpful in a number of realworld applications, including surveillance systems and search-and-rescue operations. Various object detection methods proposed by different authors are included in the existing system. Detecting objects in a video feed or an image is very useful for a variety of research purposes. The researchers have developed a variety of technologies for object detection by employing various algorithms such as RNN, FRCNN, and others. However, these methods fail to detect camouflaged objects in images. Because the object has completely merged with the background, simple object detection methods find it extremely difficult to detect it.

LIMITATIONS OF EXISTING SYSTEM

- There is no accuracy in object detection in the current system.
- The error rate in object detection is very high.
- This system necessitates a unique approach

#### PROPOSED SYSTEM:

We have included object detection in the proposed system that is capable of detecting camouflaged objects in the input data. We begin by collecting datasets from data repositories, and after that, we train our prediction model for object detection. When we first load the input data into the system, the system will pre-process the image data and remove the noise. The Search Identification Network has been introduced here to detect camouflaged objects

ISSN: 2582-3930

#### ADVATAGES OF PROPOSED SYSTEM

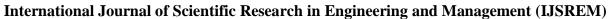
- Can be used to detect both normal and camouflaged objects.
- Provides accurate results.
- This project in this area has been making great progress in many directions. There are numerous applications for object detection

# 3. TOOLS AND TECHNOLOGY

# **PYTHON**

A high-level, interpreted general-purpose programming language is called Python. Guido van Rossum's design philosophy for Python, which was introduced in 1991, places a strong emphasis on the readability of the code by utilizing a lot of whitespaces. Its language constructs and object oriented methodology are meant to help programmers write understandable, logical code for both small- and large-scale projects. Dynamic typing is used in Python., and garbage is collected. Functional, procedural, and objectoriented programming are just a few of the programming paradigms it is compatible with. Python is known as a "batteries included" language because of its vast standard library.

© 2022, IJSREM | <u>www.ijsrem.com</u> DOI: 10.55041/IJSREM15880 | Page 2



**Impact Factor: 7.185** 



Volume: 06 Issue: 07 | July - 2022

# **OpenCV**

A library of programming functions called OpenCV (Open-source Computer Vision) is primarily designed for real-time computer vision. It was initially created by Intel and later supported by Itseez and Willow Garage (which was later acquired by Intel). BSD's open-source licence is used., the library is free to use and cross-platform. According to a specified list of supported layers, Several deep learning models from TensorFlow, Torch, and PyTorch are supported by OpenCV with little effort and programming.

#### **Tensorflow**

An open-source, cost-free software library called TensorFlow is used for differentiable programming and data flow across a variety of tasks. Applications for neural networks in machine learning also use this symbolic math library. Both research and production are done on it by Google.

The TensorFlow APIs are organized hierarchically, with low-level APIs acting as a foundation for higher-level APIs. The low-level APIs are used by machine learning researchers to build and test new machine learning algorithms. You will define, train, and make predictions using machine learning models in this course using the high-level API tf.keras. The TensorFlow version of the open-source Keras API is called tf.keras.

#### **Pandas**

The most frequently used open source Python package for data science, data analysis, and machine learning tasks is called Pandas. It is constructed on top of Numpy, a different package that supports multi-dimensional arrays. In the Python ecosystem, Pandas, one of the most widely used data wrangling packages, integrates well with a variety of other data science modules. Pandas is typically available in all Python distributions, from those that come with your operating system to those sold by outside vendors like Active State's Active Python.

ISSN: 2582-3930

# **NumPy**

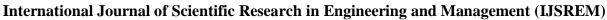
Large, multi-dimensional arrays and matrices are supported by NumPy, a library for the Python programming language, along with a substantial number of high-level mathematical operations that can be performed on these arrays. Jim Hugunin originally developed Numeric, the predecessor to NumPy, with assistance from a number of other programmers. Travis Oliphant developed NumPy in 2005 by heavily altering Numeric to incorporate features of the rival Numarray. Numerous people have contributed to the open-source programme NumPy.

# 4. METHODOLOGY

# **Convolutional Neural Network**

In the past few decades, Deep Learning has proved to be a very powerful tool because of its ability to handle large amounts of data. The interest to use hidden layers has surpassed traditional techniques, especially in pattern recognition. One of the most popular deep neural networks is Convolutional Neural network in an exam, students may find this article to be both highly informative and engaging. So, it's crucial to have a conversation about it.

© 2022, IJSREM | www.ijsrem.com DOI: 10.55041/IJSREM15880 | Page 3





CNN's were first developed and used around the 1980s. The most that a CNN could do at that time was recognize handwritten digits. It was mostly used in the postal sectors to read zip codes, pin codes, etc. The important thing to remember about any deep learning model is that it requires a large amount of data to train and also requires a lot of computing resources. This was a major drawback for CNNs at that period and hence CNNs were only limited to the postal sectors, and it failed to enter the world of machine learning average but also the worst difficulty, where n represents the number of elements.

Convolutional neural networks are composed of multiple layers of artificial neurons. Artificial neurons, a rough imitation of their biological counterparts, are mathematical functions that calculate the weighted sum of multiple inputs and outputs an activation value. When you input an image in a ConvNet, each layer generates several activation functions that are passed on to the next layer. The first layer usually extracts basic features such as horizontal or diagonal edges. This output is passed on to the next layer which detects more complex features such as corners or combinational edges. As we move deeper into the network it can identify even more complex features such as objects, faces, etc.

There are four types of layers for a convolutional neural network: the convolutional layer, the pooling layer, and the fully connected layer.

# The convolutional layer

The convolutional layer is the key component of convolutional neural networks and is always at least their first layer. Its purpose is to detect the presence of a set of features in the images received as input. This is done by convolution filtering: the principle is to "drag" a window representing the feature on the image and to calculate the convolution product between the feature and each portion of the scanned image. A feature is then seen as a filter: the two terms are equivalent in this context

ISSN: 2582-3930

# The pooling layer

This type of layer is often placed between two layers of convolution: it receives several feature maps and applies the pooling operation to each of them. The pooling operation consists in reducing the size of the images while preserving their important characteristics

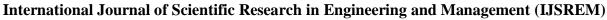
# Fully connected layer

The fully-connected layer is always the last layer of a neural network, convolutional or not — so it is not characteristic of a CNN. This type of layer receives an input vector and produces a new output vector. To do this, it applies a linear combination and then possibly an activation function to the input values received.

# 5. CONCLUSION

A deep learning algorithm-based camouflage object detection approach is proposed. The results of training and testing show that the model can detect and observe objects with varying degrees of camouflage efficiently. We introduced two new tasks for camouflaged object detection, namely camouflaged object discriminative

© 2022, IJSREM | www.ijsrem.com DOI: 10.55041/IJSREM15880 | Page 4



**Impact Factor: 7.185** 

ISSN: 2582-3930



Volume: 06 Issue: 07 | July - 2022

region localization and camouflaged object ranking, along with the relabeled corresponding datasets. The former aims to find the discriminative regions that make

the camouflaged object detectable, and the latter tries to

explain the level of camouflage,.

# 6. FUTURE ENHANCEMENTS

- Moving forward, I intend to investigate other low-level patterns including texture, gradient, and colour information.
- Medical Image Segmentation: Polyps might be automatically segmented using a medical image segmentation method if it has a CDS trained for such items

•

# 7. BIBLIOGRAPHY

- https://www.sciencedirect.com/science/article/pii/S2212667813000531
- <a href="https://www.sciencedirect.com/science/article/abs/pii/S0262885621001888">https://www.sciencedirect.com/science/article/abs/pii/S0262885621001888</a>
- https://ieeexplore.ieee.org/abstract/docume nt/8336933
- https://arxiv.org/abs/2205.11333
- https://www.sciencedirect.com/science/ article/pii/S2212667813000531

© 2022, IJSREM | www.ijsrem.com | DOI: 10.55041/IJSREM15880 | Page 5