

Chatbot Architecture based on NLP Techniques

Neha Kale¹, Vrushali Dharmale²

¹ AI&DS Department Datta Meghe College of Engineering Navi-Mumbai, India

² AI&DS Department Datta Meghe College of Engineering Navi-Mumbai, India

Abstract - Chatbots have emerged as a prominent technological innovation with a profound impact on various aspects of human life, including customer service, communication, and automation. This abstract provides an overview of the evolution, functionalities, and implications of chatbots in contemporary The potential of chatbots goes beyond commercial applications. They are being used in education to provide personalized learning experiences and in mental health support, offering immediate responses to those in need. In the workplace, chatbots can streamline administrative tasks, manage appointments, and assist with onboarding processes. Their adaptability and scalability have made them a valuable asset in various industries. The continued development of chatbot technology and a thoughtful approach to their use are essential for maximizing their benefits while mitigating potential drawbacks in the rapidly changing landscape of artificial intelligence and human-computer interaction.

Key Words: Chatbot, NLP ,AI, Seq2Seq architecture, RNN-based models

1.INTRODUCTION

Developing chatbots can be a highly motivating endeavor for various reasons. Chatbots provide solutions to real-world problems by automating tasks, offering information, and assisting users. The satisfaction of solving problems and making people lives easier can be a significant motivator. Chatbot development allows you to work at the forefront of technology. You can harness the power of artificial intelligence, natural language processing, and machine learning to create innovative solutions. Chatbots can significantly increase operational efficiency for businesses. They can handle routine tasks, freeing up human employees to focus on more complex and valuable work. Learning current with the latest developments in AI and NLP, and you can gain expertise in programming, data analysis, and software development. User Impact: Chatbots can have a direct and positive impact on users Building chatbots can open doors to various career opportunities in the tech industry. Demand for AI and NLP experts continues to grow, and this expertise can lead to rewarding job prospects. Chatbots present an opportunity to create a unique product or service, potentially generating revenue and contributing to the growth of your business. Chatbots can make services and information more accessible to a broader audience, including people with disabilities or those who prefer text-based communication.

Environmental Impact: By automating processes and reducing the need for physical interaction, chatbots can contribute to reducing carbon footprints and energy consumption, supporting sustainability efforts. **Global Reach:**

Chatbots can be deployed internationally, breaking down language barriers Chatbot development often involves addressing complex challenges in natural language understanding, user engagement, and data privacy. Overcoming these challenges can be intellectually stimulating. Community and Collaboration: The chatbot development community is vast, and you can collaborate with others, share knowledge, and learn from peers, contributing to a sense of community and camaraderie. By developing chatbots responsibly and ethically, you can help ensure that AI technologies benefit society and adhere to ethical standards.

In summary, the motivation to develop chatbots comes from the opportunity to create practical solutions,drive innovation, enhance personal and professional growth, and have a positive impact on users and society as a whole.

2. RELATED WORKS

With the growth of AI and NLP technologies, chatbots have evolved significantly, becoming more capable of handling complex tasks and undertaking more human-like interactions. Today, chatbots are used in a wide range of industries, including customer service, healthcare, finance, and education, among others. Overall, the development of chatbots is a result of advancements in AI and NLP technologies, and the increasing demand for more efficient and convenient ways to interact with technology. One of these NLP technologies that is frequently used in the education sector is ChatGPT. As a variant of the GPT (Generative Pretrained Transformer), it constitutes a language model developed by OpenAI. . It was trained on a massive amount of text data, allowing it to generate human-like text and answer questions

The typical interaction b/w humans and chatbot using Natural Language Processing (NLP) as follows:

1. A human interact with chatbot
2. The chatbot captures the audio of the human
3. The chatbot converts the Audio to text.
4. The Chatbot Process the text's data.
5. Data/text to audio conversion takes place in the chatbot.
6. The chatbot responds to the human in audio format.

3. EXISTING SYSTEM

In traditional, system gather data from the dataset, which contains set of messages and their corresponding responses. Then, remove punctuations, extra symbols and other unnecessary things from this dataset. Then apply Bag of words technique to identify the class of input message. Feed the processed input query/message to Neural Network or Sequential model, which used to train chatbot. After this,

predict the class and return the most appropriate response to user. This chatbot fetches the responses from dataset by matching the input with the conversations. Develop an AI-powered chatbot for a mid-sized e-commerce platform that aims to enhance the user experience, reduce customer service response times, and increase sales conversions. The chatbot should understand and respond to a wide range of user queries, including product inquiries, order status checks, and return requests, while also providing personalized product recommendations. It should be integrated into the website and messaging apps, and it must ensure the security and privacy of user data. The goal is to achieve a 30% reduction in customer service response times, a 15% increase in sales conversions, and a 95% user satisfaction rate within six months of deployment. The chatbot should also continuously learn and adapt to user interactions for ongoing improvement. This problem statement identifies the target application (e-commerce), specific objectives (reducing response times, increasing conversions, maintaining user satisfaction), and key features (understanding user queries, privacy, and continuous learning) for the chatbot project. It serves as a foundation for the development process, goals and challenges.

4. PROPOSED SYSTEM

Designing a Seq2Seq chatbot involves implementing the Sequence-to-Sequence model and developing a process that includes data preprocessing, training, and inference.

An overview of the algorithm and process design for a Seq2Seq chatbot:

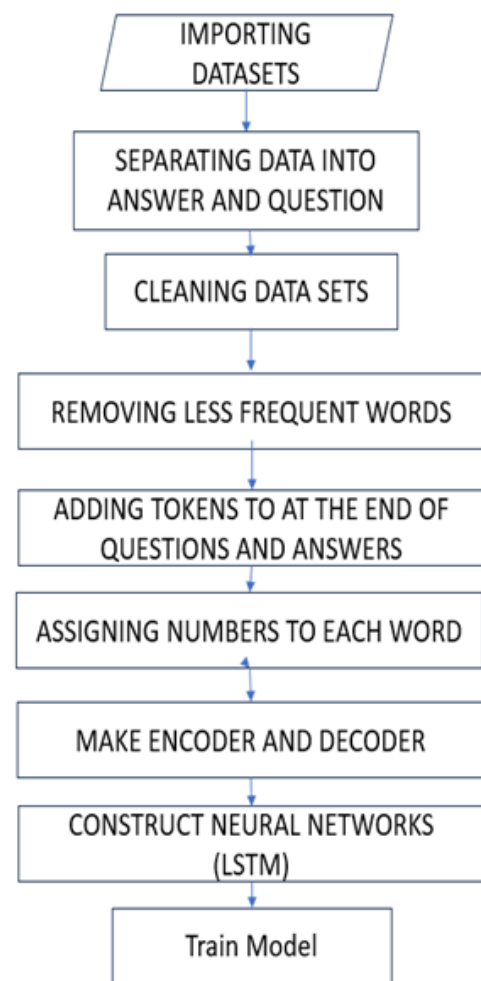
Algorithm Design:

Architecture Selection: Choose the Seq2Seq architecture, which includes an encoder-decoder framework. Consider whether to use traditional RNN-based models, attention mechanisms (LSTM).

Data Preprocessing: Tokenize the input and output sequences into words or sub word tokens. Add special tokens to indicate the start and end of sequences (e.g., <STAR T> and <END > tokens). Create vocabulary dictionaries to map tokens to numerical IDs. Pad or truncate sequences to a fixed length for batch processing. **Data Collection:** Collect a dataset of conversational data, which typically includes pairs of user messages and corresponding chatbot responses.

Ensure that the dataset is well-structured and that the responses are aligned with the inputs. **Embedding Layer:** Implement word embeddings (e.g., Word2Vec, Glove) or use pre-trained Word embeddings like Word2Vec or Fast Text for the input tokens. Initialize the encoder and decoder embedding layers with these embeddings. **Encoder:** Design the encoder, which takes the input message and produces a contextual representation (contextual embedding). Choose the encoder architecture, which can be a stack of RNN layers (LSTM, GRU) or a transformer model. The encoder final hidden state or output can serve as the contextual embedding of the input. **Decoder:** Design the decoder, which generates responses one token at a time, conditioned on the input and previously generated tokens. The decoder can be implemented with RNN layers or transformer models. Implement an attention mechanism to focus on different parts of the input sequence during response generation. **Loss Function:** Select an appropriate loss function, such as categorical cross-entropy, to measure the difference between predicted and actual tokens in the response. **Training:** Train the Seq2Seq model using a dataset of input-output pairs

Implement teacher forcing during training, where the decoder is provided with the ground truth target sequence at each step. Use gradient descent-based optimization techniques like Adam or SGD to update model parameters.



1: Proposed Methodology

- **Process Design:**
- **Data Preprocessing:** Tokenize and preprocess the dataset, create vocabularies, and pad sequences.
- **Model Building:** Construct the encoder-decoder model with appropriate layers and architecture.
- **Training:** Split the dataset into training and validation sets. Train the model using the training data, monitoring loss and validation metrics to track model performance. Implement early stopping to prevent over fitting.
- **Hyper parameter Tuning:** Experiment with hyperparameters like learning rate, batch size, and model architecture to optimize performance.
- **Inference:** Create an inference pipeline for real-time chatbot interactions. Load the trained model and tokenize.
- Implement beam search or other decoding strategies to generate responses during conversations.
- **Deployment:** Deploy the chatbot on a server or cloud platform, making it accessible to users.
- **Monitoring and Maintenance:** Continuously monitor the chatbot performance and gather user

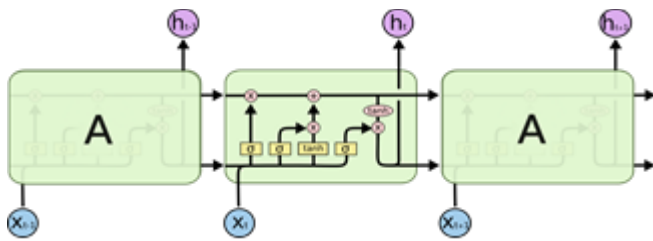


Figure 1 : Software Stack

When building a RNN seq2seq chatbot model, we'll need a software stack that provides the necessary tools and libraries for developing, training, and deploying your model. Here's a list of software stack that we used:

When building a RNN seq2seq chatbot model, we'll need a software stack that provides the necessary tools and libraries for developing, training, and deploying your model. Here's a list of software stack that we used

When building a RNN seq2seq chatbot model, we'll need a software stack that provides the necessary tools and libraries for developing, training, and deploying your model. Here's a list of software stack that we used:

- Programming Language:
 - Python: Widely used for machine learning and natural language processing (NLP) tasks.
- Deep Learning Frameworks:
 - TensorFlow: This framework offers powerful tools for building and training neural networks, including seq2seq models.
- Seq2Seq Model Architecture:
 - Implement the seq2seq architecture using LSTM (Long Short-Term Memory) layers.
 - Using attention mechanisms to improve model performance.
- Data Preprocessing and Tokenization:
 - Tokenizer: For converting text into numerical representations (e.g., word embeddings).
 - Padding: Ensure input sequences have consistent lengths.
- Deployment and Serving:
 - Flask or FastAPI: REST API to serve your trained model.
 - Docker: Containerize your application for easy deployment.
- Frontend (Optional):
 - HTML, CSS, JavaScript: Better frontend development for web application.

5. RESULTS AND DISCUSSION

Implementing a Seq2Seq chatbot involves multiple steps, including data preprocessing, model training, and inference. Below is a high-level outline of the implementation process and the expected results of a Seq2Seq chatbot:

5.1 System Implementation:

Data Collection: Gather a dataset of conversational data, which includes pairs of user messages and corresponding chatbot responses. Ensure the data is well-structured and aligned.

Data Preprocessing: Tokenize the input and output sequences into words or subword tokens. Create vocabulary dictionaries to map tokens to numerical IDs. Add special tokens to indicate the start and end of sequences (e.g., <START> and <END>). Pad or truncate sequences to a fixed length for batch processing.

Embedding Layer: Implement word embeddings (e.g., Word2Vec, GloVe) or use pre-trained word embeddings for the input tokens. Initialize the encoder and decoder embedding layers with these embeddings.

Model Architecture: Design the Seq2Seq model architecture, consisting of an encoder and decoder. You can use RNN-based models (e.g., LSTM or GRU) or transformer-based models (e.g., BERT or GPT).

Training: Use dataset into training set. Train the model using the training data, monitoring loss and validation metrics to track model performance. Implement early stopping to prevent overfitting.

Hyperparameter Tuning: Experiment with hyperparameters like learning rate, batch size, and model architecture to optimize performance.

Inference: Create an inference pipeline for real-time chatbot interactions. Load the trained model and tokenizer. Implement beam search or other decoding strategies to generate responses during conversations.

Deployment: Deploy the chatbot on a server or cloud platform, making it accessible to users.

Expected Results: The results of a Seq2Seq chatbot implementation will depend on the quality of the data, the model architecture, and the size of the training dataset. Here are some expected outcomes:

Contextual Responses: The chatbot should generate contextually relevant responses that are coherent and meaningful within the conversation.

Improved with Data: As more data is used for training, the chatbot's responses should become more accurate and human-like.

Understanding and Adaptation: The chatbot should be able to understand user queries, adapt to different conversation topics, and handle various user intents.

Response Quality: The quality of responses should improve over time as the model learns from interactions with users and user feedback.

Conversational Memory: The chatbot should be able to remember and refer back to previous parts of the conversation, maintaining context for better interactions.

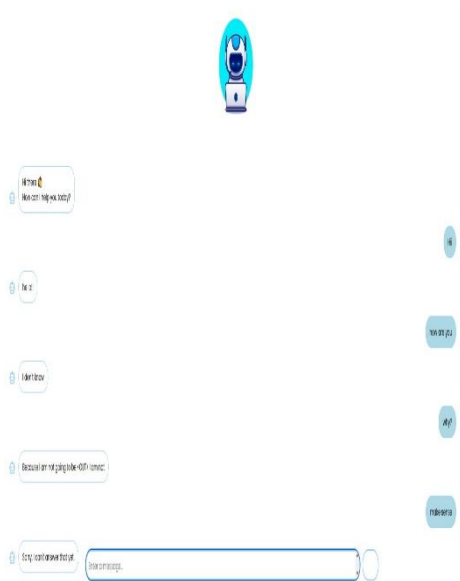
Efficiency: The chatbot should be able to handle a wide range

of user inputs efficiently, reducing response times.

User Satisfaction: Users should find the chatbot's responses helpful and satisfactory, leading to positive user feedback.

It's essential to continuously monitor and evaluate the chatbot's performance and gather user feedback for ongoing improvements. Chatbot development is often an iterative process that involves training, evaluation, and fine-tuning to achieve the desired results

6. IMPLEMENTATION & RESULTS



7. CONCLUSION

Chatbots have come a long way and have become valuable tools in various industries. They offer numerous benefits, such as enhanced customer support, task automation, and improved accessibility to information and services. Chatbots have also demonstrated their ability to increase sales and lead generation, personalize user experiences, and contribute to data collection and analysis. However, chatbots are not without their challenges and limitations. They can struggle with understanding context, maintaining coherent conversations, and handling user frustrations. Ensuring ethical behavior, privacy, and data security are also critical concerns. Despite these challenges, chatbots have a promising future, and they continue to evolve with advancements in artificial intelligence and natural language processing technologies.

8. REFERENCES

- [1] "A Survey of Chatbot Systems through a Loebner" By R. Higashinka, Y. Miyazaki and Y. Kuno
- [2] "Sequence to Sequence Learning with Neural Networks" Ilya Sutskever, Oriol Vinyals, Quoc V. Le
- [3] Recurrent Neural Networks (RNNs): A gentle Introduction and Overview - https://www.researchgate.net/publication/337916000_Recurrent_Neural_Networks_RNNs_A_gentle_Introduction_and_Overview
- [4] Chatbot Magazine (2019). A Visual History of Chatbots. Retrieved March 9, 2019 from: <https://chatbotmagazine.com/a-visual-history-of-chatbots-8bf3b31dbfb2>
- [5] Seq2Seq AI Chatbot with Attention Mechanism - <https://arxiv.org/pdf/2006.02767.pdf>
- [6] On the difficulty of training recurrent neural networks - https://www.researchgate.net/publication/233730646_On_the_difficulty_of_training_Recurrent_Neural_Networks
- [7] Khan, F.M., Fisher, T.A., Shuler, L., Wu, T., Pottenger, W.M. Mining Chat-room Conversations for Social and Semantic Interactions. Can be found on the WWW: <http://www.cse.lehigh.edu/techreports/2002/LU-CSE-02-011.pdf>. 2002
- [8] Philipp Michel. Support vector machines in automated emotion classification. Churchill College, June 2003. Building Chatbot with Emotions- Honghao WEI, YiweiZhao, Junjie Ke