

Computer Vision based Food Recognition with Nutrition Analysis

¹ Dr. SHANKARAGOWDA B B, ² LATHA K B

¹ Associate Professor & HOD, Department of Master of Computer Application, BIET, Davangere

² Student, Department of MCA, BIET, Davangere

Abstract- Computer vision based food recognition is a technology application. Overall computer vision based food nutrition analysis is that uses machine learning algorithms to identify and classify different types of food in digital images or videos. This technology has a wide range of applications, including dietary analysis and tracking, nutrition labelling, and food safety. One of the key benefits of food recognition is the ability to automatically extract nutritional information from food images. This can be particularly useful for individuals who are trying to maintain a healthy diet, as it allows them to easily track their daily caloric intake and ensure that they are getting the necessary nutrients. There are several different approaches to food recognition, including using machine learning algorithms to analyse images of food, using pattern recognition techniques to identify specific features of different types of food, and using deep learning techniques to classify images based on their visual characteristics. Overall, computer vision based food recognition has the potential to revolutionize the way we think about food and nutrition, and could have a significant impact on public health.

Which uses Computer vision is a field of artificial intelligence that enables computers to interpret and understand the visual world. One application of computer vision is food recognition, which involves using a machine learning model to identify and classify different types of food based on their visual characteristics. Convolutional neural networks (CNNs) are a type of neural network that is particularly well-suited for image classification tasks. They can be trained to recognize patterns in images and classify them based on those patterns. To build a food recognition system using CNNs, you would need to first collect a dataset of images of different types of food. You would then use this dataset to train a CNN to classify the images into different categories, such as fruits, vegetables, meats, etc. Once you have trained your model, you can use it to classify new images of food and determine their nutritional content. This can be done by using the classification results to look up the nutritional information for each type of food in a database. Overall, using a CNN for food recognition and nutrition analysis can be a useful tool for applications such as helping people track their dietary intake or providing recommendations for healthy meals.

Keywords – Convolutional Neural Network, Deep Learning, IoU, Machine Learning, R-CNN

1. Introduction:

1.1.1 How CNN's Works? :

Computer vision based food recognition is a rapidly growing field that involves using machine learning algorithms to identify and classify different types of food in digital images or videos. This technology has a wide range of applications, including dietary analysis and tracking, nutrition labelling, and food safety. One of the key benefits of food recognition is the ability to automatically extract nutritional information from food images. This can be particularly useful for individuals who are trying to maintain a healthy diet, as it allows them to easily track their daily caloric intake and ensure that they are getting the necessary nutrients. In recent years, there have been significant advances in the field of food recognition, including the development of more sophisticated machine learning algorithms and the use of deep learning techniques. These advances have led to significant improvements in the accuracy and efficiency of food recognition systems. In this paper, we will provide an overview of the current state of the art in computer vision based food recognition, including a discussion of the various approaches that have been used to develop these systems, as well as the key challenges and opportunities that exist in this field.

Convolutional neural networks (CNNs) are a type of neural network that are particularly effective for image classification tasks. They are designed to process data using a structure that is inspired by the organization of the visual system in the human brain. CNNs consist of multiple layers of interconnected neurons, or "nodes," that process and transform input data through a series of mathematical operations. The layers of a CNN are arranged in a hierarchy, with lower layers responsible for detecting basic patterns in the data, and higher layers building upon the patterns detected by the lower layers to recognize more complex features. One key aspect of CNNs is the use of convolutional layers, which apply a set of filters to the input data to detect specific patterns. These filters are trained to recognize patterns such as edges, corners, and shapes, which are then combined by the network to recognize more complex objects and features. Once the CNN has learned to recognize patterns and features in the input data, it can be used to classify new images based on their visual characteristics. To perform nutrition analysis, you could use the classification results to look up the nutritional information for each type of food in a database. Over all, CNNs are a powerful tool for image classification tasks and can be used to build systems for food recognition and nutrition analysis.

1.1.2 Layers of CNN:

There are typically several types of layers in a convolutional neural network (CNN):

1. **Input layer:** This is the first layer of the CNN and it receives the raw input data.
2. **Convolutional layer:** This layer applies a set of filters to the input data to detect specific patterns. The filters are trained to recognize patterns such as edges, corners, and shapes, which are then combined by the network to recognize more complex objects and features.
3. **Pooling layer:** This layer reduces the size of the feature maps output by the convolutional layer by applying a subsampling them more effective than other types of neural networks. This allows them to handle large quantities of data and make prognostications snappily.
3. CNNs are suitable to generalize well to new data, which means that they can perform well on data that they've not seen ahead. This makes them useful for a variety of real- world operations.
4. CNNs have been successful in a wide range of tasks, including image bracket, object discovery, segmentation, and videotape analysis. This makes them a protean tool for numerous different types of problems.

Overall, CNNs are an important tool for image and videotape bracket tasks and have had a significant impact on the field.
operation. This

1.2.1 AIML:

makes the network more flexible to bitsy changes in the input data and reduces the computational complexity of the network.

4. The completely connected subcaste, which links each neuron in one subcaste to every neuron in the following subcaste. The final vaticination about the input data is made by combining the features set up by the convolutional and pooling layers.

The fifth subcaste, or affair subcaste, of a CNN produces the final categorization or vaticination of the input data. To rephrase a line from CNN, One subcaste's affair is given as the input to the following subcaste, allowing the network to make upon the patterns detected at lower situations to fete more complex features at advanced situations.

1.1.3 Operations Of CNN:

Artificial intelligence (AI) is a field of computer wisdom that focuses on the creation of intelligent machines that can suppose and act like humans. Machine literacy (ML) is a subset of AI that involves the use of algorithms to allow machines to learn from data and make prognostications or opinions without being explicitly programmed. Artificial intelligence Markup Language (AIML) is a programming language that's used to produce chatbots and other types of artificial intelligence programs. It's grounded on the extensible Markup Language (XML) and allows inventors to produce chatbots that can hold exchanges with humans in a natural language. AIML works by using a set of rules and patterns to define how the chatbot should respond to different input. These rules and patterns are defined in AIML lines, which are written in XML. When a stoner inputs a communication, the chatbot searches through its AIML lines to find a matching pattern and returns a response grounded on the associated rule.

Machine Learning:

Convolutional neural networks (CNNs):

Neural network that are particularly effective for image and videotape bracket tasks. They've a number of operations, including

1. Image bracket CNNs: can be used to classify images into different orders, similar as objects, creatures, scenes, and so on.
2. Object discovery CNNs: can be used to identify the position and size of objects in an image or videotape.
3. Segmentation CNNs: can be used to member images into different regions, similar as background and focus.
4. Medical image analysis CNNs: can be used to dissect medical images, similar as CT reviews and X-rays, to identify abnormalities and help with opinion.

1.2 Benefits of CNN in Deep Learning

Convolutional neural networks (CNNs) are a type of neural network that are particularly effective for image and videotape bracket tasks. They may be used for a variety of effects, similar as:

1. CNNs are suitable to automatically learn features from the raw input data, which reduces the need for homemade point engineering. This makes them well-suited for tasks where it's delicate to define what features are applicable in advance.

2. CNNs are suitable to reuse data in parallel, which makes Machine literacy (ML) is a subset of artificial intelligence (AI) that involves the use of algorithms to allow machines to learn from data and make prognostications or opinions without being explicitly programmed. It involves training a machine literacy model on a dataset, which allows the model to learn patterns and connections in the data. Once trained, the model can also be used to make prognostications or opinions grounded on new data.

There are several different types of machine literacy, including supervised literacy. This involves training a model on a labeled dataset, where the correct affair is handed for each illustration in the training set. The model makes prognostications grounded on the patterns it has learned in the training data.

1. 1. Un-supervised literacy: This involves training a model on an unlabeled dataset, where the correct affair isn't handed. The model must find patterns and connections in the data on its own.

2. 2. Supervised literacy: This involves training a model on a dataset that's incompletely labeled.

The model can use both the labeled and unlabeled data to learn patterns and connections in the data. underpinning literacy. This involves training a model through trial and error, where the model is awarded for conduct that lead to a asked out growth.

1.2.2 Deep Learning:

Machine literacy has a wide range of operations, including image and speech recognition, natural language processing, and prophetic modeling. It has had a significant impact on numerous diligence and is driving the development of new technologies.

Deep literacy

There are a many different ways that computer vision and deep literacy can be used to fete food and dissect its nutrition content. Then area many ex-amplifications are:

1. Object Detection: Another approach is to use an object detection model to identify and localize individual food items in an image. This can be useful for counting the number of servings of particular food, or for tracking changes in portion size over time.


2. Nutrient Analysis: Once the food items have been identified, it is possible to use a database of nutrition information to estimate the nutrient content of the meal. This can be done by matching the detected food items to entries in the database, and summing the nutrient values to get an overall estimate of the meal's nutrition.

Overall, the accuracy of these systems will depend on the quality of the training data and the complexity of the models used. It is also important to consider the limitations of the nutrient database and the potential for errors in food identification or portion size estimation.

2. Objectives

The main objective of a computer vision-based food recognition system with nutrition analysis is to accurately identify the foods in an image and provide nutritional information about them. This type of system can be useful in a variety of applications, including dietary analysis and tracking, weight management, and health tracking. Some potential benefits of using such a system include:

2.1 YOLOv2 Strategy



Computer vision is a field that involves training computers to recognize and understand images and videos in a way that is similar to how humans do. One application of computer vision is food recognition, which involves using computer algorithms to identify and classify different types of food in images or videos. The YOLOv2 (You Only Look Once version 2) strategy is a popular approach to object detection that can be used for food recognition.

To build a food recognition system using YOLOv2, you would need to follow these steps:

1. Collect a large dataset of images that contain different types of food.

This dataset should include images of each type of food you want the system to be suitable to detect.

2. Mark the images in the dataset, indicating which regions of the images contain food and what type of food is present. This can be done manually or using a tool like Marker-box.

3. Train a YOLOv2 model on the labeled dataset. This involves using machine learning ways to acclimate the parameters of the model so that it can directly identify and classify different types of food in new images.

4. Test the trained model on a separate dataset of images to estimate its performance.

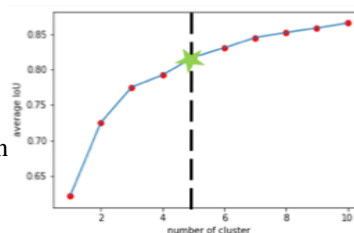
5. Still, you can use it to detect food in new images or videos. If the model performs well on the test dataset. You can also use it to dissect the nutrition content of the food by rooting the applicable information from the images and calculating the nutrients present.

1. **Accurate and consistent food identification:** A computer vision based system can accurately identify a wide variety of foods, including different types of fruits, vegetables, meats, grains, and dairy products. This can help users get a more accurate and consistent understanding of the foods they are consuming.

2. **Nutritional analysis:** By providing nutritional information about the foods identified in an image, a food recognition system with nutrition analysis can help users understand the nutritional content of their meals and make more informed dietary choices.

FIGURE 1: (a) K-means clustering box dimensions on UEC Food100. (b) Prior anchors illustration in an example image.

Above figure (a) shows the object being selected, figure (b) shows the linear graph of prediction



3. **Time-saving:** Using a food recognition system can save compared to manually entering food information into a dietary tracking app or spreadsheet.

4. **Convenience:** A food recognition system can be accessed from anywhere, at any time, making it convenient for users to track their dietary intake. Overall, the main objective of a computer vision-based food recognition system with nutrition analysis is to provide a convenient and accurate way for users to track and understand the foods they are consuming and their associated nutritional content. consumer perception of food products is a veritably complex miracle that's told by a wide range of characteristics. The major provocation for food wisdom and nutrition should be voluptuous features, cost/ price balance, and consumer health (sufficient/ balanced nutrition). still, there are important differences between proposition and reality. Food choice is a complex process told by a number of factors related to the product, the consumer, and the consumption environment. The part of the consumer in determining the request success of a product is of maximum applicability. Consumer comprehensions and preferences are in stir and in change. Understanding and assaying consumers provocation factors, perception and preferences are important both food assiduity and also governments. In this study, some of these

factors were banded and aimed to identify themwith reasons.

3. METHODOLOGY OF PROPOSED SYSTEM

There are several way that could be involved in erecting acomputer Vision- grounded food recognition system with nutrition analysis:

1. Data collection: The first step is to collect a large dataset of images of different types of food along with their correspondingnutritive information. This dataset could be collected through homemade reflection.
2. Preprocessing: After collecting the data, it is important to preprocess the images and nutritional information to ensure that they are in a consistent format and ready for further processing. Thismay involve cropping and resizing the images, and normalizing the nutritional information.
3. Feature extraction: Next, features must be extracted from the images in order to represent them in a more compact and informative way. This could involve using techniques such as edgedetection, texture analysis, or color histograms to extract relevant features from the images.
4. Model training: Once the features have been extracted, they can be used to train a machine learning model to recognize different types of food. This could involve using techniques such as supervised learning, unsupervised learning, or deep learning to buildthe model.
2. Nutritional analysis: To perform nutrition analysis, the model should be able to accurately recognize the type of food in an imageand then retrieve the corresponding nutritional information from thedataset. This information can then be used to calculate the nutritional content of the food in the image. Preprocessing: After collecting the data, it is important to preprocess the images and nutritional information to ensure that they are in a consistent format and ready for further processing. This may involve cropping and resizing the images, and normalizing the nutritional information.
3. Feature extraction: Next, features must be extracted from the images in order to represent them in a more compact and informative way. This could involve using techniques such as edge detection, texture analysis, or color histograms to extract relevant features from the images.

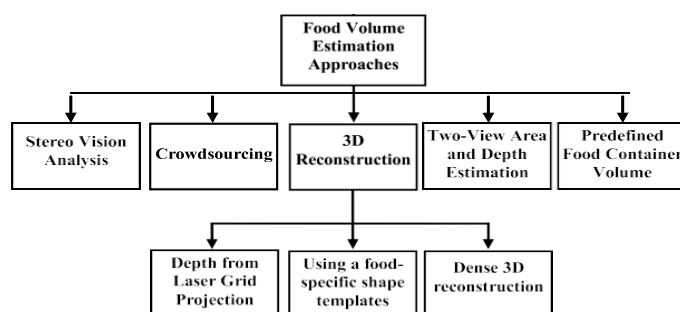


FIGURE 3: Food volume estimation approach

4. Model training: Once the features have been extracted, they can be usedto train a machine learning model to classify the images into different food categories. This could involve using techniques such as supervised learning, unsupervised learning, or deep learning to build the model.
5. Nutritional analysis: To perform nutrition analysis, the model should beable to accurately classify the food in an image and then retrieve the corresponding nutritional information from the dataset. This information can then be used to calculate the nutritional content of the food in the image.

Evaluation: Finally, it is important to evaluate the performance of the food recognition and nutrition analysis system using appropriate metrics, such as accuracy, precision, and recall. This will help to ensure that the system is able to accurately and reliably classify and analyze different types of food.

4. Literature Survey

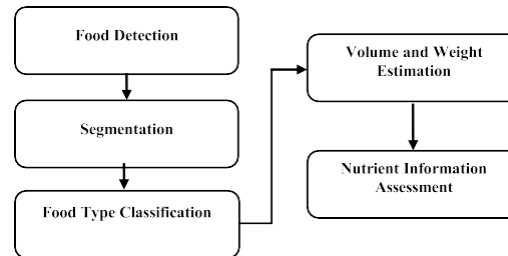


FIGURE 2: A typical procedure of vision-based dietary assessment system.

3.1 Food Image Classification

Food image classification is a common approach for building a computer vision-based food recognition system with nutrition analysis. Here is a general outline of the steps that could be involved in this process:

1. Data collection: The first step is to collect a large dataset of images of different types of food along with their corresponding nutritional information. This dataset could be collected through manual annotation or by using web scraping techniques to gather data from online sources.

[1] Vision-Based Approaches for Automatic Food Recognition and Dietary Assessment by Mohammed Ahmed Subhi, Sawal Hamid Ali, and Mohammed Abul Ameer Mohammed. This research paper discusses the use of computer vision techniques to automatically recognize and classify different types of food. This technology has the potential to assist with dietary assessment, which is the process of evaluating an individual's intake of nutrients and energy to determine if their diet is balanced and appropriate for their needs. We can discuss several different approaches to food recognition, including image-based approaches and video-based approaches. It will also review some of the challenges and limitations of using computer vision for food recognition and dietary assessment. Overall, the goal of the paper is to provide an overview of the current state of the art in food recognition technology and to highlight some of the potential applications and future directions for this field.

[2] Vision Based Food Analysis System by Marshal Panigrahy, Onkar Patil, Prateek Shetty. This is a type of technology that uses computer vision techniques to automatically recognize and classify different types of food.

This can be done using images or videos of the food, and the system can be trained to identify specific types of food or to classify food into broader categories such as fruits, vegetables, grains, etc. There are several potential applications for a vision-based food analysis system. For example, it could be used to assist with dietary assessment by tracking an individual's food intake and providing feedback on the nutritional content of the food they are consuming. It could also be used in food production or quality control, for example to ensure that products meet certain standards or specifications. There are many challenges and limitations to developing a reliable vision-based food analysis system, including the need to accurately recognize and classify a wide variety of different types of food and to handle variations in lighting, background, and other factors that can affect the appearance of the food.

[3] Fusion Learning using Semantics and Graph Convolutional Network for Visual Food Recognition By Heng Zhao, Kim-Hui Yap, and Alex, Chichung Kot. This is a research paper that proposes a method for improving the performance of food recognition systems using a combination of semantic information and graph convolutional networks (GCNs). Semantic information refers to the meaning or context of the data, while GCNs are a type of deep learning model that are designed to process data represented as graphs. By combining these two types of information, the authors of the paper aim to improve the accuracy and robustness of a food recognition system, particularly in cases where the visual appearance of the food alone may not be sufficient for reliable classification. The specific approach described in the paper involves using a GCN to process the visual features of the food images, along with additional semantic information such as labels or metadata associated with the images.

[4] A Real-time Food Detection Mobile Application by Deep Convolutional Neural Network By Jianing Sun, Katarzyna Radecka, Zeljko Zilic. In this is a research paper that discusses the development of a mobile application for detecting and classifying different types of food in real-time using deep convolutional neural networks (CNNs). CNNs are a type of machine learning model that

are particularly well-suited for image classification tasks, and have been widely used in a variety of applications including food recognition. In this paper, the authors describe the development of a mobile application that uses a CNN to process images of food and classify them into different categories. The authors report that their system is able to achieve good accuracy and performance, and discuss some of the challenges and limitations of using CNNs for food detection in a mobile application. They also suggest potential future directions for improving the performance of their system and for applying it to other tasks.

[5] Food Calorie and Nutrition Analysis System based on Mask R-CNN By Meng-Lin Chiang, Chia-An Wu, Jian-Kai Feng, Chiung-Yao Fang, Sei-Wang Chen. In this paper it uses Mask R-CNN (a deep learning model for object detection) to analyze the nutritional information of food items. This could potentially be used to help people track their diet and make informed decisions about what they eat.

There are several challenges to consider when building such a system:

1. Data acquisition: You will need a large dataset of images of food items with annotated nutrition information. It may be difficult to find such a dataset, or you may need to create it yourself by manually annotating images.
2. Object detection: You will need to use Mask R-CNN or a similar model to accurately detect and classify different types of food items in the images.

[6] Food Image Generation and Translation and Its Application to Augmented Reality By Keiji Yanai, Daichi Horita, Jaehyeong Cho.

The generating images of food items and using them in augmented reality (AR) applications.

There are several challenges to consider when building such a system:

1. Image generation: You will need to use a deep learning model such as a generative adversarial network (GAN) to generate realistic images of food items. This can be challenging, as it requires the model to accurately capture the appearance and characteristics of different types of food.
2. Image translation: You will also need to be able to translate images of food from one style or presentation to another, such as from a 2D photograph to a 3D model. This can be challenging due to the complex and varied nature of food items.
3. AR integration: You will need to integrate the generated and translated images into an AR application and ensure that they are displayed correctly and realistically within the AR environment.

[7] Image-Based Estimation of Real Food Size for Accurate Food Calorie Estimation By Takumi Ege, Yoshikazu Ando, Ryosuke Tanno, Wataru Shimoda, Keiji Yanai. An image-based estimation of real food size for accurate food calorie estimation would involve using computer vision techniques to analyze images of food in order to estimate the size of the food item. This could be used to more accurately estimate the number of calories in a serving of food, as the size of the serving can have a significant impact on the calorie content. Some potential methods for achieving this might include using machine learning algorithms to analyze images of the food and estimate its size based on visual features, or using 3D modeling techniques to create a virtual representation of the food and estimate its size from that. This approach could be useful for applications such as food tracking and calorie counting, as well as for research purposes.

[8] Identification of Food Waste through Object Recognition By Lynda Farinella, Eric Fernandes, Nathan Michener, Marco Polimeni, Gregg Vesonder. It is a computer vision technique that involves training a model to identify and classify objects within images or video frames. It can be used to identify food waste by training a model on a dataset of images that includes examples of food waste. The model can then be used to identify food waste in new images by comparing the objects in the new images to the objects it has been trained to recognize. Object recognition can be a useful tool for identifying food waste because it can be automated and can process large numbers of images quickly. However, it is important to ensure that the model has been trained on a diverse and representative dataset in order to maximize its accuracy. Additionally, object recognition algorithms may have difficulty identifying certain types of food waste, such as small or partially obscured objects, and may require additional pre-processing or image manipulation techniques in order to accurately identify these types of food waste.

[9] Using Deep Learning for Food and Beverage Image Recognition By S. Mezgec, B. K. Seljak. Deep learning is a subfield of machine learning that is inspired by the structure and function of the brain, specifically the neural networks that make up the brain. It involves training artificial neural networks on a large dataset, allowing the network to learn and make intelligent decisions on its own. One area where deep learning has shown promise is in the recognition of images of food and beverages. This can be useful in a variety of applications, such as building a search engine for a recipe website or developing a system for automatically generating nutrition information for a meal tracking app.

There are several factors that can influence the performance of a deep learning model for food and beverage image recognition, including the quality and diversity of the training data, the choice of neural network

architecture, and the optimization techniques used to train the model. Overall, deep learning has the potential to revolutionize the way we interact with food and beverages, enabling new applications and services that can make our lives easier and more accessible.

10) Many-shot and numerous-shot Fusion Learning in Mobile Visual Food Recognition By Heng Zhao, Kim-Hui, Alex C. Kot, Lingyu Duan, Ngai-Man Cheung. In this mobile visual food recognition, many-shot and numerous-shot emulsion literacy refers to styles for training machine literacy models that can fetch and classify food particulars with a small or large number of exemplifications, independently. Many-shot literacy is a type of machine literacy that allows a model to learn and classify new classes or orders with only a many exemplifications, rather than taking a large dataset of labeled exemplifications for each class. This is useful in the environment of mobile visual food recognition because it allows the model to fetch and classify new foods indeed if it has not seen numerous exemplifications of that food in the history. numerous-shot literacy is analogous to many-shot literacy, but it requires a larger number of exemplifications for each class in order to learn and classify them directly. This can be useful in the environment of mobile visual food recognition because it may be easier to gain a larger number of exemplifications for certain foods, and a numerous-shot literacy model may be suitable to learn and classify these foods more directly as a result. Fusion literacy is a type of machine literacy that involves combining the prognostications of multiple models in order to make a final vaticination. This can be useful in the environment of mobile visual food recognition because it allows the model to make use of multiple sources of information, similar as different views of the food or different types of features uprooted from the images, in order to make further accurate prognostications.

5. CONCLUSION

It's possible to develop a computer vision system for food recognition and nutrition analysis. Such a system would use machine literacy algorithms to dissect images of food and identify the type and volume of constituents present. The system could also use databases of nutritive information to calculate the nutritive content of the food, including the calories, protein, fat, and colorful vitamins and minerals. There are several challenges that must be overcome in order to make an accurate and dependable food recognition and nutrition analysis system. One challenge is carrying a different and representative dataset of images and nutritive information for training the system. Another challenge is developing machine literacy algorithms that can directly identify and classify the colorful constituents and foods present in the images. Also, the system must be suitable to directly estimate the portion sizes of the foods in the images in order to calculate the nutritive content directly. Despite these challenges, it's likely that progress will continue to be made in this area, and it's likely that we will see more advanced food recognition and nutrition analysis systems in the future.

REFERENCES

- (1) G.H. Beaton, J. Milner, P. Corey, V. McGuire, M. Cousins, E. Stewart, et al., "Sources of variance in 24-hour salutory recall data counteraccusations for nutrition study design and interpretation," *American Journal of Clinical Nutrition* (USA), 1979.
- (2) W.C. Willett, L. Sampson, M.J. STAMPFER, B. Rosner, C. Bain, J. Witschi, et al., "Reproducibility and validity of semiquantitative food frequency questionnaire," *American journal of epidemiology*, vol. 122, pp. 51-65, 1985.
- (3) M. Buzzard, "24-hour salutory recall and food record styles," *Studies in Epidemiology and Biostatistics*, vol. 1, pp. 50-73, 1998.
- (4) K. Poslusna, J. Ruprich, J.H. de Vries, M. Jakubikova, and P. van't Veer, "Misreporting of energy and micronutrient input estimated by food records and 24-hour recalls, control and adaptation styles in practice," *British Journal of Nutrition*, vol. 101, pp. S73-S85, 2009.
- (5) R. Steele, "An overview of the state of the art of automated prisoner of salutory input information," *Critical Reviews in Food Science and Nutrition*, 2013.
- (6) S. Yang, M. Chen, D. Pomerleau, and R. Sukthankar, "Food recognition using statistics of pairwise original features," in *Computer Vision and Pattern Recognition (CVPR)*, 2010 IEEE Conference on, 2010, pp. 2249-2256.
- (7) Y. Matsuda and K. Yanai, "Multiple-food recognition considering co-occurrence employing manifold ranking," in *Pattern Recognition (ICPR)*, 2012 21st International Conference on, 2012, pp. 2017-2020.

- (8) F. Zhu, M. Bosch, I. Woo, S. Kim, C.J. Boushey, D.S. Ebert, et al., "The use of mobile bias in abetting salutary assessment and evaluation," named motifs in Signal Processing, IEEE Journal of, vol. 4, pp. 756- 766, 2010.
- (9) B.L. Daugherty, T.E. Schap, R. Ettienne- Gittens, F.M. Zhu, M. Bosch, E.J. Delp, et al., " new technologies for assessing salutary input assessing the usability of a mobile telephone food record among grown-ups and adolescents," Journal of medical Internet exploration, vol. 14, 2012.
- (10) C. Xu, Y. He, N. Khannan, A. Parra, C. Boushey, and E. Delp, " Image-grounded food volume estimation," in Proceedings of the 5th transnational factory on Multimedia for cooking & eating conditioning, 2013, pp. 75-80.
- (11) A.A. Fatehah, B.K. Poh, S.N. Shanita, and J.E. Wong, " Feasibility of reviewing digital food images for salutary assessment among nutrition professionals," Nutrients, vol. 10, no. 8, p. 984, 2018.
- (12) M. Rusin, E. Årsand, and G. Hartvigsen, " Functionalities and input styles for recording food input A methodical review, " Int.J. Med.Inform., vol. 82, no. 8, pp. 653 – 664, Aug. 2013.
- (13) J. Siswantoro, A.S. Prabuwo, and A. Abdulah, " Volume dimension of food product with irregular shape using computer vision and Monte Carlo system A frame, " in Proc. 4th Int. Conf. handpick. Eng. Informat.(ICEEI), vol. 11, 2013, pp. 764 – 770.
- (14) J. Ngo, A. Engelen, M. Molag, J. Roesle, P. García- Segovia, and L. Serra- Majem, " A review of the use of information and communication technologies for salutary assessment," Brit.J.Nutrition, vol. 101, no. S2, pp. S102 – S112, Jul. 2009.
- (15) E. Mendi, O. Ozyavuz, E. Pekesen, and C. Bayrak, " Food input monitoring system for mobile bias, " in Proc. IEEE 5th Int. Factory Adv. Detectors Interfaces(IWASI), Jun. 2013, pp. 31 – 33.