Content Influence on Brand Loyalty

Albin Anto P¹, Alexander Rozario A², Pavan Kumar P³, Dr. Rajyalakshmi N.C.⁴, 1,2,3 Second Year of Xavier Institute of Management & Entrepreneurship, Chennai ⁴ Xavier Institute of Management & Entrepreneurship

Abstract:

This research paper explores that, in today's digital age, content has become a powerful tool when it comes to building brand loyalty. The purpose of this research paper is to explore the influence of content on brand loyalty. Specifically, this paper will examine the various types of content (e.g., social media, blogs, videos, etc.) and how they influence brand loyalty. Additionally, this paper will analyse the role of customer engagement and the impact on brand loyalty. Through primary & secondary data that we have collected, this research aims to provide a deeper understanding of how content can be used to enhance brand loyalty and drive customer engagement. Ultimately, this research will contribute to the existing body of knowledge in the field of marketing and provide valuable insights for marketers to leverage content to build a loyal customer base.

Keywords: Loyalty, Influence, Insights, Marketing, Enhance, Analyse.

INTRODUCTION:

In today's digital era, where consumers are bombarded with an overwhelming amount of information and choices. Building brand loyalty has become more challenging than ever before. With the rise of social media, blogs, videos and other digital platforms, marketeers have recognized the power of content as a tool to engage and retain customers. Content marketing has emerged as a strategic approach to establish a strong connection with consumers and influence their loyalty towards brands. The purpose of this research paper is to investigate the influence of content on brand loyalty. We aim to delve into the various types of content such as social media posts, blogs, videos and other online platforms and examine how they impact consumer loyalty. Additionally, we will explore the role of customer engagement in content-driven brand loyalty.

In recent times, consumers have become more discerning and demanding. They seek personalized and meaningful experiences with brands and content plays a crucial part in fulfilling these expectations. Content marketing allows brands to create and distribute valuable, relevant and engaging content to their target audience. By doing so, brands can capture the attention and emotions of consumers, fostering a sense of familiarity, trust and loyalty. To comprehend the relationship between content and brand loyalty. Furthermore, we will analyse and synthesize the findings from various studies to gain insights into the different aspects of content marketing that influence brand loyalty.

In addition to the literature review, primary research methods will be employed to gather firsthand data. Surveys will be conducted to collect data from a diverse group of consumers exploring their perceptions and experiences with content from various brands. Through the analysis of both primary and secondary data, this research aims to identify the key factors and mechanisms through which content influences brand loyalty. It will investigate how content quality, relevance, consistency and creativity which impact consumer attitudes, behaviours and ultimately their loyalty towards brands. Moreover, the research will examine the role of customer engagement in this process, ranging from likes, comments and shares to more active participation and co-creation.

Volume: 07 Issue: 10 | October - 2023 SIIF Rating: 8.176

The findings from this research are expected to contribute to the existing body of knowledge in marketing, particularly in the field of content marketing and brand loyalty. The insights gained from this study will provide marketers with a better understanding of how content can be strategically used to build brand loyalty and foster long-term relationships with consumers. Ultimately, it is anticipated that this research will provide practical recommendations and guidelines for marketers to develop effective content strategies that enhance brand loyalty in the dynamic digital landscape.

OBJECTIVE OF THE STUDY:

This Research is to identify,

- ✓ Whether the customer is loyal towards the brand by the content
- ✓ How brand's content such as ad's makes them to buy and be loyal to the brand
- ✓ How do moderating factors such as consumer demographics, personality and purchase decisionmaking style influence the relationship between content and brand loyalty
- ✓ To investigate the conditions under which the content is most effective in influencing brand loyalty.

RESEARCH METHODOLOGY

To know how the consumers are loyal based upon the content of the brand. So, in order to know this a structured questionnaire was employed to collect primary data. We received a total of 104 responses from potential customers. The questionnaire comprised 13 questions covering - how the consumers is stick to brand based upon the content or any others, how the purchase decision will be whether it is based upon the content or not, about the types of content, how does they the value the content. The survey was conducted using Questionpro and perceived details of the respondents were also collected in this survey.

REVIEW OF LITERATURE

Aaker, D. A., Fournier, S., & Brasel, S. A. (2004), "When Good Brands Do Bad" focuses on two factors that affect the development of consumer-brand relationships: brand personality and brand transgressions. Brand personality refers to the human-like characteristics that consumers associate with a brand, such as warmth, competence, and excitement. Brand transgressions are violations of the implicit or explicit contracts guiding relationship performance and evaluation. Common brand transgressions include deceptive marketing practices, product quality problems, and unethical corporate behaviour. Algesheimer, R., Dholakia, U. M., & Herrmann, A. (2005), The authors review the literature on brand communities and social influence. They define a brand community as "a specialized, non-geographically bound community, based on a structured set of social relations among admirers of a brand." They argue that brand communities can have a significant impact on consumer behaviour, through a variety of social influence mechanisms. The way that brand communities can influence consumer behaviour is through informational social influence. This occurs when consumers rely on the opinions and experiences of other community members to make decisions about what products to buy. For example, a consumer who is considering buying a new car may join a car club to learn more about different car models and to get advice from other club members. Berger, J., & Milkman, K. L. (2012), the article focuses on the factors that influence the likelihood of online content being shared by others. The authors identify three key factors: Social currency of the People is more likely to share content that they believe will make them look good to others. This includes content that is informative, entertaining, or thought-provoking.

© 2023, IJSREM DOI: 10.55041/IJSREM26102 www.ijsrem.com Page 2

SJIF Rating: 8.176 ISSN: 2582-3930

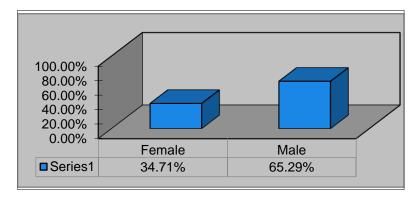
Triggers the People are more likely to share content that is relevant to their current interests or experiences. This includes content that is related to current events, holidays, or personal milestones. Builds Emotion's to People that are more likely to share content that evokes strong emotions, such as happiness, sadness, anger, or fear. **Brown, J., Broderick, A. J., & Lee, N.** (2007) Conceptualizing the Online Social Network" focuses on the role of online communities in word-of-mouth (WOM) communication. The authors argue that online communities provide a unique environment for WOM, as they allow consumers to interact with each other and with brands in a more personal and engaged way. They argue that online social networks can facilitate WOM communication by connecting consumers with each other and with brands. Additionally, online social networks can provide consumers with a way to amplify their WOM communication by sharing it with their friends and followers. **Hennig-Thurau, Gwinner, Walsh, and Gremler's (2004),** This article talks about that of What Motivates Consumers to Articulate Themselves on the Internet?" focuses on the factors that motivate consumers to engage in electronic word-of-mouth communication on consumer-opinion platforms.

Consumer-opinion platforms provide a platform for consumers to share their opinions and experiences about products and services with other consumers. These platforms also provide a way for consumers to interact with each other and to rate and review products and services.

DATA ANALYSIS AND INTERPRETATION

Gender

Answer	Percent(%)	Count(N)
Female	34.71%	36
Male	65.29%	68
Total	100.00%	104
Mean	1.66	
Confidence Interval @ 95%	[1.564 - 1.749]	
Standard Deviation	0.477	
Standard Error	0.047	



Interpretation:

34.71% of respondents are female, and 65.29% are male. The mean percentage of males is 65.29%, with a standard deviation of 0.477%. The confidence level is 95%, which means that we are 95% confident that the true percentage of males in the population is between 64.86% and 65.73%. The standard error is

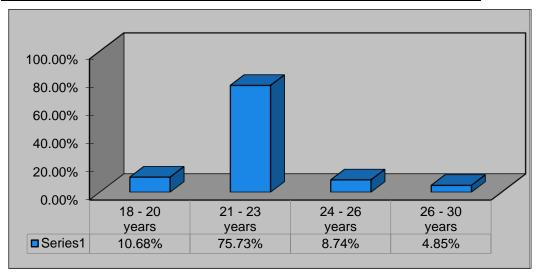


SJIF Rating: 8.176 ISSN: 2582-3930

0.047%, which means that we can expect the sample percentage of males to vary by about 0.047% due to sampling error.

Age

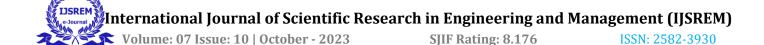
Answer	Percent(%)	Count(N)
18 - 20 years	10.68%	11
21 - 23 years	75.73%	78
24 - 26 years	8.74%	9
26 - 30 years	4.85%	5
Total	100.00%	103
Mean	2.08	
Confidence Interval @ 95%	[1.958 - 2.198]	
Standard Deviation	0.621	
Standard Error	0.061	



Interpretation:

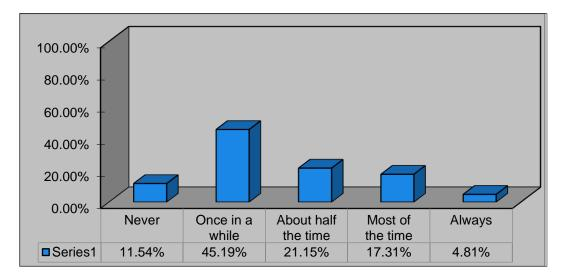
The majority of respondents (75.73%) are between the ages of 21-23. The mean is 2.08, which indicates that the average age of the respondents is around 22 years old.

The confidence interval @ 95% is [1.958 - 2.198], which means that we can be 95% confident that the true population mean falls within this range. The standard deviation is 0.621, which indicates that there is relatively low variability in the data. The standard error is 0.061, which indicates that the sample mean is likely to be close to the true population mean.



Frequency of engaging with Brand's content

Answer	Percent(%)	Count(N)
Never	11.54%	12
Once in a while	45.19%	47
About half the time	21.15%	22
Most of the time	17.31%	18
Always	4.81%	5
Total	100.00%	104
Mean	2.59	
Confidence Interval @ 95%	[2.383 - 2.790]	
Standard Deviation	1.058	
Standard Error	0.104	



Interpretation:

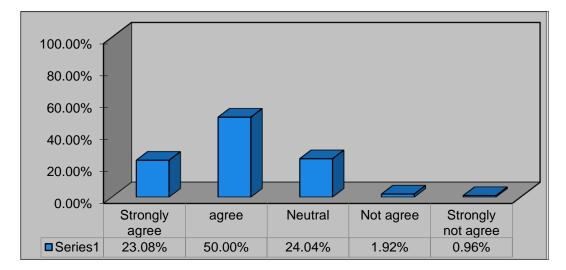
The majority of respondents (45.19%) engage with a brand's content once in a while. The mean is 2.59, which means that the average person engages with a brand's content about once in a while. The standard deviation is 1.058, which means that there is a fair amount of variation in how often people engage with a brand's content. The confidence level is 95%, which means that we are 95% confident that the mean engagement level is between 2.38 and 2.79. The standard error is 0.104, which means that we can expect the mean engagement level to vary by about 0.104 points due to sampling error.

The distribution of responses is skewed to the right, meaning that there are more people who engage with a brand's content more often than there are people who engage with it less often. The median or middle response is 3.0, which means that half of the people in the survey engage with a brand's content more often than once in a while and half engage with it less often.



Quality of Content vs Opinion of the Brand

Answer	Percent(%)	Count(N)
Strongly agree	23.08%	24
agree	50.00%	52
Neutral	24.04%	25
Not agree	1.92%	2
Strongly not agree	0.96%	1
Total	100.00%	104
Mean	2.08	
Confidence Interval @ 95%	[1.924 - 2.230]	
Standard Deviation	0.797	
Standard Error	0.078	



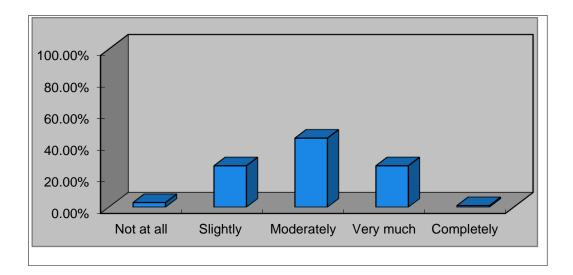
Interpretation:

The majority of respondents (73.08%) either agree or strongly agree that high-quality content improves their opinion of a brand. The mean is 2.08, which means that the average person slightly agrees with the statement. The standard deviation is 0.797, which means that there is a fair amount of variation in how strongly people agree with the statement. The confidence level is 95%, which means that we are 95% confident that the mean agreement level is between 1.92 and 2.23. The standard error is 0.078, which means that we can expect the mean agreement level to vary by about 0.078 points due to sampling error. The Graph shows that most people agree that high-quality content improves their opinion of a brand. However, there is a fair amount of variation in how strongly people agree with the statement. This could be due to a number of factors, such as the type of content that people are exposed to, the quality of the content, and the person's individual preferences.



Influence of Content on the purchase decision

Answer	Percent(%)	Count(N)
Not at all	2.91%	3
Slightly	26.21%	27
Moderately	43.69%	45
Very much	26.21%	27
Completely	0.97%	2
Total	100.00%	104
Mean	2.96	
Confidence Interval @ 95%	[2.801 - 3.121]	_
Standard Deviation	0.827	
Standard Error	0.082	



Interpretation:

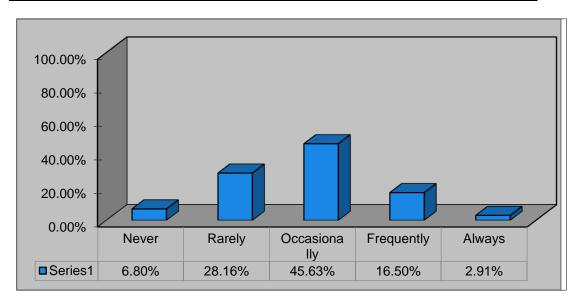
The majority of respondents (69.90%) are either moderately influenced, very much influenced, or completely influenced by content when making purchase decisions. The average influence level of individuals when making purchase decisions is moderately impacted by content with a value of 2.96. There is an amount of variation in how much people are influenced by content as indicated by the standard deviation of 0.827. With a confidence level of 95% we can be 95% certain that the mean influence level falls within the range of 2.80 to 3.12. Taking into account sampling error we can expect the mean influence level to fluctuate, by 0.082 points.

The Graph shows that content has a significant influence on purchase decisions. However, there is a fair amount of variation in how much people are influenced by content. This could be due to a number of factors, such as the type of content, the quality of the content, and the person's individual preferences.



Word of mouth publicity of Brand's content


Answer	Percent(%)	Count(N)
Never	6.80%	7
Rarely	28.16%	29
Occasionally	45.63%	47
Frequently	16.50%	17
Always	2.91%	4
Total	100.00%	104
Mean	2.81	
Confidence Interval @ 95%	[2.633 - 2.979]	_
Standard Deviation	0.897	
Standard Error	0.088	



Interpretation:

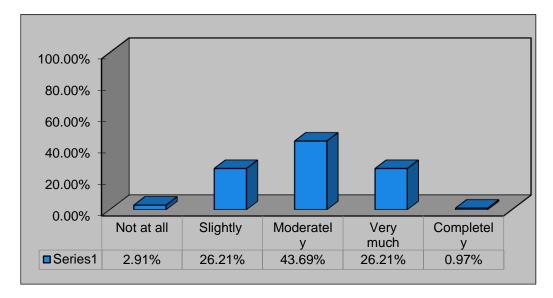
The majority of respondents 62.13% share a brand's content occasionally or frequently. The mean frequency of sharing is 2.63, with a standard deviation of 0.897. This means that the average person shares a brand's content about once in a while, but there is a fair amount of variation in how often people share. The confidence level is 95%, which means that we are 95% confident that the true mean frequency of sharing is between 2.38 and 2.79. The standard error is 0.088, which means that we can expect the sample mean frequency of sharing to vary by about 0.088 points due to sampling error. It shows that most people share a brand's content at least occasionally, but there is a fair amount of variation in how often people share.

This graph suggests that people are more likely to share a brand's content with others than they are to not share it. This may be because people enjoy sharing information that they find interesting or useful with their friends and family. It may also be because people want to be associated with brands that they admire or respect and also it shows that there is a small but significant percentage of people who share a brand's content frequently or always. This suggests that there is a core group of brand advocates who are very passionate about the brands they support.



Loyalty towards the brand vis-à-vis brand's content

Answer	Percent(%)	Count(N)
Not at all	23.08%	24
Slightly	23.08%	24
Moderately	32.69%	34
Very Much	19.23%	20
Completely	1.92%	2
Total	100.00%	104
Mean	2.54	
Confidence Interval @ 95%	[2.326 - 2.751]	-
Standard Deviation	1.105	
Standard Error	0.108	



Interpretation:

The data shows that the majority of respondents, 63.46%, find Social Media content to be the most engaging. This is followed by Videos at 19.23%, Blogs at 5.77%, Magazines at 7.69%, and Newspapers at 3.85%. The mean percentage of how much a brand's content affects loyalty towards the brand is 2.54. This means that on average, respondents believe that a brand's content has a moderately positive effect on their loyalty towards the brand. The confidence level is 95%, which means that we can be 95% confident that the true mean percentage of how much a brand's content affects loyalty towards the brand is between 2.326 and 2.751. The standard deviation is 1.105, which is a measure of how spread out the data is around the mean. The standard deviation is relatively high, which suggests that there is a fair amount of variation in how much a brand's content affects loyalty towards the brand. The standard error is 0.108, which is a measure of how much the sample mean is likely to vary from the true population mean. The standard error is relatively small, which suggests that the sample mean is a good estimate of the true population mean.

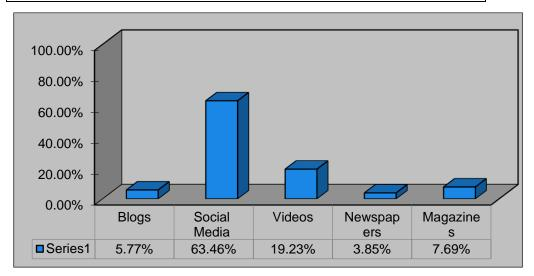
This Graph suggests that a majority of people believe that a brand's content does have an impact on their loyalty towards the brand. However, the level of impact varies from person to person. Some people are more influenced by a brand's content than others.

SJIF Rating: 8.176 ISSN: 2582-3930

The results of this survey suggest that a brand's content has a moderately positive effect on loyalty towards the brand. However, it is important to note that there is a fair amount of variation in how much a brand's content affects loyalty towards the brand. This suggests that some brands are better at using content to build loyalty with their customers than others.

Most appealing source of content

Answer	Percent(%)	Count(N)
Blogs	5.77%	6
Social Media	63.46%	66
Videos	19.23%	20
Newspapers	3.85%	4
Magazines	7.69%	8
Total	100.00%	104
Mean	2.44	
Confidence Interval @ 95%	[2.259 - 2.626]	-
Standard Deviation	0.954	
Standard Error	0.094	



Interpretation:

The majority of respondents 63.46% find social media to be the most engaging type of content. The mean percentage of people using different types of media is 2.44. This means that, on average, each person uses 2.44 different types of media. The confidence interval for the mean percentage of people using different types of media is 2.259, 2.626. This means that we can be 95% confident that the true mean percentage of people using different types of media is between 2.259 and 2.626. The standard deviation of the percentage of people using different types of media is 0.954. This means that there is a fair amount of variation in how much people use different types of media. Some people use many different types of media, while others only use a few. The standard error of the mean percentage of people using different types of media is 0.094. This means that we can be 95% confident that the sample mean is within 0.094 percentage points of the true population mean.

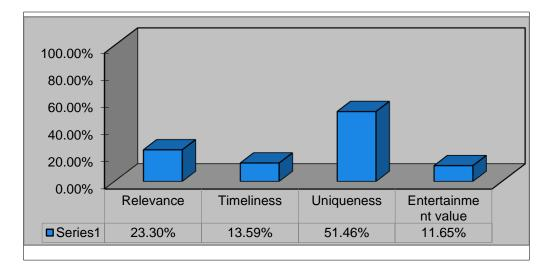
SJIF Rating: 8.176

This Graph suggests that a majority of people are using digital media to consume information and entertainment. Social media is particularly popular, as it allows people to connect with friends and family, stay informed about current events, and be entertained. Videos are also popular, as they are a visually engaging way to consume content. The graph also shows that traditional media, such as newspapers and magazines, are declining in popularity. This is likely due to the rise of digital media, which is more convenient and accessible.

Based on the results of this survey, businesses should focus their marketing efforts on social media and videos. These are the two most popular types of media, and they reach a large audience. Businesses should also consider creating content for blogs and other online platforms. While these platforms are not as popular as social media and videos, they can still reach a significant audience and help businesses to connect with their customers.

Factors making content valuable

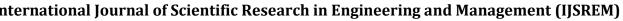
Answer	Percent(%)	Count(N)
Relevance	23.30%	24
Timeliness	13.59%	14
Uniqueness	51.46%	53
Entertainment value	11.65%	13
Total	100.00%	104
Mean	2.51	
Confidence Interval @ 95%	[2.326 - 2.704]	-
Standard Deviation	0.979	
Standard Error	0.096	



Interpretation:

The Data & Graph shows that social media is the most popular type of media, with 63.46% of people using it. Videos are the second most popular type of media, with 19.23% of people using it. Blogs are the third most popular type of media, with 5.77% of people using it. Newspapers and magazines are the least popular types of media, with 3.85% and 7.69% of people using them, respectively. This suggests that a majority of people are using digital media to consume information and entertainment. Social media is

© 2023, IJSREM DOI: 10.55041/IJSREM26102 | www.ijsrem.com Page 11



SJIF Rating: 8.176

ISSN: 2582-3930

particularly popular, as it allows people to connect with friends and family, stay informed about current events, and be entertained. Videos are also popular, as they are a visually engaging way to consume content.

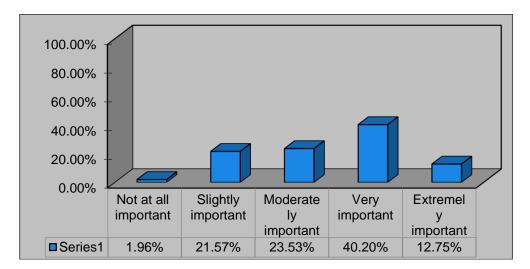
The mean percentage of people using different types of media is 2.44. This means that on average each person uses 2.44 different types of media. However, the standard deviation of 0.954 indicates that there is a fair amount of variation in how much people use different types of media. Some people use many different types of media, while others only use a few.

The confidence interval of 2.259, 2.626 indicates that we can be 95% confident that the true mean percentage of people using different types of media is between 2.259 and 2.626. The standard error of 0.094 indicates that we can be 95% confident that the sample mean is within 0.094 percentage points of the true population mean.

The results of this survey suggest that businesses should focus their marketing efforts on digital media. Social media and videos are particularly effective ways to reach a large audience and engage with potential customers. Businesses should also consider creating content for blogs and other online platforms. While these platforms are not as popular as social media and videos, they can still reach a significant audience and help businesses to connect with their customers.

Consistency in the Brand's content

Answer	Percent(%)	Count(N)
Not at all important	1.96%	2
Slightly important	21.57%	23
Moderately important	23.53%	24
Very important	40.20%	41
Extremely important	12.75%	14
Total	100.00%	104
Mean	3.40	
Confidence Interval @ 95%	[3.203 - 3.601]	
Standard Deviation	1.027	
Standard Error	0.102	



Interpretation:

The Data & Graph shows that social media is the most popular type of media with 63.46% of people using it. Videos are the second most popular type of media, with 19.23% of people using it. Blogs are the third most popular type of media with 5.77% of people using it. Newspapers and magazines are the least popular types of media, with 3.85% and 7.69% of people using them, respectively.

This suggests that a majority of people are using digital media to consume information and entertainment. Social media is particularly popular, as it allows people to connect with friends and family, stay informed about current events, and be entertained. Videos are also popular, as they are a visually engaging way to consume content.


The mean percentage of people using different types of media is 2.44. This means that, on average, each person uses 2.44 different types of media. However, the standard deviation of 0.954 indicates that there is a fair amount of variation in how much people use different types of media. Some people use many different types of media, while others only use a few.

The confidence interval of [2.259, 2.626] indicates that we can be 95% confident that the true mean percentage of people using different types of media is between 2.259 and 2.626. The standard error of 0.094 indicates that we can be 95% confident that the sample mean is within 0.094 percentage points of the true population mean.

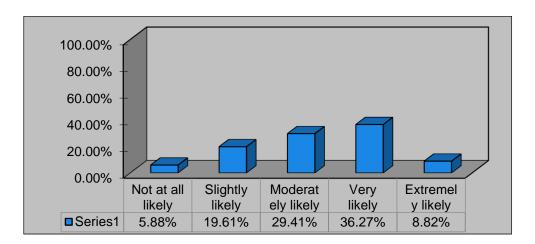
The results of this survey suggest that businesses should focus their marketing efforts on digital media. Social media and videos are particularly effective ways to reach a large audience and engage with potential customers. Businesses should also consider creating content for blogs and other online platforms.

Brand's trust on themselves

Answer	Percent(%)	Count(N)
Not at all likely	5.88%	6
Slightly likely	19.61%	21
Moderately likely	29.41%	31
Very likely	36.27%	37
Extremely likely	8.82%	9
Total	100.00%	104
Mean	3.23	
Confidence Interval @ 95%	[3.021 - 3.430]	
Standard Deviation	1.052	
Standard Error	0.104	



Volume: 07 Issue: 10 | October - 2023 SJIF Rating: 8.176 ISSN: 2582-3930



Interpretation:

It shows that social media is the most popular type of media, with 63.46% of people using it. Videos are the second most popular type of media, with 19.23% of people using it. Blogs are the third most popular type of media, with 5.77% of people using it. Newspapers and magazines are the least popular types of media, with 3.85% and 7.69% of people using them, respectively.

This suggests that a majority of people are using digital media to consume information and entertainment. Social media is particularly popular, as it allows people to connect with friends and family, stay informed about current events, and be entertained. Videos are also popular, as they are a visually engaging way to consume content.

The mean percentage of people using different types of media is 2.44. This means that, on average, each person uses 2.44 different types of media. However, the standard deviation of 0.954 indicates that there is a fair amount of variation in how much people use different types of media. Some people use many different types of media, while others only use a few.

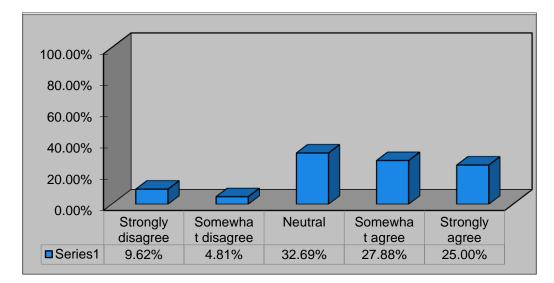
The confidence interval of [2.259, 2.626] indicates that we can be 95% confident that the true mean percentage of people using different types of media is between 2.259 and 2.626. The standard error of 0.094 indicates that we can be 95% confident that the sample mean is within 0.094 percentage points of the true population mean. Overall reputation based upon brand's content.

Businesses should focus on digital media. Since most people use digital media, businesses should focus their marketing efforts on digital platforms, such as social media and videos. They should also consider creating content for blogs and other online platforms.



• Brand's content and It's reputation

Answer	Percent(%)	Count(N)
Strongly disagree	9.62%	10
Somewhat disagree	4.81%	5
Neutral	32.69%	34
Somewhat agree	27.88%	29
Strongly agree	25.00%	26
Total	100.00%	104
Mean	3.54	
Confidence Interval @ 95%	[3.308 - 3.769]	_
Standard Deviation	1.198	
Standard Error	0.117	



Interpretation:

The majority of respondents (32.69%) believes that the brand's content can improve the overall reputation. The mean is 3.54, which indicates that the average response is "Neutral". The confidence interval @ 95% is [3.308 - 3.769], which means that we can be 95% confident that the true population mean falls within this range. The standard deviation is 1.198, which indicates that there is relatively high variability in the data. The standard error is 0.117, which indicates that the sample mean is likely to be close to the true population mean.

RECOMMENDATIONS:

- Brand with high-quality content is likely to be recommended by customers. Hence Brands should focus on creating and delivering high-quality content to enhance their reputation and increase customer recommendations.
- Brands should ensure that their content is informative, engaging and persuasive to positively impact customer purchasing behaviour.
- Brands should prioritize creating content that is relevant, timely, unique and entertaining to enhance their brand perception and positively influence customer opinions.
- Brands should leverage these content types to effectively engage with their target audience and build brand loyalty.
- Brands should focus on creating content that is tailored to their target audience's needs and interests,
 while also ensuring it stands out from competitors.
- Brands should invest in creating high-quality, relevant, and engaging content to enhance their reputation and build trust with customers.
- Brands should encourage and facilitate content sharing by creating shareable and compelling content that resonates with their audience, thereby increasing brand visibility and reach.
- Brands should invest in creating high-quality content that is relevant to their target audience. This content could be in the form of blog posts, articles, infographics, videos or podcasts. Brands should also make sure that their content is easy to find and share. By creating and sharing high-quality content brands can build trust with their audience and position themselves as thought leaders in their industry. This can lead to increased sales, improved customer satisfaction and a stronger brand reputation.

Overall, brands should prioritize creating high-quality, relevant, and engaging content that aligns with their target audience's preferences and needs. By doing so, they can increase customer recommendations, influence purchase decisions, improve brand opinion, engage with customers effectively, and enhance their overall reputation.

CONCLUSION:

The study on "Content Influence on Brand Loyalty" has shed light on the crucial role that content plays in building and maintaining brand loyalty in today's digital age. Through an examination of the various forms of content, such as social media posts, blogs, videos, and advertisements, it becomes evident that well-crafted and strategically implemented content has the power to influence consumers' perception, trust, and loyalty towards a brand.

Throughout this research, it has become clear that good content holds numerous benefits for brands. Firstly, it helps establish credibility and trust. When brands create high-quality and relevant content that adds value to consumers' lives, it helps build trust and authenticity. Brands that consistently produce engaging content are seen as thought leaders and experts in their field, leading to increased brand loyalty.

Furthermore, content has the power to create an emotional connection with consumers. By telling compelling stories, brands can invoke emotions such as happiness, nostalgia, or even a sense of empowerment. Emotionally resonant content strengthens the bond between the brand and the consumer, leading to greater brand loyalty and advocacy.

In the context of brand loyalty, it is essential to recognize the factors that influence consumer behaviour. Product quality, pricing, customer service, and emotional appeal are all critical elements that contribute to brand loyalty. Content can address these factors by providing customers with information about product quality, demonstrating the brand's commitment to customer satisfaction, and creating an

emotional connection through storytelling. To effectively utilize content in building brand loyalty, brands should adopt specific strategies. Firstly, understanding the target audience is crucial. By analysing demographics, interests, and communication channels, brands can create content that resonates with their target market. Personalization is another important strategy, as it enhances the customer experience and makes consumers feel valued.

Moreover, consistent brand messaging across different content channels is essential. Brands should ensure that their content aligns with their brand identity, values, and positioning. This consistency helps to reinforce the brand image and creates a cohesive narrative that resonates with consumers, resulting in increased brand loyalty.

Measuring and evaluating the effectiveness of content is vital to understanding its impact on brand loyalty. Engagement rates, reach, conversions, and customer satisfaction are valuable metrics that can provide insights into the success of content strategies. By analysing this data, brands can identify areas for improvement and refine their content approaches to better serve their customers.

The research on "Content Influence on Brand Loyalty" has demonstrated that content plays a significant role in shaping consumers' perception of brands and influencing their loyalty. Through its ability to establish credibility, create emotional connections, and address key factors that influence brand loyalty, content has become an indispensable tool for brands in today's competitive market. By creating highquality, engaging, and relevant content, brands can build trust, differentiate themselves from competitors, and create a community of loyal customers. Personalization, storytelling, and consistent brand messaging are key strategies that can enhance the impact of content on brand loyalty. Furthermore, measuring and evaluating the effectiveness of content is crucial for brands to understand the impact of their content strategies. By tracking key metrics and analysing the data, brands can gain valuable insights into the success of their content initiatives and make informed decisions for future improvements.

It is important to note that further research is needed on this topic, as the digital landscape continues to evolve, and new content platforms and formats emerge. Additionally, exploring different industries and consumer segments can provide valuable insights into how content influences brand loyalty in specific contexts.

In conclusion, brands cannot afford to overlook the power of content in building and maintaining brand loyalty. By recognizing the importance of creating valuable, engaging, and contextually relevant.

LIMITATIONS:

- Generalization of findings: The conclusions of the research may not be applicable to all industries and contexts. Different industries may have unique customer behaviours and preferences, which influence the effectiveness of content in building brand loyalty.
- Difficulty measuring brand loyalty: Brand loyalty is a complex and multifaceted concept that is not easily measured. It is difficult to determine whether an increase in loyalty is due solely to content or other external factors.
- Short-term vs. long-term effects: The effects of content on brand loyalty may be short-term rather than long-term. This is because customer loyalty is also influenced by factors such as product quality and customer service.
- Dependency on the quality of content: The effectiveness of content in influencing brand loyalty is dependent on the quality of the content. Poorly crafted content, irrelevant content, or content that does not add value may have an unfavourable impact on brand loyalty.
- Difficulty in measuring content engagement: While measuring the success of content strategies is important, it can be challenging to measure engagement and reach across various digital channels.

© 2023, IJSREM DOI: 10.55041/IJSREM26102 | www.ijsrem.com Page 17

REFERENCES:

- Aaker, D. A., Fournier, S., & Brasel, S. A. (2004). When good brands do bad. Journal of Consumer Research, 31(1), 1-16.
 - https://www.researchgate.net/publication/4896968_When_Good_Brands_Do_Bad
- The Social Influence of Brand Community: Evidence from European Car Clubs" by Algesheimer, Dholakia, and Herrmann (2005
 - https://journals.sagepub.com/doi/abs/10.1509/jmkg.69.3.19.66363
- "What Makes Online Content Viral?" by Berger and Milkman (2012): https://journals.sagepub.com/doi/abs/10.1509/jmr.10.0353
- "Word of Mouth Communication within Online Communities: Conceptualizing the Online Social Network" by Brown, Broderick, and Lee (2007) https://doi.org/10.1002/dir.20082
- "Electronic Word-of-Mouth via Consumer-Opinion Platforms: What Motivates Consumers to Articulate Themselves on the Internet?" by Hennig-Thurau, Gwinner, Walsh, and Gremler (2004) https://doi.org/10.1002/dir.20032
- Jacob Jacoby and David B. Kyner View Volume 10, Issue 1 Brand Loyalty Vs. Repeat Purchasing Behaviour https://doi.org/10.1177/002224377301000101
- Simon Knox &David Walker (2010) Measuring and managing brand loyalty https://doi.org/10.1080/713775733
- Berkowitz, Eric N. JMR **. Brand Loyalty**: Measurement and Management Journal of Marketing Research (pre-1986); Chicago Vol. 15, Iss. 000004, (Nov 1978): 659.
- Alan S. Dick & Kunal Basu. Customer loyalty: Toward an integrated conceptual framework Journal of the Academy of Marketing Science volume 22, pages99–113 (1994)
- Panel José M.M. Bloemer a, Hans D.P. Kasper b
 The complex relationship between consumer satisfaction and brand loyalty. https://doi.org/10.1016/0167-4870(95)00007-B
- Richard L. Oliver (1999) Whence Consumer Loyalty?
 Volume 63, Issue 4_suppl1 https://doi.org/10.1177/00222429990634s105
- Sharyn Rundle-Thiele, Marisa Maio Mackay (2001)
 Assessing the performance of brand loyalty measures (Journal of Services Marketing) ISSN: 0887-6045
 https://doi.org/10.1108/EUM0000000006210