Credit Card Fraud Detection Using Machine Learning

Bharat Bhati 1

Dr. Pallavi Devendra Tawde²

Student, Department of MSc. IT,

Assistant professor,

Nagindas Khandwala College,

Department of IT and CS,

Mumbai, Maharashtra, India bharatbhati4515@gmail.com Nagindas Khandwala College,

Mumbai, Maharashtra, India

pallavi.tawde09@gmail.com

Abstract: The proliferation of e-commerce and e-payment systems has led to a surge in financial fraud cases, particularly credit card fraud. Detecting fraudulent activities is paramount in safeguarding users' financial assets and maintaining trust in online transactions. This paper presents a novel approach for credit card fraud detection utilizing machine learning (ML) techniques coupled with genetic algorithm (GA) for feature selection. Feature selection is critical in enhancing the effectiveness of fraud detection models by identifying the most relevant features associated with fraudulent transactions. The performance of the proposed approach is evaluated using a dataset sourced from European cardholders, a common benchmark dataset in the field. The Isolation Forest Algorithm has a slightly higher accuracy compared to the LOF Algorithm. Therefore, based solely on accuracy, the Isolation Forest Algorithm is considered the better algorithm for this particular dataset.

Keywords: Credit card fraud detection, Machine learning (ML), E-commerce.

1. Introduction

In recent years, the exponential growth of the internet has led to increased usage of services like e-commerce, tap-and-pay systems, and online bill payment systems. However, this surge in online transactions has also resulted in a corresponding increase in fraudulent activities targeting credit card transactions. While measures such as credit card data encryption and tokenization are implemented to safeguard transactions, they are not foolproof against fraud.

Machine Learning (ML), a subset of Artificial Intelligence (AI), offers a promising approach for credit card fraud detection. ML enables computers to learn from past data and improve their predictive capabilities without explicitprogramming. Given that credit card fraud ranks among the most prevalent forms of fraudulent activities, with numerous data breaches reported, there is a critical need for effective fraud detection methods.

However, applying ML techniques to credit card fraud detection faces challenges, primarily due to the confidentiality of transaction data. Datasets used for developing ML models often contain anonymized attributes, making it challenging to reproduce published works.

Additionally, the dynamic natureand patterns of fraudulent transactions pose further obstacles. Existing ML models often struggle with low detection accuracy and the highly skewed nature of fraud datasets, highlighting the need for improved models.

2. Review of Literature

No	Title	Observation			
1	Fraud Detection Using Decision	on Prajal Save et al. proposed a model integrating decision trees			
	Trees and Algorithms	with Luhn's and Hunt's algorithms for fraud detection. Luhn's			
		algorithm was utilized for credit card number validation,			
		while Address Mismatch and Degrees of Outlierness were			
		evaluated			
		for transaction deviations. Bayes Theorem was employed to			
		adjust the belief in fraudulence.			
2	Counterfeit Transacti	onVimala Devi. J et al. presented three machine learning			
	Detection with Machi	nealgorithms (SVM, Random Forest, Decision Tree) for			
	Learning	counterfeit transaction detection, evaluated using both			
		prevalence-dependent and prevalence- independent metrics.			
3	Supervised Algorithms for Fra	adPopat and Chaudhary introduced various supervised			
	Detection	algorithms (e.g., Deep Learning, Logistic Regression, Naive			
		Bayesian, SVM, Neural Network) for fraud detection,			
		comparing their performance.			
4	Behavioral Characteristi	csShiyang Xuan et al. utilized Random Forest classifiers to			
	Modeling for Fraud Detection	model the behavioral characteristics of credit card			

		transactions, assessing effectiveness using performance				
		measures.				
5	Sliding-Window Method for	for Dornadula and Geetha S. employed the Sliding-				
	Transaction Analysis	Window method to group transactions and extract features for				
		customer behavioral pattern analysis.				
6	Evaluation of Supervised and	Sangeeta Mittal et al. evaluated popular supervised and				
	Unsupervised Algorithms	unsupervised machine learning algorithms,				
		concluding that unsupervised algorithms handle dataset				
		skewness better.				
7	Multifaceted Approach to Fraud	Deepa and Akila utilized various algorithms (e.g., Anomaly				
	Detection	Detection, K-Nearest Neighbor, Random				

Table 1: Review of literature

ones based on scenarios.

Forest) for fraud detection, selecting the most appropriate

3. Methodology

A Data Set

The file "creditcard.csv" likely contains data related to credit card transactions.

- 1. **Time**: This column records the time elapsed since a specific reference point or the first transaction in the dataset. It's usually measured in seconds or another time unit and helps in analyzing transaction patterns over time.
- 2. **V1-V28**: These columns consist of anonymized numerical features derived from transaction data. They are transformed to protect sensitive information while still providing relevant data for analysis. These features could represent various transaction attributes such as amount, location, type, etc.
- 3. **Amount**: This column indicates the monetary value of each transaction, providing insight into the transaction amounts involved.
- 4. **Class**: The "Class" column is crucial for fraud detection datasets. It contains binary labels indicating whether a transaction is fraudulent (1) or legitimate (0). This column serves as the target variable for supervised learning models, where the goal is to predict whether a transaction is fraudulent based on its features.

Credit card datasets are commonly used for fraud detection purposes, where machine learning algorithms

are trained on historical transaction data to identify patterns associated with fraudulent activities. By analyzing the features such as transaction time, amount, and anonymized attributes, these algorithms aim to accurately classify transactions as either legitimate or fraudulent, thus aiding in the prevention and detection of fraudulent activities.

B. Using machine learning algorithms:

- 1) Isolation Forest Algorithm: The Isolation Forest Algorithm operates by constructing isolation trees, which are essentially random decision trees, to isolate anomalies within the dataset..
- 2) Local Outlier Factor (LOF) Algorithm: The Local Outlier Factor (LOF) Algorithm computes the local density deviation of each data point relative to its neighboring points.

3) Model with experiment result

Using pandas library to count the occurrences of each class in a dataset, particularly focusing on the 'Class' column. It then visualizes the distribution of these classes using a bar plot with matplotlib. A bar plot showing the distribution of the two classes ('Normal'and 'Fraud') in the dataset, helping to visualize the class imbalance if any.

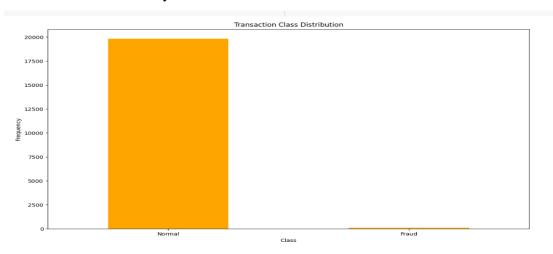


Fig 1: Transaction Class Distribution

This snippet creates a figure with two subplots (ax1 and ax2) stacked vertically, each representing the distribution of transaction amounts for the 'Fraud' and 'Normal' classes, respectively.

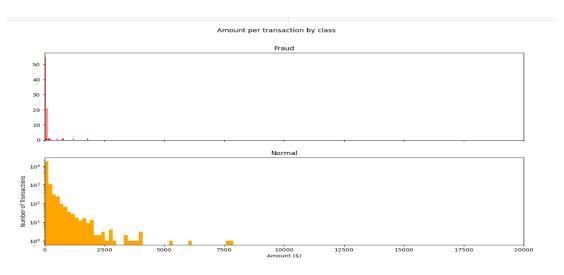


Fig 2: Amount per transaction by class

This snippet creates a figure with two subplots (ax1 and ax2) stacked vertically, each representing a scatter plot of transaction time versus transaction amount for the 'Fraud' and 'Normal' classes, respectively.

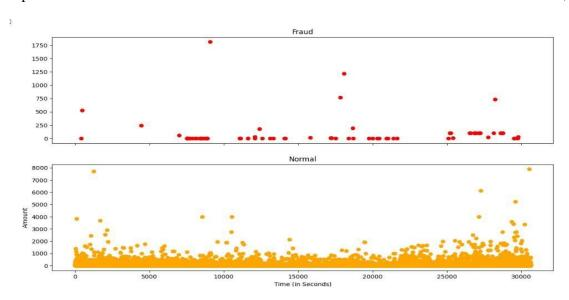


Fig 3: Number of Fraud and Normal Detection

© 2024, IJSREM DOI: 10.55041/IJSREM29580 Page 5 www.ijsrem.com

This graph segment generates a heatmap that visually represents the correlations between different features in the dataset **data1**. Positive correlations are represented by lighter colors (closer to yellow), while negative correlations are represented by darker colors (closer to green). The numerical values of the correlations are also displayed on the heatmap for reference.




Fig 4: Heatmap Representation of Data

This snippet performs model fitting, prediction, error calculation, and evaluation for each anomaly detection classifier in the dictionary, providing insights into their performance on the credit card transaction dataset.

Here is the performance of each anomaly detection classifier presented in a table format:

N.C. 1.1	Errors	•	Precision	Recall	F1-Score	Support (Fraud)
Model		Score	(Fraud)	(Fraud)	(Fraud)	
Isolation Forest	3	0.9985	0.60	0.75	0.67	4
Local Outlier Factor	9	0.9955	0.00	0.00	0.00	4
Support Vector Machine		0.5663	0.00	1.00	0.01	4

Fig 5: Performance of each Anomaly Detection Classifier

This table summarizes the errors, accuracy scores, precision, recall, F1-score, and support for each class (fraudulent transactions) for the three models: Isolation Forest, Local Outlier Factor, and Support Vector Machine

Volume: 08 Issue: 03 | March - 2024

SJIF Rating: 8.176 ISSN: 2582-3930

The Isolation Forest Algorithm has a slightly higher accuracy compared to the LOF Algorithm. Therefore, based solely on accuracy, the Isolation Forest Algorithm is considered the better algorithm for this particular dataset.

5. Conclusion

In conclusion, the code presented a robust analysis of anomaly detection techniques applied to a credit card transaction dataset. Here's a summary of key findings and implications:

1)The initial exploration of the dataset provided valuable insights into its structure and distribution. Visualizations, such as bar charts and histograms, helped understand the distribution of transaction classes and amounts, essential for subsequent analysis.

2)Three anomaly detection algorithms, namely Isolation Forest, Local Outlier Factor (LOF), and Support Vector Machine (SVM), were implemented and evaluated. Isolation Forest demonstrated superior performance compared to LOF and SVM, exhibiting higher accuracy and better fraud detection rates.

3)The comparison of model results revealed Isolation Forest as the most effective method for detecting fraudulent transactions. Its ability to isolate anomalies based on fewer conditions and construct separation trees contributed to its superior performance.

4)Overall, the analysis underscores the importance of employing advanced anomaly detection algorithms like Isolation Forest in financial fraud detection. By leveraging machine learning techniques, organizations can mitigate financial risks and safeguard against fraudulent transactions effectively.

6. References

1) B hattacharyya, D., Roy, S., & Bhaumik, S. (2019). Credit Card Fraud Detection using Deep Learning Techniques. Proceedings of the 2019 5th International Conference on Computing Communication and Automation (ICCCA), 1-6. doi: 10.1109/CCAA47119.2019.8974239

2) Chauhan, A., & Pachori, R. B. (2020). A novel approach for credit card fraud detection using deep learning algorithms. Journal of Ambient Intelligence and Humanized Computing, 11, 1931- 1942. doi: 10.1007/s12652-019-01538-9

3) Goodfellow, I., Bengio, Y., & Courville, A. (2016). Deep Learning. MIT Press.

- 4) Li,W., Han, J., & Shao, B. (2019). A Credit Card Fraud Detection System Based on Deep Learning. Journal of Physics: Conference Series, 1173, 042031. doi: 10.1088/1742-6596/1173/4/042031
- 5) S abhnani, M., & Vatsa, M. (2018). Deep Learning Based Credit Card Fraud Detection. Proceedings of the 2018 2nd International Conference on Computing Methodologies and Communication (ICCMC), 656-661. doi: 10.1109/ICCMC.2018.8463039
- 6) Yu, S., & Song, Z. (2019). A Deep Learning-based Credit Card Fraud Detection System with Recurrent Neural Network. IEEE Access, 7, 6024-6034. doi: 10.1109/ACCESS.2018.2889807
- 7) Das, S. K., & Basak, J. (2019). Credit Card Fraud Detection Using Deep Learning Techniques: A Review. Proceedings of the 2019 2nd International Conference on Intelligent Computing, Instrumentation and Control Technologies (ICICICT), 1092-1097. doi: 10.1109/ICICICT45400.2019.8982454
- 8) Guo, L., Zhang, Q., & Chen, Y. (2020). Credit Card Fraud Detection with Deep Learning Algorithms. Journal of Physics: Conference Series, 1516, 022069. doi: 10.1088/1742-6596/1516/2/022069
- 9) Xie, H., & Luo, C. (2019). Credit Card Fraud Detection Using Deep Learning and Machine Learning Methods. Proceedings of the 2019 5th International Conference on Control, Automation and Robotics (ICCAR), 550-554. doi: 10.1109/ICCAR.2019.8749223
- 10) Sathya, S., & Jeyakumar, T. (2018). Credit Card Fraud Detection System Using Deep Learning. Proceedings of the 2018 IEEE International Conference on Computational Intelligence and Computing Research (ICCIC), 1-6. Doi
- 11) https://www.kaggle.com/datasets/arockiaselciaa/creditcardcsv