

Design and control of Micro-Grid fed by Renewable Energy Generating Sources

V Swarna¹, Manohar Singh Kesariya², Ashok Jadepalli², Bhaskar Nellore², Sivakumar Kondaggari²

¹Associate Professor, Department of Electrical and Electronics Engineering, Narayana Engineering College
Gudur, AP, India , 524101

²UG Scholars, Department of Electrical and Electronics Engineering, Narayana Engineering College Gudur,
AP, India , 524101

-----***-----

Abstract

This paper presents a half breed sustainable age framework at an isolated region empowered from sun powered and wind energy sources. DFIG (Doubly Induction Generator) outfitted with MPPT (Maximum Power Point Tracking Technology) is used to remove wind energy. A glasslike sun situated photovoltaic (PV) system is used to change over sun oriented power which is overseen at the standard DC transport of DFIG. The sun based power is supported through DC help converter which is moreover outfitted with MPPT computation to isolate most outrageous sun situated energy. A battery bank is related at the ordinary DC transport of the DFIG which goes about as support storing for exchange of energy. The system is planned for complete customized job taking idea of the multitude of practical circumstances. The structure is similarly given a game plan of external power support for battery charging. The voltage and repeat are controlled through a modified underhanded vector control of the load side converter which is combined with hang ascribes. It changes the repeat set point considering the energy level of the battery. The structure is exhibited in Sim-Power System apparatus reserve of MATLAB and its execution is reproduced under moving circumstances for example unviability of wind or sun based energy, inconsistent and nonlinear weights has been shown.

Keywords

Renewable energy sources, solar power generation, wind power, Hybrid system, MPPT Controller, micro grid.

1.Introduction

Wind and PV based essentialness frameworks with imperativeness storing up and clever control can frame a downsized scale structure. Such little scope cross segment at a reasonable domain can decrease the

reliance on the grid control which is dominantly fossil power. Little scope network engaged from financial power source making sources (REGS) has been organized in the organization. The creators in their movements have introduced general control structure for ideal sharing of monetary power source in a little scope framework. They have excluded the design execution boundaries for instance control quality, structure productivity, and so on under the astounding working circumstances. The land fundamental of sun based and wind centrality frameworks for a general power age are more than different kinds of essentialness.

Plan and assurance of proper protection plans are particularly key for control and assignment of power systems. It helps in better power constancy, less mischief to control equipment and security of functional staff. The protection hypothesis is made due with control structures which have conventional simultaneous machines as their essential fault supporting source. Their security plans are illustrated at the orchestrating stage and surveyed occasionally whenever new fault sustaining source(s) are related with the framework. The blend of renewables in the power structure changes the fault level and besides the in feed is broken in nature. The security plans which were made at the orchestrating stage might turn out reliably for low entry in feed from a maintainable power source (RES).

However, broad entry of the RES prompts aggravation staggering of over current exchanges at spread feeders and their impact might reach to the detachment moves of the transmission structure.

There are various distant regions on the planet which don't move toward power. There are furthermore various spots which are related with the grid, but they don't get power for more than quarter time. A critical number of such regions are rich in economical influence sources, for instance, wind, sun based and bio-mass. In such regions, practical power sources with sharp control can supply consistent quality ability to the purchasers.

Such structures require a battery bank which goes about as support storing for the differentiation pursued and supply. It moreover gives excitation current to dull start of the system. Wind and sun fueled energy structures with power storing and shrewd control can shape a scaled down scale grid. Such limited scale structure at a proper region can reduce the dependence on the lattice control which is predominantly fossil power. The necessity for imperativeness useful sharp organization with perfect and supportable power source in far off regions is the primary purpose behind this work. Various little islands all over the planet today generally depend upon non-environmentally friendly power hotspots for their essentialness essential

power is regularly uneconomical as a result of the transportation cost of fuel and essential of their ordinary practice backing of diesel generator. As shown by Energy Market Expert (EMA) of Singapore, the typical cost of creation power now in Pulau Ubin is still by and large high at SGD1.43/kWh for private client and SGD1.12/kWh for business client. Additionally, it is normally preventing considering its tainting surge. Extending the control network from territory Singapore to this island isn't practical in light of the amazing cost of undersea transmission lines. Subsequently, tries are supposed to frame and complete a stay single blend control system on Pulau Ubin. Cross variety control system with work of boundless imperativeness in distant region/islands has been represented to have the ability to reduce both the monetary cost and regular impacts through lessening of diesel use and CO2 radiation.

2 Principle and Design for Proposed System

. The proposed framework involves mixture inexhaustible age framework with MPPT charge

regulator for better power extraction from sustainable sources. The proposed framework is addressed as block outline as displayed in the figure 2.1. It comprises of DFIG based breeze power framework which is combined with sun oriented power age framework through rectifier and lift converter circuit with MPPT regulator. The sun oriented power age is went with converter circuit which involves MPPT calculation for best transformation. The DC power yield structure those source is synchronized utilizing MPPT regulator.

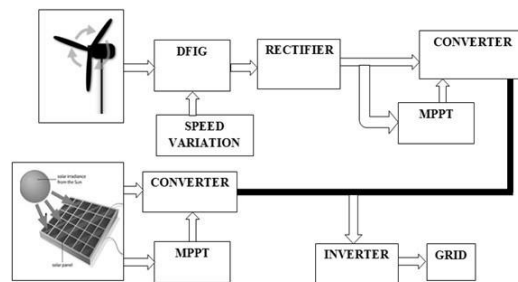


Fig.1. Block diagram of proposed system

Wind Generation System

The breeze generator utilized is DFIG so nuts and bolts of wind power age is made sense of in this segment a breeze energy age with MPPT charge regulator. The air apportion collaborating by the whole rotor through unit time has a cross-sectional region reach out to that of the rotor and thickness stretch out to wind speed. Thusly, the power cut back be communicated (energy per unit time) by condition 1.

$$P = \frac{1}{2} \rho A V_w^3 \quad (2.1)$$

Where P=Power produced (watt), A = Cross sectional region of the rotor (m Where P=Power created (watt), A = Cross sectional region of the rotor (m3) the thickness of air relies upon factors like temperature, climatic tension, height and constituents in air. The thickness of air relies upon factors like temperature, climatic tension, rise and constituents in air.

$$P = \frac{1}{2} C_p \rho A V_w^3 \quad (2.2)$$

Where Cp= co-productive of force. The co-productive of force is given by the proportion of force removed to the power accessible. The streamlined force, which is proportion of rotor power and rotor speed, is given by condition (2.3). A breeze turbine can't extricate power totally from the breeze. A piece of the motor energy is moved to the rotor and remaining energy is moved by the air leaving the turbine. Consequently condition (A1) can now be communicated as shown by condition 2.

Where C_p = co-effective of force. The co-effective of force is given by the proportion of force removed to the power accessible. The streamlined force, which is proportion of rotor power and rotor speed, is given by condition 3.

$$\lambda_t = \frac{\omega r r_r}{V_w} \quad (2.3)$$

Where ω = Rotational speed of rotor (RPM) at some random speed, r_r = Radius of the rotor edge (m). The relations between power, power co-effective and tip speed proportion show that the mechanical power accessible from the breeze is the most extreme for a predetermined breeze speed, which compares to ideal C_p . The air apportion cooperating by the whole rotor through unit time has a cross-sectional region stretch out to that of the rotor and thickness reach out to wind speed. Thusly, the power cut back be communicated (energy per unit time) by condition.

Solar PV Generation

Photovoltaic (PV) is a term which covers the transformation of light into power utilizing semiconducting materials that display the photovoltaic impact. Light is a molecule and it is a wave. The particles of light are called photons. Photons are mass less particles, moving at light speed. The energy of the photon relies upon its frequency and the recurrence, and we can ascertain it by the Einstein's regulation, given by

$$E = h\nu \quad (2.4)$$

Where, E - photon energy, h - Planck's steady; $h = 6.626 \times 10^{-34}$ Js, ν - photon recurrence.

The value of a photovoltaic sun oriented cell is characterized as the proportion of electric power given by the PV sun based cells and the sun based radiation power. Numerically, it very well may be introduced in the accompanying connection.

$\eta = (P_{el}/P_{sol}) = (U \cdot I / E \cdot A)$ (2.5) Where, P_{el} - Electrical result power, P_{sol} - Radiation power

(sun), U - Effective worth of result voltage, I - Effective worth of the power yield, E - Specific radiation power (for instance W/m²), A - Area. These frameworks are utilized in rustic regions where there is no power consolidate and foundation. The frameworks are open to a supply of energy (battery) by a control around the filling and exhausting. The inverter can additionally be utilized to give substituting flow for standard electrical contraption and machines.

Hybrid power system

Mixture power frameworks enroll at least two energy change gadgets, or at least two energizes for a similar gadget, that when loaded, revive limits unconstrained in by the same token. Crossover frameworks bob address constraints in limitation of fuel exclusion, productivity, dependability, emanations and financial matters.

System Design and Architecture

A singular line chart of the proposed REGS supported more limited size organization. Similar has been expected for a far off town having expected zenith solicitation and typical interest of 15 kW and 5 kW exclusively. The constraint of both breeze turbine and daylight based board in the proposed system is taken as 15 kW each. The cutoff utilization element of 20% is considered for the system which is adequate to give whole day essentialness essential of the town. The breeze energy source can be separated with the help of a 3-post breaker from the put together on the off chance that there ought to be an event of lacking breeze speed. The DC side of both RSC and LSC close by HV side of DC converter are related at battery bank.

RSC helps the breeze imperativeness structure to continue to run at the ideal turn speed as expected by WMPPT computation. The LSC controls the framework voltage and repeat. The essentialness stream diagram of the whole system.

Need for Doubly Fed Induction Generator

The breeze control source can be secluded with the assistance of a 3-shaft breaker from the sort out on the off chance that there should be an occasion of lacking breeze speed. The DC side of both RSC and LSC nearby HV side of DC converter are connected at battery bank. RSC assists the breeze vitality with organizing to keep running at the ideal bombshell speed as expected by WMPPT count. The LSC controls the system voltage and rehash. The imperativeness stream DFIG is regularly utilized for framework related breeze control application in context of several positive circumstances, for example, lessened converter rating, beginning limit, straightforwardness of speed control, and so on. DFIG has two converters to be unequivocal, rotor side converter (RSC) and load side converter (LSC) related consecutive at DC transport. The RSC guides the breeze turbine speed to perceive most noticeable power point

following (W-MPPT). The sun based PV structure is connected with the DC transport through lift DC converter. The DC converter is furnished with most unbelievable power point tracking(S-MPPT) calculation to confine most unmistakable sun controlled vitality. In the event of unavailability of wind centrality source and lower condition of charge of battery, the battery bank can be charged through the framework control or a diesel generator through the same RSC. With the assistance of the LSC, surveyed voltage and rehash at the inspiration driving the coupling (PCC) are kept up.

Control of Dc-Dc Converter

The control figuring of the DC reinforce converter with SMPPT depends upon consistent conductance strategy. The power from the sun arranged PV show is built up at higher voltage for instance battery voltage through DC reinforce converter. The S-MPPT differs the sun arranged show end voltage expected for most incredible power extraction.

Simulation of Proposed system

Simulation diagram of proposed system is as shown in the figure 2.

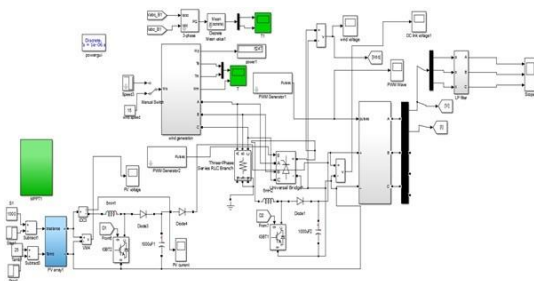


Fig.2.Simulation diagram of proposed system

The simulation diagram of proposed solar PV generation system is as shown in the figure 3.

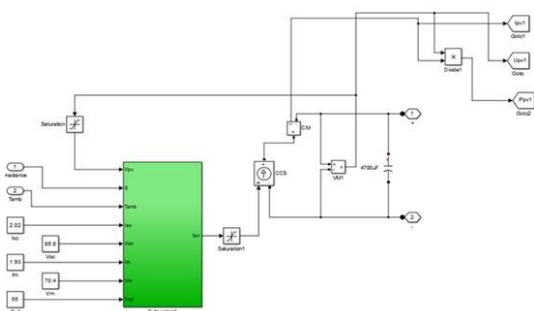


Fig.3.simulation diagram of Solar PV system

The simulation model of DFIG wind power system is as shown in the figure 4.

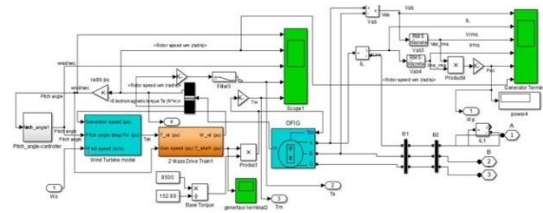


Fig.4.Wind power generation system simulation model

The implemented fuzzy algorithm uses sugeno fis method is implemented as model shown in the figure.5.

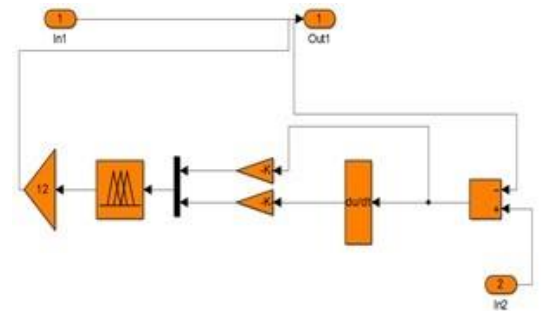


Fig.5.Fuzzy implementation in proposed system

The proposed system is simulated in MATLAB simulation software. The results are shown and discussed in next section.

Simulation Results and Output Waveform

The reproduction is aggregated in MATLAB reenactment programming the results are examined in this part.

CASE 1: POWER GENERATION WITHOT MPPT TECHNIQUE

The breeze speed is first shifted and yield is generator, at

15 m/sec the all out framework age is noted. The result sunlight based PV framework voltage is as displayed in the figure 6.

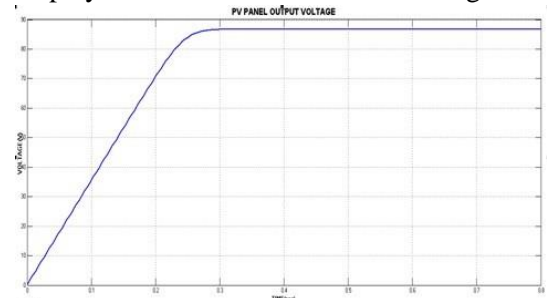


Fig.6.Solar PV output voltage waveform

The output voltage waveform of wind power converted DC output voltage waveform is as shown in the figure 7.

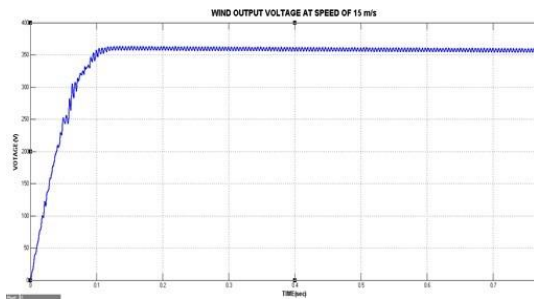


Fig.7. Wind power output voltage waveform

The dc link voltage waveform where solar and wind power generation is coupled is as shown in the figure 8.

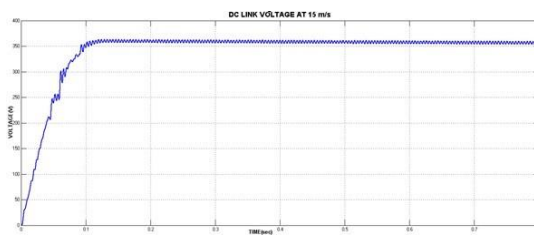


Fig.8.DC link output voltage waveform for Wind power system

The output DC voltage waveform is as shown in the figure 9.

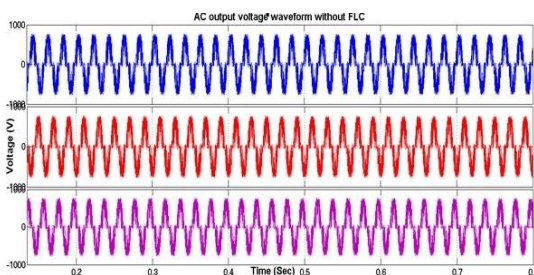


Fig.9.three phase output voltage waveform

It can be observed from the figure that the output is not a pure AC but it generates amplitude of about 700 volt AC output.

CASE 2: POWER GENERATION WITH FUZZY MPPT.

In this case the same system is modeled with FUZZY system implemented in PWM generation for inverter circuit for AC power generation. The output wind power output voltage waveform is as shown in the figure 11.

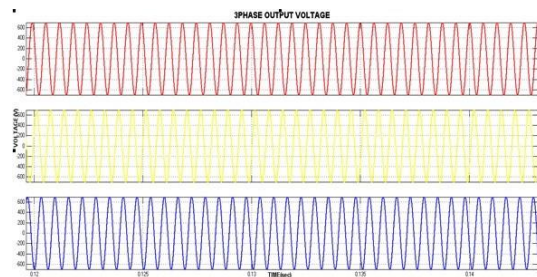


Fig.10.Three phase output voltage waveform

By contrasting case 1 and 2, it very well may be inferred that utilizing fluffy calculation the result voltage waveform is kept up with steady of around 700 voltages AC fundamentally diminished sounds and wave content.

CASE 3: Power age in 8 m/sec breeze speed

The breeze speed is shifted and the result is checked for examination. The result doesn't change and keep up with at 700 voltage AC yield waveform is produced. The result voltage can be checked from the figure 11.

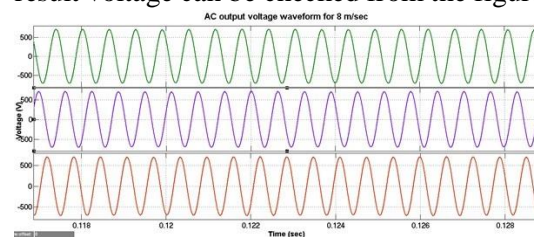


Fig.11. AC output voltage waveform in 8 m/sec

CASE 4: POWER GENERATION IN 12 m/sec

The AC output voltage waveform is maintained at 12 m/sec wind speed is as shown in the figure 12.

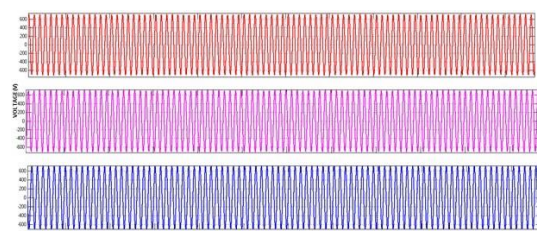


Fig.12. Three phase AC voltage output waveform with 12 m/sec wind speed

From the output in all the cases generated in this section the conclusions are made in the next section.

Conclusion

A sunlight based PV and wind coordinated half breed power age framework at different condition is reproduced and utilizing proposed MPPT method is executed for improved proficiency. The framework is planned utilizing MATLAB/Simulation programming as referenced in the past segment.

In this paper above proposed system is rehashed for different cases to find the distinction in power age and variety is likewise estimated. From the result waveforms and results produced in the past segment the fluffy carried out proposed framework gives three stage voltage with less wave and music and in particular it keeps 700 voltage AC for variable speed. In this paper for 8, 12 and 15 m/sec breeze speed for wind turbine age is recreated and yield is seen to be steady.

References

- [1] R.G. del Valle, M. Cotorogea, B. Rabelo and W. Hofmann, On the emulation of an isolated wind energy conversion system: experimental results, *Proc. IEEE Electronics, Robotics and Automotive Mechanics Conf. CERMA09*, (2009), 462–467.
- [2] N.A. Orlando, M. Liserre, R.A. Mastromauro and A. Dell'Aquila, A survey of control issues in PMSG-based small wind turbine system, *IEEE transactions on Industrial Informatics*, 9(3)(2013), 1211-1221.
- [3] Jeyashree Arthanareeswaran, Bavithra Karunanidhi, Sowmiya Muruganantham Subash Kumar C S, Automatic Vehicle Accident Indication and Reporting System for Road Ways Using Internet of Things *International Journal of Safety and Security Engineering* 11 (No. 3), pp. 269-27
- [4] S. Sharma and B. Singh, Asynchronous generator with battery storage for standalone wind energy conversion system, *IEEE Ninth International Conference on Power Electronics and Drive Systems(PEDS)*, 345-350.
- [5] I. Penava, S. Galijasevic, A. Muharemovic and M. Penava, Optimal design and demonstrative application of standalone hybrid renewable energy system, *IEEE International Energy Conference(ENERGYCON)*, (2014), 960-967.
- [6] N. Adhikari, B. Singh, A.L. Vyas and A. Chandra, Analysis, design and control of a standalone hybrid renewable energy conversion system, *4th IEEE International Power Electronics for Distributed Generation Systems (PEDG)*, (2013), 1-8.
- [7] Venkatesan, M., Subash Kumar, C. S., & Sathiyathan, M. (2020). A Step By Step Design of PV System: A Research Approach For Engineering Graduates. *Journal on Future Engineering & Technology*, 16(1).
- [8] Emmanouil A. Bakirtzis and Charis Demoulias, Control of a micro gridsupplied by renewable energy sources and storage batteries, *XXth International Conference on Electrical Machines (ICEM)*, (2012), 2053- 2059.
- [9] Chen Jian, Che Yanbo and Zao Lihua, Design and Research of Off-grid Wind-Solar Hybrid Power Generation Systems, *4th International Conference on Power Electronics Systems and Applications (PESA)*, (2011), 1-5.
- [10] Fernando Ornelas-Tellez, Optimal Control for a Renewable-energy based Micro-grid, *Special session on renewable energy ROPEC*, (2014). O Sai Tharun, S Shiva Kumar, K P Prasad Rao, "Smart Home Switching using Automation for Energy Management System", *Jour. of Adv. Research in Dynamical & Control Systems*, Vol. 12, Iss. 2, pp. 1414-1420, April 2020.
- [11] Prakash R.B.R., Srinivasa Varma P, Pandian A., Prasad Rao K.P., "Model reference adaptive system (MRAS) technique for sensorless scalar control of induction motor", *International Journal of Scientific and Technology Research*, Vol. 9, Iss. 3, pp. 3193-3198, March 2020.
- [12] K. P. Prasad Rao, P. Srinivasa Varma, "Five Phase Distribution Static Compensator in Five Phase Distribution System", *International Journal of Advanced Trends in Computer Science and Engineering*, Volume 8, Issue 6, Nov - Dec 2019, pp 3351-3356.
- [13] P. Venkatesh, B. Venu Gopal Reddy, K. P. Prasad Rao, "Controlling of Wireless Electric Vehicle Charging with Five Phase Inductively Coupled Resonant Converter", *International Journal of Innovative Technology and Exploring Engineering*, Vol. 8, Issue 6, April 2019, ISSN: 2278-3075, pp 965-970.
- [14] J. Ajay Kumar, T. Sai Sourav, K. P. Prasad Rao, "Observation of P-V and I-V characteristics before and after partial shadow effect on the photovoltaic array using boost converter", *International Journal of Engineering & Technology (UAE)*, Vol. 7, Issue. 1.8, 2018, ISSN: 2227-524X.
- [15] K. P. Prasad Rao, K. Harinadha Reddy, M. Arun Kumar, G. Sujatha, "A Novel Five Phase Dynamic Voltage Restorer to Improve Power Quality in Five Phase System for Industrial Loads," *International Journal of Control Theory and Applications (IJCTA)*, Vol. 10/2017, No. 39, ISSN: 0974-5572.

- [16] K. P. Prasad Rao, T. Hari Hara Kumar, I. Raghunadh, "A Narrative Approach to Five Phase Transmission System," International Journal for Modern Trends in Science and Technology (IJMTST), vol. 2, Issue: 6, ISSN: 2455-3778, June 2016.
- [17] Ch. Prasad, K. P. Prasad Rao, "Multiphase Bidirectional Flyback Converter Topology for Induction Motor Drive", a paper published in IJMER.
- [18] M. Deepthi, K. P. Prasad Rao, "Multilevel STATCOM Based on PID and Fuzzy Control," Indian Journal of Science and Technology, Vol. 9, Issue: 25, ISSN: 0974-5645, July 2016.
- [19] S. Vishnu Madhuri, K. Sruthi, P. Manoj Kumar, K. P. Prasad Rao, "Six Phase Transformer," paper published in Advances in Engineering Applications (Proscience Journal), vol-5, e-ISSN: 2454-3357, 2015.
- [20] Rajana Pavan Kumar, G V S Sai, K. P. Prasad Rao, "An Three Phase to Six Phase Transformer," Accepted by Joint International Conference on Artificial Intelligence and Evolutionary Computations in Engineering Systems (ICAIECES-2017) & Power, Circuit and Information Technologies (ICPCIT-2017) organized by Madanapalle Institute of Technology & Science (MITS), Madanapalle, India during April 27-29th 2017, which is published by International Journal of Applied Engineering and Research (IJAER).
- [21] Sandeep Polina, Pavan Kumar Barathula, K. P. Prasad Rao, "Autonomous Obstacle Avoiding and Path Following Rover," Accepted by Joint International Conference on Artificial Intelligence and Evolutionary Computations in Engineering Systems (ICAIECES-2017) & Power, Circuit and Information Technologies (ICPCIT-2017) organized by Madanapalle Institute of Technology & Science (MITS), Madanapalle, India during April 27-29th 2017, and it is published in International Journal of Pure and Applied Mathematics, Vol. 114, No. 9, 2017, ISSN: 1311-8080 (Printed Version), ISSN: 1314-3395 (On-line Version), pp: 271-281
- [22] Dr. K. Harinadha Reddy, T. Raghu, K. P. Prasad Rao, "Voltage Control of DC to DC Converter in Integrated Renewable Energy System through Fuzzy based GA", Fifth International Conference on Advances in Electrical Measurements and Instrumentation Engineering – EMIE 2016, McGraw Hill Education, Professional, pp. 343-348.
- [23] P. Aravind, K. Ashok, K. P. Prasad Rao, "A Novel Approach to Five Phase Transmission System" paper presented in the national conference on Science & Technology Exploration at Aryabatta Institute of Technology & Science, Rangareddy Dist, 2013-14.
- [24] Md Abdul Ahad, Ch Lakshmi Durga, K L Amrutha Varshini, K P Prasad Rao, S Rajasekhar, "Fuzzy Based Modeling & Analysis of Long-distance AC Power Transmission Line with Fault Detection", Jour. of Adv. Research in Dynamical & Control Systems, Vol. 12, Iss. 2, pp. 1521- 1525, April 2020.