

DESIGN AND FABRICATION OF SMART ENVIRO GUARDIAN

Ms. R. Priyadharshini¹, Chandru P², Cibidharan P³, Deepakkumar G⁴

^{1,2,3,4} Department of Mechatronics Engineering

¹ Associate Professor, Sri Krishna College of Engineering and Technology, Coimbatore, Tamil Nadu

^{2,3,4} Sri Krishna College of Engineering and Technology, Coimbatore, Tamil Nadu

¹priyadharshinir@skcet.ac.in, ²727721eumt023@skcet.ac.in, ³727721eumt026@skcet.ac.in,

⁴727721eumt027@skcet.ac.in

Abstract

This project tackles the challenge of maintaining a comfortable and healthy indoor environment in the face of unpredictable weather conditions. The primary objective is to develop an automated weather monitoring system integrated with a humidifier, leveraging Internet of Things (IoT) technology and a suite of sensors including the DHT11 for temperature and humidity, a rain sensor, an LDR sensor, and a BMP180 barometric pressure sensor. The system aims to monitor real-time weather data and adjust indoor conditions accordingly, enhancing comfort and reducing health risks such as respiratory issues, allergies, and mold growth. Additionally, it provides remote monitoring and real-time alerts through IoT connectivity, improving user convenience and energy efficiency. The methodology includes detailed requirement analysis, hardware and software development, testing, and deployment. This project promises to significantly improve indoor environmental quality, especially in regions with erratic weather patterns, by providing a robust, adaptable solution.

Keywords: Automated Weather Monitoring, Climate Control, IoT Technology, Humidifier, DHT11 Sensor, Rain Sensor, LDR Sensor, Energy Efficiency

Introduction

Maintaining a stable indoor environment is crucial for health and comfort, particularly in areas with fluctuating weather conditions. Conventional climate control systems often lack the adaptability needed for sudden weather changes. This project introduces an innovative solution: an automated weather monitoring system integrated with a humidifier, employing IoT

technology to offer real-time environmental control. The system's design and implementation address the limitations of traditional methods and aim to enhance overall indoor environmental quality.

Materials and Methods

Materials

Microcontroller: ESP8266

Specifications: Integrated Wi-Fi module, 80 MHz clock speed, 17 digital I/O pins, 1 analog input, USB-to-Serial adapter for programming.

Humidifier: HYS-02 Ultrasonic Humidifier

Specifications: 5V DC, 300 mL capacity, ultrasonic mist technology, adjustable mist output

Sensors:

DHT11 Temperature and Humidity Sensor

- **Voltage:** 5V
- **Measurement Range:** 0-50°C (Temperature), 20-90% RH (Humidity)

Rain Sensor

- **Voltage:** 5V
- **Detection:** Raindrop detection, adjustable sensitivity

LDR Sensor

- **Voltage:** 5V
- **Detection:** Ambient light intensity

BMP180 Barometric Pressure Sensor

- **Voltage:** 5V
- **Pressure Range:** 300 to 1100 hPa

Additional Components:

- **Relay Module:** For controlling the humidifier based on sensor data
- **Power Supply:** Stable 5V power supply to ensure consistent operation of all components

Methods

Requirement Analysis: Defined specific requirements for the system based on the desired environmental control capabilities and user needs.

Hardware Selection: Chose and procured sensors, microcontrollers, and humidifiers that meet project specifications and compatibility requirements.

Software Development: Programmed the system using Arduino IDE, implementing algorithms for data processing, decision-making, and control.

System Integration: Assembled and connected hardware components, integrated sensors with the microcontroller, and ensured compatibility with the IoT platform.

Testing: Performed extensive testing to validate system functionality, accuracy, and reliability under various conditions.

Experimentation and Analysis

Experimental Setup: Detailed the setup of the system, including sensor placement, hardware connections, and software configurations. Sensors were strategically positioned to ensure comprehensive data collection.

Data Collection: Described the process of gathering real-time data from sensors. The data, including temperature, humidity, rainfall, light intensity, and

pressure, is transmitted to the microcontroller for processing.

Data Analysis: Explained the data analysis process, including comparison with predefined thresholds and environmental parameters. This analysis triggers corrective actions such as adjusting temperature, humidity, or activating the humidifier.

Results and Discussion

Results: Summarized findings from experiments, highlighting the system's performance in maintaining indoor climate conditions. Results showed accurate data collection and effective climate adjustments.

Discussion: Interpreted the results, discussing the system's impact on indoor comfort and health. Evaluated the effectiveness of automated adjustments and remote monitoring features. Addressed challenges faced during implementation and proposed solutions.

Working Principle: The automated weather monitoring system operates based on real-time data collection, analysis, and automated control mechanisms:

Real-time Data Collection: Sensors collect data on temperature, humidity, rainfall, light levels, and atmospheric pressure.

Data Analysis: The system processes this data, comparing it to predefined thresholds to determine necessary actions.

Automated Control Mechanisms: IoT connectivity allows for remote monitoring and control. The system adjusts settings such as temperature, humidity, and ventilation based on real-time data.

Humidification Control: The humidifier adjusts indoor humidity levels based on data from the DHT11 and rain sensor, preventing issues like dry air or excessive moisture.

Energy Efficiency: Smart algorithms optimize resource use, and features like scheduling and occupancy detection enhance energy efficiency.

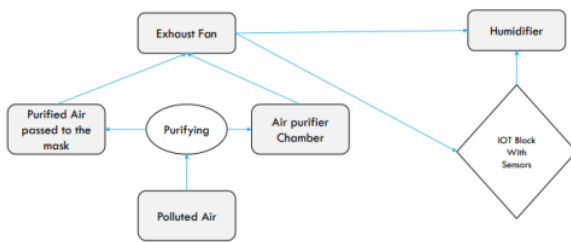


Fig 2. Methodology

Description of Equipment

Provides a comprehensive overview of the equipment used, detailing each component's specifications and operational principles.

ESP8266 Wi-Fi Module

Element: IoT Module

Voltage: 5V

Communication Protocol: Wi-Fi (802.11 b/g/n)

Features: Integrated TCP/IP protocol stack, supports AP, STA, and AP+STA modes, GPIO pins for sensor interfacing, low power consumption.

Working Principle: Connects to a Wi-Fi network and transmits data using TCP/IP. It interacts with microcontrollers and sensors through GPIO pins.

5V Mist Maker Sensor

Element: Mist Maker Sensor

Voltage: 5V

Output: Ultrasonic Mist

Features: Generates mist via ultrasonic technology, operates on low voltage, compact design.

Working Principle: Uses ultrasonic vibrations to atomize water, creating fine mist through piezoelectric element vibrations.

Gas Sensor

Element: Gas Sensor

Voltage: 5V

Detection: Various gases (e.g., CO, LPG, Smoke)

Features: Detects multiple gases, offers analog or digital output, high sensitivity, wide detection range.

Working Principle: Measures changes in electrical conductivity or resistance due to target gases.

BMP180 Barometric Pressure Sensor

Element: Barometric Pressure Sensor

Voltage: 5V

Pressure Range: 300 to 1100 hPa

Features: Measures atmospheric pressure and temperature, high resolution, I2C interface, ultra-low power consumption.

Working Principle: Utilizes piezoresistive effect to measure pressure, converting resistance changes into digital readings.

DHT11 Temperature and Humidity Sensor

Element: Temperature and Humidity Sensor

Voltage: 5V

Measurement Range: 0-50°C (Temperature), 20-90% RH (Humidity)

Features: Measures temperature and humidity simultaneously, digital output, high accuracy, low cost.

Working Principle: Employs capacitive humidity sensor and thermistor, converting variations in capacitance and resistance into digital signals.

Rain Sensor

Element: Rain Sensor

Voltage: 5V

Detection: Raindrop detection

Features: Detects rainfall, adjustable sensitivity, robust design.

Working Principle: Uses capacitive, optical, or conductive methods to measure rainfall, providing output signals proportional to intensity.




Fig 2. Wiring of Project Model




Fig 2. Isometric view of Project Model

Cost Estimation

Accurate cost estimation is crucial for effective project planning and execution. This section covers the principles and methodologies of cost estimation, emphasizing its role in optimizing resource use and ensuring project success. Methods include detailed analysis of component costs, labor, and operational expenses.

Benefits and Recommendations

Benefits

Enhanced Comfort: Maintains optimal indoor conditions for improved occupant comfort.

Health Improvements: Reduces risks related to indoor air quality and humidity, such as respiratory issues and mold.

Energy Efficiency: Uses smart algorithms for efficient resource management, reducing energy consumption.

Remote Monitoring: Provides convenience through remote access and control.

Recommendations

System Enhancements: Integrate additional sensors for more comprehensive monitoring.

User Training: Offer training to help users effectively manage system features.

Maintenance: Regularly update and maintain the system to ensure ongoing performance.

Conclusion

The development of the automated weather monitoring system integrated with a humidifier represents a significant advancement in managing indoor climate control in the face of unpredictable weather conditions. By leveraging an array of sensors—including the DHT11 for temperature and humidity, the BMP180 for barometric pressure, and a rain sensor for precipitation—the system effectively collects and analyzes real-time environmental data. This data-driven approach enables the system to make precise adjustments to indoor conditions, enhancing comfort and mitigating health risks such as respiratory issues, allergies, and mold growth. The integration of the ESP8266 microcontroller and IoT technology further enhances the system's functionality by allowing users to remotely monitor and control their indoor environment, offering unprecedented convenience and control.

Furthermore, the project emphasizes energy efficiency through its smart control algorithms, which optimize heating, cooling, and humidification processes to reduce energy consumption while maintaining optimal indoor conditions. This focus on energy efficiency not only aligns with contemporary environmental goals but also provides cost-saving benefits for users. Looking to the future, the system sets a strong foundation for further advancements in smart home technology, including potential integrations with more sophisticated analytics and additional smart functionalities. Overall, this project showcases a practical and innovative solution for improving indoor climate management and contributes valuable insights to the field of smart environmental control.

References

- [1] Yang, B. F., et al. "Review of research on air-conditioning systems and indoor air quality control for human health." *International Journal of Refrigeration* 32.1 (2009): 3-20.
- [2] Cai, D., et al. "Performance analysis of a novel heat pump type air conditioner coupled with a liquid dehumidification/humidification cycle." *Energy Conversion and Management* 148 (2017): 1291-1305.
- [3] Baughman, A., and E. A. Arens. "Indoor humidity and human health--Part I: Literature review of health effects of humidity-influenced indoor pollutants." *ASHRAE Transactions* 102 (1996): 192-211.

- [4] Soentpiet, R. *Advances in Kernel Methods: Support Vector Learning*. MIT Press, 1999.
- [5] Li, B., et al. "Design of the intelligent air humidifier." (2016): 110-112.
- [6] Ku, K. L., et al. "Automatic control system for thermal comfort based on predicted mean vote and energy saving." *IEEE Transactions on Automation Science and Engineering* 12.1 (2014): 378-383.
- [7] Melo, T. P. S., F. M. Avila, and L. F. Avila. "Power Strip Automation with Internet of Things."