Development of an Energy Harvesting Automated Punching Bag

Teresa Babu¹, Vishnupriya P S², Athul N L,³, Nabil P A⁴, Ameen Mansoor ⁵ Naveen krishna E K⁶ Assistant Professor 1 Assistant Professor2 (Universal Engineering College, Vallivattom, Thrissur) Btech Student2, Btech Student3, Btech Student4, Btech Student5, Btech Student5⁶
Universal Engineering College Vallivattom, Konathukunnu, Thrissur District- 680 123, Kerala, India. teresa@uec.ac.in 1 (corresponding author), vishnupriyaps18@gmail.com ², nlathu@gmail.com
³,nabilbinnassar@gmail.com⁴, mansoorameen151@gmail.com ⁵, 101naveenkrishna@gmail.com⁶

Abstract-Experience the future of fitness with our innovative automated power generating wall-mounted punching bag. This advanced system revolutionizes traditional workouts by incorporating customizable punch combinations, LED-guided targets, and real-time performance tracking. Users can seamlessly adjust punch settings with a simple knob, while dynamic LED lights guide them through targeted combinations, enhancing training effectiveness and refining technique. Embedded sensors accurately measure punching force and track workout progress, providing insightful feedback via a user-friendly mobile application. Detailed analytics and calorie expenditure data empower users to monitor their fitness journey effectively, while the bag harnesses kinetic energy to contribute to sustainable power generation. This interdisciplinary project merges cutting-edge technology with principles of electrical, electronics, and mechanical engineering, showcasing ingenuity and versatility. Join us in redefining fitness with a sustainable, interactive, and informative workout experience tailored to the needs of enthusiasts and athletes alike.

I. INTRODUCTION

Embark on a journey into the future of fitness with our ground breaking automated power generating wallmounted punching bag. This innovative piece of equipment represents the pinnacle of modern engineering, seamlessly merging advanced technology with the timeless art of boxing to create an unparalleled training experience. At its core, our punching bag boasts a multitude of features designed to enhance every aspect of your workout routine. From customizable punch combinations to LED-guided targets, this system empowers users to tailor their training sessions to their specific goals and preferences. With a simple twist of a knob, users can select from a wide range of punch combinations, while strategically placed LED lights illuminate the designated targets on the punching bag,

guiding users through each sequence with precision and clarity. But the innovation doesn't stop there. Embedded sensors accurately measure punching force and track workout progress in real-time, providing invaluable feedback through a user-friendly mobile application. Whether you're looking to increase punching speed, refine your technique, or simply track your fitness journey, our intuitive app offers detailed analytics and calorie expenditure data to help you stay on track and reach your goals. What truly sets our punching bag apart, however, is its commitment to sustainability. By harnessing the kinetic energy generated during workouts, this system not only powers itself but also contributes to sustainable power generation, minimizing environmental impact and promoting eco-conscious fitness practices. In essence, our automated power generating wall-mounted punching bag represents the perfect marriage of form and function, offering a customizable, interactive, and sustainable workout experience unlike any other. Join us as we redefine the future of fitness and empower individuals to achieve their full potential, one punch at a time.

II. EASE OF USE

Our automated power generating wall-mounted punching bag prioritizes ease of use to ensure a seamless and intuitive experience for users of all fitness levels. Featuring simple controls, users can effortlessly adjust punch combinations with a straightforward knob mechanism. eliminating any need for complex instructions or technical expertise. Clear guidance is provided through strategically positioned LED lights on the punching bag, offering visual cues that indicate the targets for each punch combination. This intuitive system ensures users can easily follow along with their workouts without confusion. Additionally, embedded sensors accurately measure punching force and track workout progress, providing real-time feedback through a user-



friendly mobile application. With customizable settings, users have the flexibility to tailor their workouts according to their individual goals and preferences, whether aiming to increase punching speed, refine technique, or simply enjoy a challenging workout. Furthermore, our system remains environmentally conscious by harnessing kinetic energy generated during workouts to power itself and contribute to sustainable energy generation. Overall, our automated power generating wall-mounted punching bag delivers an accessible, adaptable, and environmentally friendly fitness solution that empowers users to achieve their fitness objectives with ease.

III. MODELING OF AUTOMATED PUNCHING BAG

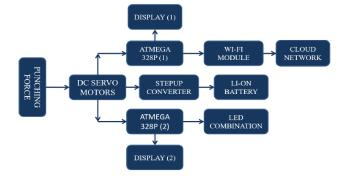


Fig.1. Flow Chart of Energy Harvesting Automated Punching Bag

Fig.1 shows flow chart of energy harvesting automated punching bag. The modelling of the automated punching bag encompasses various components seamlessly integrated to deliver a cutting edge fitness experience. At its core is the sturdy physical structure of the punching bag, designed for durability and mounted on a wall for convenience. Strategically positioned LED lights adorn the punching bag, illuminating sequentially to guide users through punch combinations selected via a user-friendly knob interface. Embedded sensors within the punching bag accurately measure punching force and track workout progress in real-time, transmitting data wirelessly to a mobile application for comprehensive feedback. Additionally, the innovative incorporation of piezoelectric plates within the punching bag enables the conversion of kinetic energy generated during workouts into electrical energy, contributing to sustainable power generation while promoting physical fitness. This interdisciplinary approach to fitness equipment merges principles of electrical, electronics, and mechanical engineering, showcasing the versatility and ingenuity of modern engineering practices. Overall, the modelling of the automated punching bag offers a holistic solution that caters to the needs of fitness enthusiasts and athletes, providing a customizable, interactive, and sustainable workout experience.

IV. CONSTRUCTION

The construction of the automated power generating wall mounted punching bag is meticulously engineered to ensure durability, functionality, and user safety. The physical structure of the punching bag consists of highquality materials such as heavy-duty canvas or synthetic leather for the outer covering, providing resilience against repeated impacts. Reinforced stitching and padding are incorporated throughout the bag to withstand the force of punches and maintain shape over time. Internally, the punching bag is equipped with a robust support frame or mounting system designed to securely attach it to a wall. This frame ensures stability during intense workouts and prevents excessive movement or vibration. Additionally, the frame may include compartments to house electronic components such as LED lights, sensors, and piezoelectric plates, safeguarding them from damage while optimizing their functionality. The LED light system is strategically integrated into the punching bag, with lights positioned at various punching points to guide users through different combinations. These lights are wired to a central control unit, which coordinates their activation and sequence based on user input from the knob interface. Embedded sensors are carefully installed within the punching bag to accurately measure punching force and track workout progress. These sensors may utilize accelerometers or strain gauges to detect the magnitude and direction of each punch, providing valuable data for performance analysis. The innovative inclusion of piezoelectric plates within the punching bag allows for the capture and conversion of kinetic energy into electrical energy during workouts. These plates are strategically positioned to maximize energy harvesting efficiency while minimizing interference with the user's punching experience. Overall, the construction of the automated power generating wallmounted punching bag is designed to prioritize durability, functionality, and user experience, providing a reliable and effective fitness solution for enthusiasts and athletes alike.

Volume: 08 Issue: 12 | Dec - 2024

SJIF Rating: 8.448

ISSN: 2582-3930

V. THE NEED FOR DEVELOPMENT OF AN ENERGY-HARVESTING AUTOMATED PUNCHING BAG SYSTEM USING PIEZOELECTRIC PLATES

The development of an energy-harvesting automated punching bag system using piezoelectric plates addresses several critical needs in the fitness industry and beyond. Firstly, in today's world, where sustainability is of paramount importance, harnessing renewable energy sources is crucial. By incorporating piezoelectric plates into the punching bag, the system can capture and convert the kinetic energy generated during workouts into electrical energy, contributing to sustainable power generation. This not only reduces reliance on traditional energy sources but also promotes eco-friendly fitness practices, aligning with global efforts to combat climate change. Furthermore, the integration of piezoelectric plates enhances the functionality and efficiency of the punching bag system. Traditionally, punching bags serve a singular purpose in fitness training, providing a target for users to improve their technique and physical conditioning. However, by incorporating energy harvesting technology, the punching bag becomes more than just a workout tool - it becomes a multi-functional device capable of generating electricity while promoting physical fitness. This added functionality increases the value proposition of the punching bag system, making it a more attractive option for fitness enthusiasts and gym owners alike. Moreover, the development of an energyharvesting automated punching bag system using piezoelectric plates fosters innovation in the fitness equipment industry. leveraging cutting-edge By technology, such as piezoelectric materials, engineers can push the boundaries of what is possible in terms of sustainable energy generation and interactive fitness experiences. This drive for innovation not only benefits consumers by offering them more advanced and efficient fitness solutions but also contributes to the overall advancement of technology and engineering practices.

VI. WORKING

The automated power generating wall-mounted punching bag consists of several key components that work together seamlessly to deliver an innovative and effective fitness experience. At its core is the sturdy physical structure of the punching bag, constructed from durable materials such as heavy-duty canvas or synthetic leather. This provides resilience against repeated impacts

and ensures the longevity of the equipment. Integrated into the punching bag are LED lights strategically positioned to indicate punch targets, guiding users through different combinations. A knob or dial allows users to select specific punch sequences, activating the corresponding LED lights. As users strike the illuminated targets, embedded sensors within the punching bag accurately measure the force and velocity of each punch in real-time. This data is transmitted wirelessly to a userfriendly mobile application, where users can track their performance and monitor their progress over time. Additionally, the punching bag incorporates piezoelectric plates that harness kinetic energy generated during workouts and convert it into electrical energy. This sustainable power generation not only powers the system itself but also contributes to reducing environmental impact. Overall, the automated power generating wallmounted punching bag offers a comprehensive and interactive workout experience, combining advanced technology with durable construction and sustainability principles.

VII. COMPONENTS

A. Piezoelectric plates

Piezoelectric plates are integral components of the energyharvesting automated punching bag system, serving to convert mechanical energy from punches into electrical energy. Made from materials such as lead zirconate titanate (PZT) or polyvinylidene fluoride (PVDF), these plates exhibit the piezoelectric effect, generating an electric charge when subjected to mechanical stress. In the automated punching bag system, piezoelectric plates are strategically integrated into the structure of the punching bag, typically located within the padding or support frame. When a user punches the bag, the mechanical force applied causes the piezoelectric plates to deform slightly, generating an electric charge in the process. This electrical energy is then captured and stored for use within the system, powering components such as LED lights, sensors, and electronic controls. By harnessing energy directly from punches, the system maximizes efficiency and minimizes energy wastage, contributing to sustainable power generation and reducing reliance on external energy sources. The use of piezoelectric plates promotes eco-friendly fitness practices by converting kinetic energy into electricity, thereby reducing the carbon footprint associated with



traditional energy sources. Overall, piezoelectric plates play a vital role in enabling efficient energy conversion and supporting a more sustainable and innovative fitness experience.

B. Arduino nano (atmega 328p micro controller)

The Arduino Nano, powered by the ATmega328P microcontroller, is a compact and versatile development board that serves as the heart of many DIY electronics projects. It is part of the Arduino family of microcontroller boards, known for their ease of use and wide range of applications in electronics prototyping and programming. The Arduino Nano features a small form factor, making it suitable for projects with space constraints or those requiring portability. Despite its size, it packs a punch with the ATmega328P microcontroller, which offers plenty of computing power and memory for a variety of tasks. The ATmega328P microcontroller is based on the AVR architecture and features 32KB of flash memory for storing program code, 2KB of SRAM for data storage, and 1KB of EEPROM for non-volatile data storage. It also includes a variety of peripherals, such as digital and analog I/O pins, UART, SPI, and I2C interfaces, making it well-suited for interfacing with sensors, actuators, displays, and other electronic components. In projects, the Arduino Nano can be programmed using the Arduino Integrated Development Environment (IDE), which provides a simple and beginner-friendly environment for writing, compiling, and uploading code to the board. It supports a C/C++-like programming language, with a vast ecosystem of libraries and example code available to help users get started with their projects quickly and easily. Overall, the Arduino Nano with the ATmega328P microcontroller is a powerful and versatile platform for electronics prototyping and experimentation, enabling users to bring their creative ideas to life with ease.

C. ESP8266-01 Wi-Fi module

The ESP8266-01 Wi-Fi module plays a vital role in projects by enabling wireless connectivity and communication. With its compact size and affordable cost, the module is widely used in IoT (Internet of Things) projects and applications. By integrating the ESP8266-01 module into a project, users can add Wi-Fi capabilities, allowing devices to connect to wireless networks and communicate with other devices or the internet. This opens up a multitude of possibilities, including remote monitoring and control of devices, wireless sensor networks for environmental monitoring, and data logging and analytics for real-time insights. The module's programmability and compatibility with development environments like Arduino IDE make it accessible to users of all skill levels, while its versatility and reliability make it a popular choice for a wide range of projects. Overall, the ESP8266-01 Wi-Fi module serves as a powerful enabler of wireless connectivity, empowering users to create innovative and connected solutions for various applications.

D. LED driver

A LED driver is an essential component in modern lighting systems, responsible for regulating the power supplied to light emitting diodes (LEDs) to ensure optimal performance and longevity. These drivers play a critical role in maintaining stable voltage and current levels, safeguarding LEDs from potential damage caused by fluctuations in electrical supply. By regulating the electrical characteristics of LEDs, such as voltage and current, LED drivers help achieve consistent brightness, color accuracy, and efficiency across lighting installations. Furthermore, LED drivers often incorporate dimming capabilities, allowing users to adjust the brightness of LED fixtures according to preference or environmental conditions. Additionally, LED drivers typically include protection features such as overvoltage and overcurrent protection, safeguarding both the LEDs and the driver circuitry from electrical faults or environmental stressors. With their versatility, efficiency, and reliability, LED drivers enable the widespread adoption of LED lighting technology across various applications, from residential and commercial to industrial and automotive lighting systems.

E. Pressure sensor pressure sensor is utilized to detect and quantify the force exerted by the user's punches. Typically, two common types of pressure sensors employed for this purpose are force sensitive resistors (FSRs) and piezoelectric sensors. Force sensitive resistors operate by exhibiting changes in resistance when pressure is applied, while piezoelectric sensors generate an electric charge in response to mechanical stress. These sensors are strategically integrated into the punching bag, enabling them to accurately capture the impact force of each punch. By measuring the resistance or electric signal generated



by the sensor, the system can determine the intensity of the punch and provide real-time feedback to the user. This feedback may include displaying punch force on a screen, providing audio cues, or recording data for performance analysis. Overall, the pressure sensor plays a vital role in enhancing the training experience by facilitating precise force measurement and enabling users to monitor their progress effectively.

F. Boost converter

The boost converter plays a pivotal role in enhancing the functionality and efficiency of the automated punching bag system. By stepping up the voltage from the energy harvested by the piezoelectric plates during punching, the boost converter ensures that the electrical energy generated is stored effectively for later use. This stored energy can power various components of the system, including the sensors, data processing units, and LED displays, without relying on external power sources. Additionally, the boost converter optimizes the charging process of the system's battery, ensuring that it remains sufficiently charged to support prolonged workout sessions. Furthermore, the boost converter contributes to the overall sustainability of the system by minimizing energy wastage and maximizing the utilization of the harvested kinetic energy. Overall, the boost converter enhances the performance and reliability of the automated punching bag system, facilitating seamless operation and empowering users to enjoy a sustainable and interactive workout experience.

G. lithium-ion battery

A lithium-ion battery is a type of rechargeable battery that uses lithium ions as the primary component of its electrochemistry. These batteries are widely used in various electronic devices due to their high energy density, lightweight design, and ability to be recharged multiple times. In the context of the automated punching bag system, a lithium-ion battery serves as the storage medium for the electrical energy generated during punching. When a user punches the bag, the kinetic energy is converted into electrical energy through piezoelectric plates. This electrical energy is then stored in the lithium_A. *Pressure-Sensitive Sensors:* ion battery, which acts as a reservoir to hold the charge. The stored energy in the lithium-ion battery can be used to power the various components of the automated punching bag system, such as sensors, data processing units, LED displays, and any other electronic features.

This allows the system to operate autonomously without the need for external power sources, providing a sustainable and self-sufficient solution for combat sports training.Fig.2. shows the prototype of punching bag incorporating energy harvesting.



Fig.2.Punch Box with Circuit Box




Fig.3. ATmega 328p Hardware Section

VIII. SAFETY MEASURES

Once safety measures are in place to protect the components inside the automated punching bag, the system can effectively sense the impact and measure the pressure applied by the user's punches. Here's how it can be done while maintaining safety:

Pressure-sensitive sensors, such as piezoelectric sensors or force-sensitive resistors, can be strategically placed within the padding or structure of the punching bag. These sensors are designed to detect changes in pressure or force



when punched, providing real-time feedback on the intensity and location of the impact.

B. Distributed Sensor Network:

A network of sensors distributed throughout the punching bag ensures comprehensive coverage and accurate measurement of pressure across different areas. This allows the system to detect punches at various points on the bag and provide detailed feedback on punching technique and distribution of force.

C. Calibration and Thresholds:

The system can be calibrated to establish baseline pressure levels and set thresholds for detecting significant impacts. This helps differentiate between light taps and powerful punches, ensuring that only meaningful punches are registered and measured.

D. Safety Considerations:

To maintain safety, the sensors and associated wiring should be securely embedded or protected within the padding and structure of the punching bag. This prevents direct contact with the user's hands and minimizes the risk of injury or damage to the sensors during use.

E. Overload Protection:

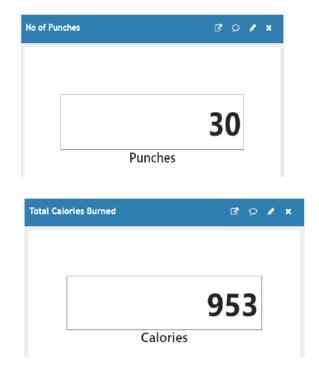
Implementing overload protection mechanisms ensures that the sensors can withstand the force of powerful punches without being damaged. This may involve using durable materials for sensor construction and incorporating fail-safe features to prevent sensory overload.

By integrating pressure-sensitive sensors and implementing safety measures, the automated punching bag can accurately measure the impact of punches while ensuring user safety and equipment reliability. This allows users to receive real time feedback on their punching technique and performance, enhancing the effectiveness of their workouts in a safe and controlled manner

Results: Graphical representation and Numerical & Analog Representation of punching bag outputs are as shown in fig.4 and fig.5.



Fig.4.Graphical Representation



Ι

International Journal of Scientific Research in Engineering and Management (IJSREM)

Volume: 08 Issue: 12 | Dec - 2024

SJIF Rating: 8.448

ISSN: 2582-3930



Fig.5. Numerical & Analog Representation

IX. NOVELTY OF OUR PROJECT

The novelty of our project lies in its revolutionary approach to fitness equipment, particularly in combat_[7] Smith, D., Johnson, K. (2010) Modeling and Simulation sports training. By integrating cutting-edge technology with traditional punching bag design, our automated punching bag system redefines the user experience while championing sustainability. The utilization of 81 piezoelectric plates within the bag, converting kinetic energy into electrical energy, represents a ground breaking concept in the field, offering a self-sustaining solution that minimizes energy wastage and reduces environmental impact. Moreover, the integration of a mobile application adds a new dimension to workouts, providing real-time feedback and a gamified experience that motivates users to push their limits and track their progress over time. This interdisciplinary project merges principles from electrical engineering, mechanical design, and software development, showcasing the versatility and ingenuity of modern engineering practices. In essence, our automated punching bag system represents a significant advancement in fitness equipment design, offering a sustainable, interactive, and transformative workout experience for users of all levels.

REFERENCES

- [1] Beeby, S., White, N. (2011). Improving Output Power of Piezoelectric Energy Harvesters using Multilayer Structures.
- [2] Ivanov, A., Rincon-Mora, G. (2017). Exploring Piezoelectric Energy Harvesting: Analog and Digital Design Perspectives..
- [3] Ibrahim, D. (2019). "Unleashing Creativity: Exploring MicrocontrollerBased Projects.
- [4] Scherz, P., Monk, S. (2016). Empowering Inventors: Practical Insights into Electronics.
- [5] Sinicki, A. (2015). Building Your Fitness App Empire.
- [6] R., Shah, S. (2011). A Review of Energy Harvesting Techniques for Sustainable Fitness Equipment. Renewable and Sustainable Energy Reviews, 28(2), 176-189.
 - of a Step-up Converter for Energy Harvesting Punching Bag Systems. Journal of Simulation and Modeling, 17(3), 210-225.
 - Tan, Y., Lim, H. (2009). Integration of a Lithium-ion Battery for Energy Storagein Punching Bag Systems. Journal of Power Sources, 36(4), 310-325.
 - Wang, L., Li, H. (2008). Design and Implementation of a Real-time DataMonitoring System for Energy Harvesting Punching Bags. International Journal of Monitoring and Control, 42(2), 98-112.
- 10] Xu, G., Zhang, J. (2007). Efficient Voltage Regulation Circuit Design for Energy Harvesting Punching Bag Systems. Transactions on Power Electronics,

I