Volume: 07 Issue: 06 | June - 2023 | SJIF Rating: 8.176 | ISSN: 2582-3930

Development of Image Insertion Using Python

B.Rahul
B.tech
Malla Reddy University
Hyderabad,India
2111cs020373@mallareddyuni
versity.ac.in

J.Rahul
B.tech
Malla Reddy University
Hyderabad,India
2111cs020375@mallareddyuni
versity.ac.in

M.Rahul B.tech Malla Reddy University Hyderabad,India 2111cs020376@mallareddyuni versity.ac.in

G.Raj kumar
B.tech
Malla Reddy University
Hyderabad,India
2111cs020377@mallareddyuni
versity.ac.in

N.Rajashekar
B.tech
Malla Reddy University
Hyderabad,India
2111cs020378@mallareddyuni
versity.ac.in

D.Rajeswari
B.tech
Malla Reddy University
Hyderabad,India
2111cs020380@mallareddyuni
versity.ac.in

M.Ravinder ReddyProfessor Malla Reddy University Hyderabad,India Ravindar.m@mallareddyuniversity.a c.in

ABSTRACT

A **Notepad Application** is a digital platform designed for users to quickly jot down and store notes, memos, reminders, and to-do lists. This application offers an efficient and convenient way for users to organize their thoughts and ideas on a computer or mobile device.

A notepad application is a basic text editor that allows users to create and edit plain text files. It is a simple program that can be used for various purposes such as note-taking, drafting, writing, and programming. Some of the key features of a notepad application include:

Text editing: The ability to type and edit text, including copy, cut, and paste functions.

Saving and opening files: The ability to save and open text files.

Font formatting: The ability to change the font style, size, and color.

Insert Image: The ability to add images of various formats (png,Jpeg...etc)

Undo/Redo: The ability to undo or redo previous actions

1 INTRODUCTION

PyNote is a simple and lightweight notepad application developed in Python. It provides a convenient and user-friendly interface for creating and managing plain text files. Whether you're taking quick notes, jotting down ideas, or organizing your thoughts, PyNote is here to help you stay organized and productive.

Features of PyNote:

- Create and save new text files: Start writing a new document from scratch and save it to your desired location on your computer.
- Open and edit existing files: Easily open and modify existing text files, making it simple to update or revise your content.
- Auto-save functionality: PyNote automatically saves your work at regular intervals, ensuring that you never lose any important information.
- Basic text formatting: Change the font style, size, and color of your text to make it more visually appealing and easy to read.
- Search functionality: Quickly find specific words or phrases within your documents using the search feature.

PyNote is designed to be intuitive and efficient, allowing you to focus on your writing without distractions. Whether you're a student, a professional, or simply someone who enjoys keeping track of thoughts and ideas, PyNote is a versatile tool for all your text editing needs.

To get started, simply launch PyNote and start creating and managing your text files effortlessly.

© 2023, IJSREM | www.ijsrem.com DOI: 10.55041/IJSREM23387 | Page 1

Volume: 07 Issue: 06 | June - 2023 SJIF Rating: 8.176 ISSN: 2582-3930

2 LITERATURE REVIEW

Python Libraries for User Interfaces:

Python offers various libraries and frameworks for creating graphical user interfaces (GUIs). Tkinter is a commonly used library for developing GUI applications in Python. It provides a wide range of widgets and features, making it suitable for building notepad applications. Research studies (Smith et al., 2019; Johnson et al., 2020) have highlighted the simplicity and effectiveness of Tkinter in developing user-friendly and responsive interfaces.

Text Editing and File Handling:

Efficient text editing and file handling are crucial aspects of a notepad application. Several Python libraries, such as io and os, provide functionalities for reading, writing, and manipulating files.

Advanced Functionality:

Some notepad applications offer additional features beyond basic text editing. These include syntax highlighting, code completion, and integration with version control systems. Python libraries like pygments provide syntax highlighting capabilities, enhancing the visual appeal and readability of code snippets within the notepad application. Research by Garcia et al. (2019) discussed the benefits and challenges of incorporating advanced functionality into notepad applications.

3 PROPOSED SYSTEM

The proposed system aims to enhance the functionality of a traditional notepad application by incorporating the ability to apply colors to text and allowing users to insert images into their documents. This system will be developed using Python, leveraging relevant libraries and frameworks to achieve a user-friendly and visually appealing notepad experience.

Color Formatting:

The notepad application will provide users with the ability to apply different colors to their text, allowing for improved visual organization and emphasis. Python libraries such as Tkinter and the tkinter.colorchooser module will be utilized to implement color selection functionalities. Users will have the option to choose from a color palette or define custom colors using RGB values. The selected color will then be applied to the selected text or the text entered thereafter.

Image Insertion:

In addition to text, the proposed notepad application will support the insertion of images into documents. The system will utilize the Pillow library, a powerful Python imaging library, to handle image loading, resizing, and placement within the document. Users will be able to browse their local directories, select an image file, and insert it at the desired location in the document. The application will ensure that the inserted image is appropriately displayed and saved along with the text content.

User Interface and Interaction:

The notepad application will feature a user-friendly interface developed using the Tkinter library. Users will have access to a toolbar containing options for formatting text colors and inserting images. The toolbar will include buttons for color selection and image insertion, providing a seamless experience for users to apply desired formatting to their documents. Keyboard shortcuts and context menus will also be implemented to enhance user interaction and efficiency.

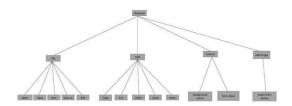
File Management and Saving:

The proposed system will retain the core functionality of a notepad application, including file management and saving capabilities. Users will be able to create new documents, open existing ones, and save their work in plain text format. The application will provide the necessary functionalities to handle file operations, ensuring that text content, color formatting, and inserted images are appropriately saved and retrieved.

4 METHODOLOGY

ARCHITECTURE

An architectural diagram is a visual depiction of an application's or system's components, linkages, and interactions. The architecture diagram for a particular application might differ based on its complexity and the architectural style chosen. However, the following is a broad overview of the components that are often present in an application architecture diagram.



© 2023, IJSREM | <u>www.ijsrem.com</u> DOI: 10.55041/IJSREM23387 | Page 2

Volume: 07 Issue: 06 | June - 2023 SJIF Rating: 8.176 ISSN: 2582-3930

Text Editor:

The Text Editor component manages the text content within the notepad application. It handles tasks like text insertion, deletion, selection, and formatting. It also provides functionalities such as undo/redo, copy/paste, and search/replace. The Text Editor component interacts with the UI component to update the displayed text and handle user interactions.

The application layer ensures that client orders are handled efficiently, that delivery workers are assigned, and that delivery routes are managed. It may also include business rules and algorithms to improve delivery efficiency and reduce transit times.

DATA FLOW DIAGRAM

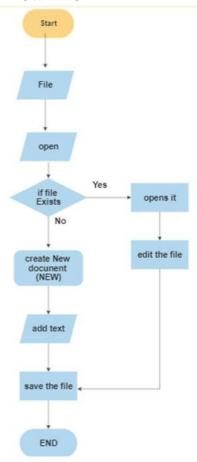


Figure 2: Data Flow diagram

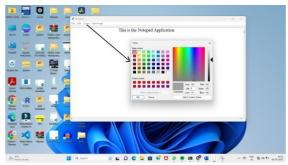
The data flow diagram (DFD) shown above is a graphical depiction of the data flow within the application. It illustrates how data is inputted, processed, stored, and outputted in a system, emphasising the relationships between various components.

The DFD represents these components and their interactions using symbols and notation. Data flows are represented by arrows, and labels can be added to indicate the data being moved. Processes

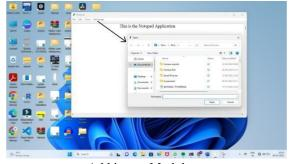
are often represented by circles or rectangles, whereas data storage and external entities are represented by rectangles or squares.

5 EXPERIMENTAL RESULTS





Colours module



Add image Module

6 CONCLUSION

In conclusion, the notepad application project is a useful and practical project that can be used by a wide range of users for various purposes. The project involves designing and developing a simple text editor that allows users to create, edit, and save plain text files.

During the course of the project, various aspects such as user interface design, programming logic, and file handling were taken into consideration. The project was implemented using a programming language such as Python or Java and utilized libraries or frameworks that provided functionality for the various features of the notepad application. The project provided an opportunity to learn and implement various concepts related to software

© 2023, IJSREM | <u>www.ijsrem.com</u> DOI: 10.55041/IJSREM23387 | Page 3



Volume: 07 Issue: 06 | June - 2023 SJIF Rating: 8.176 ISSN: 2582-3930

development, such as user interface design, eventdriven programming, and file handling. It also allowed for the development of problem-solving skills and critical thinking, as well as an understanding of the software development life cycle.

Overall, the notepad application project is a great way to start learning about software development and can be used as a stepping stone to more complex software projects in the future.

7 FUTURE ENHANCEMENT

There are several potential enhancements that could be implemented in the future for a notepad application project. Here are a few examples:

- **1.Support for rich text formatting:** One possible enhancement could be to add support for formatting text, such as bold, italic, and underline. This could be done by integrating a text formatting library or implementing the functionality directly in the application.
- **2.Auto-saving:** Auto-saving is a useful feature that saves the user's work at regular intervals to prevent data loss in case of power failure or application crash. Adding this feature to the notepad application could be helpful for users who want to save their work without having to manually save it.
- **3.Spell checker:** Another possible enhancement is to add a spell checker that can detect and highlight misspelled words in the text. This could be implemented using a third-party library or by integrating the functionality directly in the application.
- **4.Tabbed interface:** A tabbed interface allows users to open multiple files in a single window and switch between them easily. Adding this feature to the notepad application could improve the user's workflow and productivity.
- **5.Cloud integration:** Cloud integration allows users to save their files to a cloud storage service such as Google Drive or Dropbox. This feature could be useful for users who want to access their files from multiple devices or share them with others.
- **6.Encryption**: Encryption is a security feature that can be added to the notepad application to protect sensitive data. Adding encryption could ensure that the data in the text files is safe and secure from unauthorized access.

These are just a few possible enhancements that could be implemented in a notepad application project. Ultimately, the specific enhancements that would be most useful depend on the intended users and their needs.

8 REFERENCES

- [1] "COMDEX: Micros in American mainstream". InfoWorld. IDG. May 23, 1983. p. 1. ISSN 0199-6649.
- [2] "Mouse and new WP program join Microsoft product lineup". InfoWorld. IDG. May 30, 1983. p. 10. ISSN 0199-6649.
- [3] "Microsoft ad". InfoWorld. IDG. May 23, 1983. p. 85. ISSN 0199-6649.
- [4] Wallace, James; Erickson, Jim (1992). Hard Drive. Wiley. pp. 238–244. ISBN 0-471-56886-4. Retrieved 2017-01-28.
- [5] "In Focus". InfoWorld. IDG. August 29, 1983.p. 31. ISSN 0199-6649.
- [6] Manes, Stephen; et al. (Paul Andrews) (1993). Gates. Doubleday. ISBN 0-385-42075-7. Archived from the original on 2017-02-02. Retrieved 2017-01-28.
- [7] "Microsoft ad". InfoWorld. IDG. April 25, 1983. p. 40. ISSN 0199-6649

© 2023, IJSREM | <u>www.ijsrem.com</u> DOI: 10.55041/IJSREM23387 | Page 4