

# DRIVER DROWSINESS DETECTION SYSTEM USING DEEP LEARNING

# <sup>1</sup>BALAKRISHNAN K, <sup>2</sup>KARTHIKEYAN N, <sup>3</sup>HARIHARAN B, <sup>4</sup>NISHADEVI K

<sup>1</sup>Student, Department of Artificial Intelligence, Bannari Amman Institute of Technology. Sathayamangalam. <sup>2</sup>Student, Department of Artificial Inteligence, Bannari Amman Institute of Technology. Sathayamangalam. <sup>3</sup>Student, Department of Artificial Inteligence. Bannari Amman Institute of Technology. Sathayamangalam. <sup>4</sup>Assistant professor, Department of Artificial Inteligence. Bannari Amman Institute of Technology. Sathayamangalam.

**Abstract**—Drowsy Driver Detection System has been developed using a non-intrusive machine vision based concepts. The system uses a small monochrome security camera that points directly towards the driver's face and monitors the driver's eyes in order to detect fatigue. In such a case when fatigue is detected, a warning signal is issued to alert the driver. This report describes how to find the eyes, and also how to determine if the eyes are open or closed. The algorithm developed is unique to any currently published papers, which was a primary objective of the project.. Taking intoaccount the knowledge that eye regions in the face present great intensity changes, the eyes are located by finding the significant intensity changes in the face. Once the eyes are located, measuring the distances between the intensity changes in the eye area determine whether the eyes are open or closed. A large distance corresponds to eye closure. If the eyes are found closed for 5 consecutive frames, the system draws the conclusion that the driver is falling asleep and issues a warning signal. The system is also able to detect when the eyes cannot be found, and works under reasonable lighting conditions.

Index Terms—Face Detection, Eye Detection, Image Processing

## I. INTRODUCTION

Automotive population is increasing exponentially in our country. The Biggest problem regarding the increased use of vehicles is the rising number of road accidents. Road accidents are undoubtedly a global menace in our country. The frequency of road accidents in India is among the highest in the world. According to the reports of the National Crime Records Bureau (NCRB) about 135,000 road accidents-related deaths occur every year in India. The Global Status Report on Road Safety published by the World Health Organization (WHO) identified the major causes of road accidents are due errors and carelessness of the driver. Driver sleepiness, alcoholism and carelessness are the key contributions in the accident scenario.

The fatalities, associated expenses and related dangers have been recognized as serious threat to the country. All these factors led to the development of Intelligent Transportation Systems (ITS). ITS includes driver assistance systems like Adaptive Cruise Control, Park Assistance Systems, Pedestrian Detection Systems, Intelligent Headlights, Blind SpotDetection Systems, etc. Taking into account of these factors, the driver's state is a major challenge for designing advanced driver assistance systems.

Driver errors and carelessness contribute most of the road accidents occurring nowadays. The major driver errors are caused by drowsiness, drunken and reckless behaviour of the driver. The resulted errors and mistakes contribute much loss to the humanity. In order to minimize the effects of driver abnormalities, a system for abnormality monitoring has to be inbuilt with the vehicle. The real time detection of these behaviours is a serious issue regarding the design of advanced safety systems in automobiles. This project focuses on a driver abnormality detection system in ITS on automotive domain.

#### **II. LITERATURE REVIEW**

One common definition of driver abnormality is: "Driver abnormality represents diminished attention to activities that are critical for safe driving in the absence of a competing activity." In-vehicle driving behaviour detection is a hot topic in the field of ITS. Several works have been done in the field of driver abnormality monitoring and detection systems using wide range of methods. Possible techniques for detecting drowsiness in drivers can be divided into sensing of physiological characteristics, driver operation, vehicle response and driver response [4].

Among these methods, the techniques that are thebest based on accuracy are the ones based on human physiological phenomena [5]. This technique can be implemented in several ways such as measuring brain waves (EEG), heart rate (ECG) and open/closed state of eyes [6]. The first two methods being more accurate is not realistic since sensing electrodes to be attached directly onto driver's body and hence beannoying and distracting the driver.

The technique based on eye closure is well suited for real world driving conditions, since it can be nonintrusive by using cameras to detect the open/closed state of the eyes [7]. Eye tracking based drowsiness detection system has been done by analyzing the duration of eye closure using camera and developing an algorithm to detect the driver drowsiness in advance and warn the driver via in vehicle alarms.



Drunken state analyzing systems are developed using breath and alcohol sensors, which can detect the alcoholic presence in the driver's breath. Works have been done by means of infrared breath analyzer placed on the steering wheel which detects the infrared light absorbed by the alcohol contained in the driver's breath. Though the research work had been started years ago, only a few systems are commercially released. The drowsiness detection systems developed by Volvo and Mercedes Benz find their use only in high end vehicles. The Attention Assist system in Mercedes Benz vehicles monitors the vehicle continuously, to adopt a practically oriented distance towards accident avoidance [8].

## **III. PROPOSED SYSTEM**

There are several different algorithms and methods for eye tracking, and monitoring. Most of them in some way relate to features of the eye (typically reflections from the eye) within a video image of the driver. The original aim of this project was to use the retinal reflection as a means to finding the eyes on theface, and then using the absence of this reflection as away of detecting when the eyes are closed.

Applying this algorithm on consecutive video frames may aid in the calculation of eye closure period.Eye closure period for drowsy drivers are longer than normal blinking. It is also very little longer time could result in severe crash. So we will warn thedriver as soon as closed eye is detected.

## A. Sensing Phase

Eye Camera is used for sensing the eyes of the driver. Alcohol sensor is used for sensing the presence of alcohol content in the driver's breath. The accelerometer present on the vehicle suspension unit senses the downward acceleration of the vehicle toward the road humps and pits.

## **B.** Detection Phase

The analysis of information from the sensors and camera are done to deduce the driver's current driving behaviour style. The open/closed state of eyes is deduced by means of image processing techniques using computer vision. The image processing techniques are performed inside PC.

## **C.** Correction Phase

This phase is responsible for doing the corrective actions required for that particular detected abnormal behaviour. The corrective actions include in-vehicle alarms, turning of the engine and GSM communication with the authorities. The corrective measures vary according to the behaviour detected. Corrections for drowsiness include in-vehicle alarms and its repetition turns the engine off.

Drunken behaviour is rectified by in-vehicle alarms, if not GSM communication with the authorities are done. Reckless measures include in-vehicle alarms and repetition will turn off the engine Certain issues related to the low cost implementation of the proposed system with all its functionalities include the data fusion from different sensors and the image processing techniques. Also the addition of more sensors and algorithms to improve the accuracy and perfection of the system will be a challenge in front of this work.

#### **D.** System Process

(i) Eye detection function: After inputting a facial image, pre-processing is first performed by binarizing the image. The top and sides of the face are detected to narrow down the area of where the eyes exist. Using the sides of the face, the centre of the face is found, which will be used as a reference when comparing the left and right eyes. Moving down from the top of the face, horizontal averages (average intensity value for each y coordinate) of the face area are calculated.

Large changes in the averages are used to define the eye area. The following explains the eye detection procedure in the order of the processing operations. All images were generating in Mat lab using the image processing toolbox.

(ii) **Binarization:** The first step to localize the eyes is binarizing the picture. Binarization is converting the image to a binary image. The background isuniformly black, and the face is primary white. (iii)**Removal of Noise:** The removal of noise in thebinary image is very straightforward. The key to thisis to stop at left and right edge of the face; otherwisethe information of where the edges of the face arewill be lost. The flowchart of the algorithm is represented in Figure 1

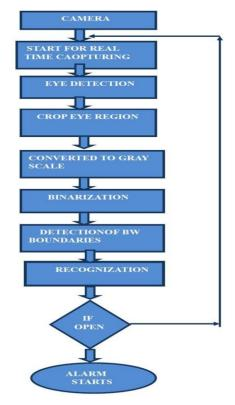


Fig .1.Diagram of the Proposed System

(iv) Finding Intensity Changes : The next step in locating the eyes is finding the intensity changes on the face. This is done using the original image, notthe binary image. The first step is to calculate the average intensity for each y – coordinate. This is called the horizontal average, since the averages are taken among the horizontal values. The valleys (dips) in the plot of the horizontal values indicate intensity changes. When the horizontal values were initially plotted, it was found that there were many small valleys, which do not represent intensity changes, but result from small differences in the averages. To correct this, a smoothing algorithm was implemented. The smoothing algorithm eliminated and small changes, resulting in a more smooth, clean graph. After obtaining the horizontal average data, the next step is to find the most significant valleys, which will indicate the eye area.

# E. Detection of Vertical Eye Position

The first largest valley with the lowest y - coordinate is the eyebrow, and the second largest valley with the next lowest y-coordinate is the eye.




Fig .2. Graph of horizontal averages of the left side of the face

The areas of the left and right side are compared to check whether the eyes are found correctly. Calculating the left side means taking the averages from the left edge to the centre of the face, and similarly for the right side of the face. The reason for doing the two sides separately is because when the driver's head is tilted the horizontal averages are not accurate. For example if the head is tilted to the right, the horizontal average of the eyebrow area will be of the left eyebrow, and possibly the right hand side of the forehead.

# **IV. SIMULATION AND RESULT**

## **A. Drowsiness Detection Function**

The state of the eyes (whether it is open or closed) is determined by distance between the first two intensity changes found in the above step. When the eyes are closed, the distance between the y – coordinates of the intensity changes is larger if compared to when the eyes are open.

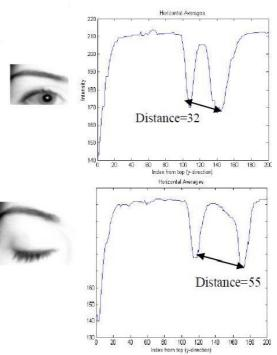



Fig. 3. Comparison between opened and closed eyes

The limitation to this is if the driver moves their face closer to or further from the camera. If this occurs, the distances will vary, since the number of pixels theface takes up varies, as seen below. Because of this limitation, the system developed assumes that the driver's face stays almost the same distance from the camera at all times.

## **B. Judging Drowsiness**

When there are 5 consecutive frames find the eye closed, then the alarm is activated, and a driver is alerted to wake up. Consecutive number of closed frames is needed to avoid including instances of eye closure due to blinking. Volume: 07 Issue: 11 | November - 2023



#### CONCLUSION

The driver abnormality monitoring system developed is capable of detecting drowsiness, drunken and reckless behaviours of driver in a short time. The Drowsiness Detection System developed based on eye closure of the driver can differentiate normal eye blink and drowsiness and detect the drowsiness while driving. The proposed system can prevent the accidents due to the sleepiness while driving. The system works well even in case of drivers wearing spectacles and under light even low conditions.better output.Information about the head and eyes position is obtained through various self-developed image processing algorithms. During the monitoring, the system is able to decide if the eyes are opened or closed. When the eyes have been closed for too long a warning signal is issued. processing judges the driver's alertness level on the basis of continuous eye closures.

#### REFERENCES

- [1] Miaou, "Study of Vehicle Scrap page Rates," Oak Ridge National Laboratory, Oak Ridge, TN., S.P., April 2012.
- Wreggit, S. S., Kim, C. L., and Wierwille, W. W., Fourth Semi-[2] Annual Research Report", Research on Vehicle-Based Driver Status Performance Monitoring", Blacksburg, VA: Virginia Polytechnic Institute and State University, ISE Department, January 2013.
- Bill Fleming, "New Automotive Electronics Technologies", [3] International Conference on Pattern Recognition, pp. 484-488,December 2012.
- [4] Ann Williamson and Tim Chamberlain,"Review of on-road driver fatigue monitoring devices", NSW Injury Risk Management Research Centre, University of New South Wales, July 2013.
- [5] E. Rogado, J.L. García, R. Barea, L.M. Bergasa, Member IEEE and E. López, February, 2013, "Driver Fatigue Detection System", Proceedings of the IEEE International Conference on Robotics and Biometics, Bangkok, Thailand.
- Boon-Giin Lee and Wan-Young Chung, Member IEEE, "Driver Alertness Monitoring Using Fusion of Facial Features and Bio-Signals", IEEE Sensors Journal, VOL. 12, NO. 7, July 2012
- [7] H. Singh, J. S. Bhatia, and J. Kaur, "Eye tracking based driver fatigue monitoring and warning system", in Proc. IEEEIICPE,

New Delhi, India, Jan. 2014.

- Eriksson, M and Papanikolopoulos, N.P, "Eye-tracking for [8] Detection of Driver Fatigue", IEEE Intelligent Transport System Proceedings, pp 314-319, September 2014.
- Perez, Claudio A. et al,"Face and Eye Tracking Algorithm Based [9] on Digital Image Processing", IEEE System, Man and Cybernetics Conference, vol. 2 ,pp 1178-1188,, February 2012.
- [10] Magdalena Lindman1, Jordanka Kovaceva, Daniel Levin, Bo Svanberg, Lotta Jakobsson, Henrik Wiberg,"A first glance at Driver Alert Control in FOT-data", IRCOBI Conference, August 2012
- [11] Singh, Sarbjit and Papanikolopoulos, N.P, "MonitoringDriver Fatigue Using Facial Analysis Techniques", IEEE Intelligent Transport System Proceedings, pp 314-318, April 2013.