

DROWSINESS PREVENTION SYSTEM FOR DRIVERS

Ms.S.Pavithra¹,Ms.V.Boomika²,Ms.S.Jeyasree bala³,Ms.G.Prisha⁴

1Assistant professor, Department of Biomedical Engineering, Sri Shakthi Institute of Engineering and Technology, Tamilnadu ,India.

2,3,4UnderGraduate students, Department of Biomedical Engineering, Sr Shakthi Institute of Engineering and Technology, Tamilnadu, India.

ABSTRACT

The Anti-Fatigue Alert System is a vital invention meant to tackle the dangerous problem of driver sleepiness, which is a major cause of traffic accidents globally. This device uses a variety of behavioural and physiological markers to identify when a driver starts to become sleepy, giving early alerts to help avoid potential collisions. The alert system keeps track of the alertness levels of drivers using sophisticated sensor technologies and algorithms. When fatigue signals are recognised, it intervenes with an aural, visual, or vibrating signal. The creation, operation, and efficacy of anti-fatigue alert system in reducing the dangers of driver drowsiness are examined in this abstract, which highlights the essential role these devices play in improving traffic safety and preventing fatalities.

Keywords: Fatigue, Alert system, Safety management.

1.INTRODUCTION

In today's fast-paced world, where commuting long distances is commonplace, the issue of driver fatigue poses a significant threat to road safety. The consequences of nodding off behind the wheel can be catastrophic, leading to accidents, injuries, and even loss of life. Recognizing the critical need to address this pressing concern, innovative solutions such as the anti-fatigue alert system have emerged as lifesaving tools for drivers. The anti-fatigue alert system represents a pioneering advancement in automotive safety technology, specifically designed to combat the dangers of driver drowsiness. This device operates on the principle of detecting early signs of fatigue and alerting the driver before a potential accident occurs. By employing a combination of sophisticated sensors, algorithms, and alert mechanisms, the anti-fatigue alert system serves as a vigilant guardian, constantly monitoring the driver's state of alertness and intervening when necessary. This introduction provides an overview of the anti-fatigue alert system, delving into its development, functionality, and impact on road safety. Through an exploration of its features and effectiveness, this paper aims to highlight the significance of anti-fatigue alert system in mitigating the risks associated with driver fatigue and promoting safer driving practices. As we delve deeper into the realm of automotive safety technology, it becomes increasingly evident that innovations like the anti-fatigue alert system play a crucial role in safeguarding lives on the road.

2.LITERATURE REVIEW

2.1 Driver Anti Sleep Detector.et.al Aparna Kamble (2022) This paper was accomplished by a Webcam that constantly takes the image of the driver, a beagle board that implement image processing algorithm of sleepy detection, and a feedback circuit that could generate alarm and a power supply system.

2.2 Anti Sleep Alarm using IOT.et.al Rajnandhini Kumawat (2022) This study is an attempt to help business accidents due to fatigue. In this system we uses a camera and image processing ways begged in a jeer pi 3 module to descry motorist's eye and decide whether the motorist is sleepy or not. It also have an alarm system which is used to alert the driver.

2.3 Anti Sleep Alarm for drivers.et.al Sandeep Chary (2023) This system alerts the person falls asleep while driving. Whenever the driver feels sleepy and the eye blink sensor detects and buzzer turn ON with a sound of an intermediate beep. When the driver comes back to his normal state and buzzer turns off.

2.4 Driver Sleep Detection and Alarming System.et.al. marianne B. Calayag (2021) This study intend to develop a device or a system that will help drivers in minimising road accidents. The review uses the concept of Human Computer Interaction and Usability Test as it follows the maximization of the ease, efficiency and safety of the product and also to have well-designed software that has a sizeable impact on learning time and error rates.

2.5 Anti-Sleep Alarm for Drivers.et.al Chandra Sekhar (2023) This system alerts the user when he falls asleep at the wheel, thus preventing accidents and saving lives. If the driver's blink rate falls below a certain threshold, the system warns the driver and sends a signal to the vehicle's control system to stop the vehicle.

2.6 Drowsy driver sleeping Device and Driver Alert System.et.al (2021) This project generates a model which can prevent the accidents which are caused by the drowsiness of the driver. Temperature sensor and smoke sensor are used for further safety system in the vehicle.

2.7 Advance Safety System with anti-sleep alarm.et.al (2023) This system alerts the user if he/she falls asleep at the steering wheel thereby, avoiding accidents and saving lives of the driver, passenger and strangers. This system is beneficial especially for people who travel long distance and people who are driving at late night. This system built around a Ir module when driver closes the eyes then sensor generates the signal after 5 seconds relay automatically start the sound and alerts the driver.

3.PROBLEM STATEMENT

3.1 Drowsy driving poses a significant risk to road safety, leading to numerous accidents, injuries, and fatalities each year. Despite awareness campaigns and regulations, many drivers still struggle with staying alert during long journeys or monotonous stretches of road.

3.2 Traditional methods of combating driver fatigue, such as frequent breaks or consuming caffeine, are not always effective or practical.

3.3 Therefore, there is a pressing need for an innovative solution that can reliably detect signs of drowsiness in drivers and provide timely alerts to prevent accidents.

4.WORKING PRINCIPLE

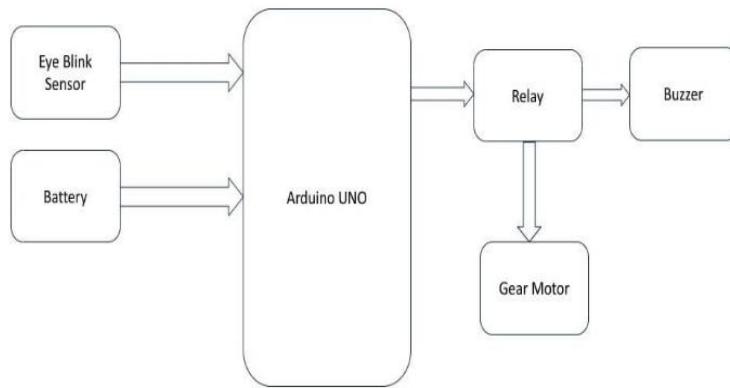
4.1 The eye blink sensor continuously monitors the driver's eye blinking pattern. Arduino Uno reads data from the eye blink sensor and processes it to detect signs of drowsiness.

4.2 The algorithm analyzes the eye blink data to determine if the driver is becoming drowsy. For example, if the time between blinks exceeds a certain threshold, it may trigger an alert.

4.3 The control logic in Arduino Uno activates the gear motor when signs of drowsiness are detected. The gear motor provides haptic feedback to the driver, alerting them to stay awake.

4.4 Feedback to the driver through the buzzer or other means indicates when the gear motor is active, helping the driver understand the system's operation.

5.PROPOSED MODEL




6.METHODOLOGY

An anti-fatigue alert system's approach usually consists of a few crucial phases meant to accurately identify indications of driver fatigue and rapidly notify the driver in order to avert possible collisions. First, the system tracks the driver's physiological and behavioural signs of weariness using a variety of sensors. These sensors could be seat sensors that monitor changes in posture or body movements suggestive of tiredness, eye blink sensors that detect variations in eyelid movement, and steering wheel sensors that analyse driving behaviour and deviations from usual patterns. After these sensors' data is gathered, sophisticated algorithms and machine learning methods are used to process and examine it. These algorithms are trained to identify drowsiness-related characteristics, like frequent blinking, inconsistent steering, or postural alterations. Through constant real-time monitoring of these signs, the system is able to determine the driver's state of awareness with accuracy. In order to improve the system's analysis and fatigue detection accuracy, it may also take into account other inputs including driving conditions, vehicle speed, and time of day. Driving at night or in monotonous highway conditions, for instance, may make drowsiness more likely and cause alert thresholds to become more sensitive. The driver is notified and instructed to take corrective action by the warning mechanism when the system detects indicators of tiredness that exceed a certain threshold. This warning could come in the form of haptic feedback via the seat or steering wheel, visual alerts on the dashboard or windscreen, or auditory alarms. Depending on the driver's preferences and the degree of exhaustion identified, the alert's type and intensity can be adjusted.

7.HARDWARE DESCRIPTION

7.1 ARDUINO UNO

A microcontroller board called Arduino UNO is based on the ATmega328P. It contains 6 analog inputs, a 16 MHz ceramic resonator, 14 digital input/output pins (six of which can be used as PWM outputs), a USB port, a power jack, an ICSP header, and a reset button. It comes with everything needed to support the microcontroller; to get started, just plug in a USB cable, an AC-to-DC adapter, or a battery. Due to the fact that it is not soldered to the board, the ATmega328P can be simply replaced. Additionally, the ATmega328P includes 1 kb of EEPROM, a memory that is not erased when the device is turned off.




7.2 EYE BLINK SENSOR

A specific type of sensor that recognises and gauges an individual's eye blinking is called an eye blink sensor. Applications for it include medical equipment, human-computer interfaces, and systems for detecting driver sleepiness. As the eyelids open and close, the sensor usually detects variations in light intensity.

FEATURES

- **Detecting Method:** A variety of detecting techniques, such as infrared (IR), piezoelectric, capacitive, and optical sensors, are available for use with eye blink sensors.
- **Sensitivity:** The sensor's sensitivity is defined as how well it can identify both involuntary and voluntary eye blinks. Reliable detection is ensured by high sensitivity, even under changing lighting circumstances and with diverse people.
- **Response Time:** The response time shows how soon after an event a blink can be detected by the sensor. For applications like driver sleepiness detection systems, a quicker response time is essential since it enables more rapid detection and response.
- **Accuracy:** Accuracy is necessary to recognise eye blinks and tell them apart from other facial expressions or outside elements that could set off false alerts.



7.3 RELAY

One kind of electrical switch that may regulate the current flow in a single circuit is called a single-channel relay. It functions with a single control input. It basically comprises of a solid-state or electromechanical switching mechanism that is signalled outside. The contacts of the relay either open or close in response to an energised control input, permitting or blocking the passage of current through the linked circuit.



7.4 GEAR MOTOR

A gearbox is incorporated into a gear motor, which is a specialised kind of electric motor used to regulate torque and speed output. Gear motors are perfect for applications that need to meet exact torque and speed requirements because of their ability to precisely control the motor shaft's rotational motion thanks to the gearbox and motor combination. The gearbox is made up of a number of gears that mesh together to transfer power from the motor to the output shaft. The gears vary in size and configuration.



7.5 BATTERY

A battery is a transportable energy storage device that uses a chemical reaction to transform chemical energy into electrical energy. Usually, it is made up of one or more electrochemical cells, each of which has an anode and a cathode that are separated by an electrolyte. An electric current that powers various systems or devices is produced when a battery is linked to an electrical circuit. The current is created as electrons move from the negative electrode, or anode, through the external circuit to the positive electrode, or cathode.



7.6 BUZZER

An electronic gadget that beeps or buzzes is called a buzzer. It is frequently utilized in many different applications to deliver warning signals, warnings, or audio alerts. Buzzers can emit sound at one frequency or several, producing a variety of tones. Buzzers are easily incorporated into electronic systems and managed by digital devices or microcontrollers.



8.SOFTWARE DESCRIPTION

Operating system : ARDUINO IDE

Tool : ARDUINO UNO

8.1 ARDUINO IDE

The Arduino software (IDE), developed by arduino.cc, is an integrated development environment that is open source and used to program the Arduino boards. Permit programming and uploading to Arduino boards. It also included a number of libraries and a collection of sample mini-projects. The C/C++ programming languages are supported by the Arduino software (IDE), which is compatible with multiple operating systems (Windows, Linux, and Mac OS X). Beginners and more experienced users can both easily utilize the Arduino software. It is used to create interactive prototypes and get started with robotics and electronics programming. Arduino software is therefore a tool for creating new things. by Anyone (children, hobbyists, engineers, programmers, etc.) and develop new electronic creations.

9.CONCLUSION

An anti-fatigue alert system's conclusion would include a summary of how well the system mitigates fatigue-related problems in a variety of settings, including workplaces and transportation systems, such as accidents or decreased productivity. It would summarise important results from research or experiments done to evaluate the system's effectiveness, such as information on how well it can identify fatigue symptoms and take the necessary action. The conclusion may also address any shortcomings or potential areas for development noted throughout the assessment process and make suggestions for prospective new features or innovations to improve the functionality and performance of the system. In summary, the conclusion ought to offer a thorough analysis of the effects of the anti-fatigue alert system and any possible ramifications for worker productivity and safety.

10.RESULTS

The installation of an anti-fatigue alarm system has greatly improved productivity and workplace safety. The device provides real-time fatigue detection by continually monitoring multiple data, including worker movement, posture, and physiological markers. Alerts that indicate weariness are sent out in a timely manner, causing essential actions to be taken, such as modifying workloads or taking rests. By taking this preventive measure, the likelihood of fatigue-related mishaps and injuries is reduced, making the workplace safer and more productive. Furthermore, through the encouragement of more healthful work habits and the mitigation of fatigue-related mistakes, the anti-fatigue alert system enhances overall productivity and worker wellbeing.

11.FUTURE WORK

Advanced Sensor Technology:By integrating more advanced sensors that can record a greater variety of physiological and behavioural data, a more thorough understanding of fatigue levels reached.

Artificial Intelligence and Machine Learning: By utilising machine learning and artificial intelligence algorithms, these systems will be able to adjust and pick up on patterns in user behaviour over time.

Future anti-fatigue alert systems may need to incorporate remote monitoring capabilities due to the growing popularity of remote work and distributed teams. This brings us to the topic of connectivity and remote monitoring. IoT connection, mobile apps, and cloud-based analytics platforms may all be used in this to provide real-time monitoring .

Integration of Health and wellbeing: Future systems might include more aspects of health and wellbeing in addition to tiredness management. This might include functions to monitor stress, remind users to drink water, and adjust posture in order to enhance general health and avoid long-term health problems linked to sedentary work habits.

12. REFERENCES

- [1] Dr.P.Chandra Sekhar and Srilaxmi Reddy, "Anti-Sleep Alarm for Drivers", Volume 11, Issue XI, IJRASET.
- [2] Marianne B. Calayag and B. Manuzon, "Driver Sleep Detection and Alarming System", International Conference on Industrial Engineering and Operations Management.
- [3] P. Sandeep Chary and Pranay, "Anti Sleep Alarm For Drivers", Journal of Engineering Sciences.
- [4] Mr. M. B. Thorat and Mr. A. R. Gavhane, "Advance Safety System with Anti Sleep Alarm", International Journal of Research and Development.
- [5] .Rajasekar and Vivek Bharat Pattni, "Drowsy Driver Sleeping Device and Driver Alert System", IJSR.
- [6] Rajnandhini kumawan and Sandeep Medar, "Anti Sleep Alarm using IOT", IJRPR