

Eco Carbon Navigator for Tracking Carbon Emission in Computing Systems

DhanasekarK¹RanjithM² Rishikess P³ Praise EJ⁴ Manojkumar B⁵

Computer Science and Engineering Department, Jai Shriram Engineering College, Tirupur

1.ABSTRACT:

The goal of the Eco Carbon Navigator project is to provide an effective and user-friendly application that will help people track and lessen their carbon footprint. It is now essential to monitor and reduce one's own carbon emissions in light of the growing environmental concerns in order to promote a sustainable future. This creative initiative gives people the ability to make knowledgeable judgments about their lifestyle choices by utilizing state-of-the-art technologies. The Eco Carbon Navigator offers real-time feedback on a range of factors that contribute to carbon emissions, such as energy use, food choices, and transportation, through user-friendly interfaces and thorough data analysis. Users may easily identify areas for improvement and implement real adjustments to reduce their environmental impact by using individualized insights and recommendations.In addition, the Eco Carbon Navigator incorporates social networking functions to promote a feeling of community and group efforts. The project's influence can be increased beyond individual efforts by allowing users to collaborate on sustainability initiatives, interact with peers, and share accomplishments.

Tracker project is to transform how people view

andplanthealthmonitoringbyexpandingitscoverageto includeavarietyofvegetables andautomatingdiseasediagnosis.

KEYWORDS:

Carbon footprint, data analysis, emission reduction

2. INTRODUCTION:

In the quickly changing digital world of today, the relationship between technology and sustainability is more important than ever. With the globe grappling with the pressing need to address climate change, pressure is mounting on enterprises to reduce their carbon footprint in every aspect of their operations. Of these, the field of computerized systems is noteworthy for being a major source of carbon emissions and also for having the potential to be a focal point for mitigation initiatives.

Let me introduce you to the Eco Carbon Navigator, a cutting-edge initiative that has the potential to completely change the way carbon emissions are the Eco Carbon Navigator functions fundamentally as a centralized platform that easily integrates with current computerized systems to offer real-time carbon output monitoring and assessment. It provides unmatched insights into the carbon footprint of digital activities by utilizing data streams from several sources, such as operational parameters, hardware efficiency ratings, and energy consumption indicators.



However, the Eco Carbon Navigator's real strength is in its capacity to convert these understandings into workable mitigation and emission reduction plans. It identifies important inefficiencies and opportunities using advanced analytics and predictive modeling, enabling firms to carry out focused interventions that result in noticeable decreases in carbon emission. Furthermore, the Eco Carbon Navigator provides a range of control mechanisms intended to actively manage and optimize carbon emissions in real-time, going beyond simple tracking and analysis. Through the use of dynamic workload distribution tactics and automated energy optimization algorithms, it allows enterprises to optimize their digital infrastructure for optimal efficiency and reduced environmental impact.


The Eco Carbon Navigator is essentially a paradigm shift in how we think about managing carbon within computerized systems. Through the integration of state-of-the-art technology and a strong dedication to sustainability, it provides a route towards a more ecologically conscious future for digital activities across the globe. The pressing need for climate action is ushering in a new era, and the Eco Carbon Navigator is prepared to pave the way towards world.

LITERATURESURVEY:

The EU commission recently published a research (Le ip et al., 2010) that emphasized the GHG efficiency of Irish agricultural goods. Using the Life Cycle Assessment (LCA) approach, Irish milk was assessed as the most carbon efficient in the EU, and Irish beef was ranked sixth (British Standards Institution (BSI), 2008). This efficiency can be attributed to the temperate grass-based farming systems seen in Ireland. Globally, Irish products likewise compare favorably (FAO, 2010). On the other hand, the difficulties that lie ahead are recognized. Ireland has made a commitment to cut its greenhouse gas emissions by 20% from nonemission-traded industries, such as agriculture. Thirty percent of Ireland's non-traded emissions come from agriculture. Meanwhile, the Department of Agriculture, Fisheries, and Food's "Food Harvest 2020" (2010) lays forth ambitious growth goals for the agricultural industry, especially for the dairy industry following the 2015 repeal of milk quotas. In the context of emerging national and international policy and regulations, meeting these growth targets while also lowering Ireland's agricultural carbon footprint—a measure of the exclusive total amount of CO2 emissions that is directly and indirectly caused by an activity or is accumulated over the life stages of a product (Wiedmann and Minx, 2008)- will necessitate a concerted effort across the industry. Teagasc and Bord Bia worked together to build the Carbon Navigator. It's a tool with a straightforward purpose and method of operation.

3.METHODOLOGY:

The Eco Carbon Navigator project's technique is based on highly developed computerized technologies intended to accurately and efficiently track carbon emissions. Fundamentally, the system uses algorithms to determine how much energy is produced in different sectors, industries, and activities. Fuel type, consumption rates, and related emissions considerations are all taken into consideration in this computation. The system can precisely track carbon emissions at both the macro and micro levels by integrating real-time data collecting and analysis. Furthermore, the methodology integrates sophisticated modeling techniques to forecast future emissions trends and pinpoint viable strategies for abatement. The Eco Carbon Navigator initiative gives stakeholders the tools they need to reduce their carbon footprint by taking proactive measures and making educated decisions.

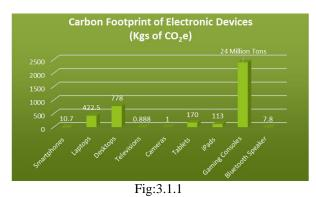


To maximize its efficacy, the Eco Carbon Navigator project adds a number of extra characteristics to the basic concept described above. Strict data validation protocols guarantee the precision and dependability of emissions data, and comparing emissions data to industry norms and best practices yields insightful information for further development. The solution smoothly interacts with wider sustainability goals and provides flexibility to tailor emissions computations to unique corporate demands. The project's core value is continuous improvement, and methods and tools are regularly updated to take advantage of the most recent developments in science and technology.



3.1. CARBON FOOTPRINT:

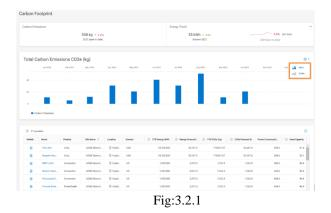
The carbon footprint of computerized systems has become a major environmental concern in the current digital era. The phrase "carbon footprint" describes the entire quantity of greenhouse gas emissionsspecifically, carbon dioxide (CO2)-that are produced during the course of the lifecycle of digital technologies, including data centers, software, and The primary energy consumption hardware. associated with running data centers, which house the computers and other infrastructure necessary to provide digital services, is at the heart of this problem. These data centers greatly increase carbon emissions since they require enormous amounts of electricity for cooling as well as operating, which is frequently derived from non-renewable energy sources. Furthermore, the production of electronic components and devices involves resource-intensive processes that release greenhouse gases, which increases the carbon footprint.



Furthermore, there are environmental issues associated with disposing of electronic garbage (also known as "e-waste") when a device has reached the end of its useful life. Improper handling can result in the release of hazardous substances and gasses, which increases carbon emissions. This growing carbon footprint has far-reaching consequences that go beyond environmental issues to include social and economic issues. Social equity issues are brought to light by the fact that marginalized people are frequently the ones who suffer the most from pollution and environmental degradation related to digital infrastructure. Energy-efficient technologies and sustainability activities are necessary due to the financial risks posed to companies employing computerized systems by rising energy bills and regulatory demands related to carbon emissions. It is essential to take a multifaceted strategy to solving this urgent problem.

3.2. DATA ANALYSIS:

When it comes to monitoring and reducing the carbon footprint of computerized systems, data analysis is essential. By utilizing sophisticated analytics methods, companies can uncover trends in energy usage, pinpoint inefficiencies, and put focused carbon reduction plans into action. Stakeholders can measure the environmental impact of their operations and pinpoint areas for improvement by gathering and analyzing the massive amounts of data generated by digital infrastructure, such as energy consumption records, server utilization metrics, and environmental monitoring data. Real-time carbon emission monitoring is made possible by data analysis, which enables businesses to proactively modify their operations to have the least possible negative environmental impact. Furthermore, proactive decision-making and strategic planning are made possible by the ability of predictive modeling approaches to predict future patterns in emissions.



Data analysis plays a crucial role in the continuous endeavor to monitor and reduce the carbon footprint systems that computerized inherently carry. Organizations can find practical insights that motivate sustainability activities by utilizing advanced analytical tools on a variety of datasets. The thorough analysis of energy consumption data collected from multiple sources, including data centers, network infrastructure, and end-user devices, is the fundamental component of this project. Patterns and trends in energy consumption can be found using advanced analytics, making it easier to identify inefficiencies and areas that are ready for optimization.Furthermore, the integration of environmental data, including factors such as temperature, humidity, and geographic location, allows for а comprehensive understanding of the environmental impact of digital operations. Data analysis enables the development of predictive models that forecast future emissions trajectories, empowering decision-makers to enact proactive measures to mitigate carbon output. Moreover, by leveraging real-



time monitoring and analytics, organizations can dynamically adjust their strategies to optimize energy usage and minimize their carbon footprint.

3.3. EMISSION REDUCTION:

Reducing emissions is a key component of the Eco Carbon Navigator project's effort to lessen the environmental impact of computerized systems. This effort intends to drastically cut carbon emissions across all aspects of digital operations through focused strategies and creative techniques. Fundamentally, emission reduction is putting policies into place that maximize energy efficiency, reduce waste, and support environmentally friendly behaviors all the way through the lifecycle of computerized systems. This include projects like the use of renewable energy sources to power digital processes, the adoption of energy-efficient hardware and infrastructure, and the optimization of data center cooling systems. The study also highlights the significance of making decisions based on data, using sophisticated analytics to find inefficiencies and rank emission reduction initiatives.



Stakeholders can proactively identify possibilities for emission reduction and conduct tailored interventions to maximize impact by integrating real-time monitoring and predictive modeling approaches. The project also encourages cooperation and knowledge exchange among interested parties, enabling organizations to benefit from one another's accomplishments and work together to lower carbon emissions in computerized systems. By means of a blend of technological innovation, strategic initiatives, and cooperative endeavors, the Eco Carbon Navigator project aims to propel substantial advancements in the direction of a more ecologically conscious and sustainable digital future. The Eco Carbon Navigator project takes a diverse approach to emission reduction within computerized systems with the goal of having a major environmental impact. The initiative aims to reduce carbon emissions by using energy-efficient hardware, optimizing data center operations, and utilizing renewable energy sources. Through the

utilization of sophisticated analytics and real-time monitoring, stakeholders may detect inefficiencies and execute focused interventions aimed at reducing emissions. Additionally, the project encourages cooperation and knowledge exchange, enabling companies to work together to create a digital future that is more sustainable. Emission reduction solutions for computerized systems are carefully designed under the Eco Carbon Navigator project to produce measurable environmental advantages. Carbon emissions are significantly reduced by adopting renewable energy sources, improving data center cooling systems, and reducing energy usage through the adoption of energy-efficient technology. By combining real-time monitoring with state-of-the-art analytics, stakeholders are able to quickly discover inefficiencies and take appropriate action. In addition, the project promotes teamwork, knowledge exchange, and group efforts to create a more environmentally friendly digital landscape. The Eco Carbon Navigator project opens the door for a more sustainable future in computerized systems with these coordinated efforts.

4.EXISTING SYSTEM:

A thorough framework for monitoring and controlling carbon emissions in computerized systems is offered by the Eco Carbon Navigator project's current system. This system gathers and analyzes data from several sources, such as energy consumption records, server utilization metrics, and environmental monitoring data, by utilizing cutting-edge technologies and procedures. Stakeholders are able to make proactive decisions and focus their emission reduction efforts by using realtime insights into their carbon footprint, which are made possible by strong data integration and sophisticated analytics. Additionally, the current system allows firms to measure their progress toward sustainability targets and visualize their environmental effect through customisable dashboards and reporting tools. The current system, which prioritizes innovation and ongoing development, provides a solid framework for promoting significant change and a more environmentally friendly method of using technology in the Eco carbon navigator.A robust framework for addressing carbon emissions within computerized systems is provided by the Eco Carbon Navigator project's current technology. This system, with its smooth integration of data collecting, analysis, and reporting features, gives stakeholders the ability to fully monitor and control their environmental impact. The system detects patterns and trends in energy consumption by utilizing sophisticated algorithms and predictive modeling approaches.

Τ








This allows for proactive actions to maximize efficiency and minimize emissions. Furthermore, the system provides an easy-to-use interface with features that can be customized, enabling customized solutions to fulfill the distinct requirements of various enterprises. The current system encourages cooperation and knowledge exchange, which drives beneficial environmental outcomes and opens the door for a greener digital future. This collective effort towards sustainability is promoted towards sustainability. .In addition, the current system can be expanded to meet the changing requirements of businesses as they work to improve their environmental performance. It allows for smooth integration with current workflows and infrastructure, reducing interference and optimizing effect.

5.PROPOSED SYSTEM:

The Eco Carbon Navigator project's suggested solution takes a novel approach by utilizing a webbased platform to measure and regulate carbon emissions inside computerized systems. This dynamic website acts as a central center, offering resources and tools that are easy to use to stakeholders from many industries so they may track, evaluate, and lessen their environmental impact. The website provides real-time insights into energy use trends and suggests potential for emission reduction through seamless integration with current data sources, including environmental monitoring data and energy consumption records. With its interactive dashboards, customisable reporting options, and user-friendly interface, customers can visualize their carbon emissions data and monitor their progress toward sustainability objectives. Furthermore, the website promotes cooperation and information exchange via discussion boards and learning materials, encouraging group action.



A revolutionary method of addressing carbon emissions in computerized systems is presented in the webpage for the Eco Carbon Navigator project's proposed system. This platform is more than just a data tracking tool; it is an environmental stewardship and sustainability program catalyst. In order to engage users and encourage a sense of ownership and accountability for carbon reduction activities, it includes gamified aspects and interactive modules. Additionally, the website incorporates social networking functions that let users interact with one another, exchange success stories, and work together to come up with creative solutions. By utilizing performance benchmarks and dynamic feedback mechanisms, organizations may consistently improve their methods and work toward becoming the best in the field of carbon management.

6.APPLICATIONS:

The Eco Carbon Navigator project has numerous and varied applications that span numerous industries and sectors. The initiative provides useful tools and insights to help organizations-big and small, government agencies, and educational institutions-manage and lower their carbon footprint. Within the business sector, the project helps companies to reach sustainability targets, improve their environmental performance, and show that they are committed to ethical business practices. Educational establishments can use the project to promote a sustainable campus culture and teach staff and students about environmental care. Utilizing the project, government organizations can create rules and policies that encourage carbon reduction and lessen the effects of climate change.In addition, the project has applications in research and development, where scientists and engineers can create new technologies and solutions for a greener future by using the data and analytics given. All things considered, the Eco Carbon Navigator project has the potential to have a beneficial environmental influence on a number of industries and open the door to a more resilient and sustainable global community.



SJIF Rating: 8.448

ISSN: 2582-3930





7.RESULT AND DISCUSSION:

The Eco Carbon Navigator project's outcomes and analysis demonstrate its major influence on carbon management strategies and environmental sustainability. Organizations have seen measurable decreases in their carbon footprint as a result of the project's implementation, along with increased energy efficiency and better resource use. Stakeholders have been able to track progress toward sustainability targets, uncover inefficiencies, and apply targeted mitigation methods by utilizing the tools and insights made available by the project. The project's adaptable features and user-friendly interface have made it easier for it to be widely adopted across industries, giving users the confidence to take proactive measures to lessen their environmental effect. Additionally, the project's collaborative structure has encouraged the exchange of best practices and knowledge, fostering innovation and ongoing development in carbon management techniques. The Eco Carbon Navigator's success emphasizes the need of teamwork and data-driven decision-making in tackling the problems posed by climate change. In terms of the future, the initiative is promising for additional progress in reducing carbon emissions and more sustainable future for future а generations.Significant reductions in carbon emissions have been achieved by the Eco Carbon Navigator project by means of enhanced energy efficiency and optimized resource utilization. Using the project's tools, stakeholders have been able to track their progress toward sustainability goals, apply targeted mitigation techniques, and discover inefficiencies. The project's collaborative features and user-friendly interface have made it easier for adoption to expand widely, spurring innovation and ongoing improvement in carbon management techniques. In summary, the study highlights the significance of using data to inform decisions and working together to tackle climate change's issues.



Fig:8.1 9.CONCLUSION:

To sum up, the Eco Carbon Navigator project is a shining example of advancement in the worldwide struggle against climate change. The project has proven effective in reducing carbon emissions and advancing environmental sustainability through its novel method to managing carbon in computerized systems. Through the provision of intuitive tools, practical insights, and cooperative platforms, the initiative has enabled stakeholders from several industries to proactively mitigate their environmental impact. The project's success serves as a testament to the transformative power of data-driven decision-making and group action in tackling the pressing issues of climate change. The Eco Carbon Navigator project is a tribute to the ability of technology and teamwork to promote positive environmental change as we look to the future. We can create a more resilient and sustainable world for future



generations by building on the project's innovations and triumphs.

9.REFERENCES:

1. H. Lu dan G. Liu, Appl. Energy 131, 297–306 (2014). 2. N. Puspasari, Institut Teknologi Sepuluh Nopember (2011). 3. A. M. Wicaksono, Institut Teknologi Sepuluh Nopember (2011). 4. R. G. Astari, Universitas Indonesia (2012). 5. M. T. Wulandari, Purwanto, Hermawan, Prosidding Semin. Nas. Pengelolaan Sumberd. Alam dan Lingungan, 434–440 (2013). 6. R. N. Alwin, Institut Pertanian Bogor (2016). 7. I. G. N. Made Wiratama, I. M. Sudarma, I. M. Adhika, ECOTROPHIC J. Ilmu Lingkung. (Journal Environ. Sci.10.1, 68 (2016). 8. A. Sasmita, J. Asmura, I. Andesgur, J. Tek. Waktu 16, 1, 96–105 (2018). 9. Y. Geng, C. Peng, M. Tian, Energy Procedia, 5, 370-376 (2011). 10. M. Salo, M. K. Mattinen-yuryev, A. Nissinen, J. Clean. Prod., 207, 658–666, (2019). 11. Z. Donglan, Z. Degun, Z. Peng, Energy Policy, 38, 7,3377–3383,(2010). 12. L. Han, X. Xu, L. Han, J. Clean. Prod., 103, 219-230 (2015). 13. L. Yuliana, J. Hermana, R. Boedisantoso, J. Purifikasi 16, 1, 1–10 (2016). 14. Z. Liu, Y. Geng, B. Xue, Energy Procedia, 5, 2303-2307 (2011). 15. G. Q. Dinora, Institut Teknologi Sepuluh Nopember (2015). 16. U. A. Agustina, Institut Teknologi Sepuluh Nopember (2015). 17. Y. Long, L. Dong, Y. Yoshida, Z. Li, Ecol. Modell., 377, August 2017, 16-25 (2018). 18. G. Liu, Y. Zhang, Y. Hao, F. Meng, M. Casazza, C. Chen, Ecol. Indic., 98, April 2018, 575–586 (2019).

I