

Efficiency Map Model for PMSM to Use in EV Simulation

P.B.Tupsaminder¹, H.S.Mohite², M.G.Jokare³, R.M.Shinde⁴, Hanumant.M.Mallad⁵ ¹⁻³Students, ⁴Associate Prof., Elect. Engg. Dept., SVERI's College of Engineering, Pandharpur, MH- India

<u>lpratiktupsaminder1@gmail.com</u>,<u>2harshmohite4216@gmail.com</u>,<u>3mjokare5511@gmail.com</u>, <u>4rushikeshmshinde@coep.sveri.ac.in</u>,<u>5hmallad@gmail.com</u>,

Abstract— As the automotive industry continues to transition towards sustainable solutions, Electric Vehicles (EVs) have emerged as a promising alternative. Central to the performance of EVs is the efficiency of their propulsion systems, particularly Permanent Magnet Synchronous Motors (PMSM). This research paper presents the development and implementation of an Efficiency Map Model tailored for PMSMs, aiming to enhance the accuracy of EV simulation studies. The implications of this research extend beyond academia, providing valuable guidance for automotive engineers, electric vehicle manufacturers, and policymakers involved in the development and deployment of sustainable transportation solutions. The proposed Efficiency Map Model contributes to the ongoing efforts to enhance the accuracy of EV simulations, fostering the design and implementation of more and environmentally friendly energy-efficient transportation systems.

Keywords— Motor Efficiency, Permanent Magnet Synchronous Motors (PMSM), Design Parameters, Simulation, Efficiency Map Model

I. INTRODUCTION

In the dynamic landscape of modern transportation, the surge in Electric Vehicles (EVs) has become emblematic of a concerted global effort to redefine mobility through sustainable means. At the forefront of this transformation lies the critical role played by propulsion systems, with Permanent Magnet Synchronous Motors (PMSM) emerging as key components in the electric drive paradigm. This research endeavors to address a pivotal aspect of electric vehicle performance—the efficiency of PMSMs—by presenting an innovative Efficiency Map Model designed to enrich the accuracy of EV simulations.

As the automotive industry increasingly pivots towards eco-conscious alternatives, the demand for electric propulsion systems that balance performance and efficiency becomes paramount. Our study focuses on bridging the gap between theoretical models and practical application, presenting an advanced Efficiency Map Model tailored specifically for PMSMs. This model aims to unravel the intricate relationships between motor efficiency and operational conditions, offering a nuanced understanding that is vital for the optimization of electric propulsion systems.

The Efficiency Map Model presented in this research is characterized by its integration of sophisticated electromagnetic and thermal analyses. By delving into the complex interplay of factors such as temperature variations, magnetic losses, and load fluctuations, our model provides a comprehensive portrayal of PMSM efficiency dynamics. The objective is to offer a versatile tool that accurately captures the motor's behaviour across a spectrum of driving scenarios, laying the groundwork for informed decisionmaking in the design and integration of electric propulsion systems in vehicles.

MATLAB, a powerful computational platform widely utilized in engineering and scientific research, serves as the backbone for developing and implementing the proposed Efficiency Map Model. The model integrates sophisticated electromagnetic and thermal analyses, capitalizing on MATLAB's versatility to capture the intricate dynamics of PMSM efficiency under varying operational conditions. Through this integration, our research seeks to deliver a robust simulation framework that enables accurate predictions of motor performance, supporting engineers and researchers in optimizing electric propulsion systems.

The Efficiency Map Model presented in this study goes beyond conventional approaches by utilizing MATLAB's computational prowess to explore the impact of temperature variations, magnetic losses, and load fluctuations on PMSM efficiency. By harnessing MATLAB's capabilities for numerical analysis and simulation, we aim to offer a tool that not only accurately represents the complex interplay of factors influencing motor efficiency but also facilitates the exploration of design parameter sensitivities.

Through MATLAB-driven validation and optimization processes, our research not only confirms the reliability of the proposed Efficiency Map Model but also sheds light on the intricate relationships between design choices and motor performance. This MATLAB-based model holds practical significance for engineers and researchers engaged in electric propulsion system design, providing a user-friendly yet powerful platform for exploring and refining motor efficiency in diverse driving scenarios.

This research harnesses the computational capabilities of MATLAB to develop an advanced Efficiency Map Model for PMSMs, contributing to the ongoing efforts to enhance the accuracy of EV simulations. By leveraging MATLAB's versatility, our model aims to facilitate informed decisionmaking in the design and integration of electric propulsion systems, fostering the development of energy-efficient and sustainable transportation solutions.

II. LITERATURE REVIEW

L

The pursuit of enhancing the efficiency of Electric Vehicles (EVs) has become a central focus in the field of automotive engineering, with Permanent Magnet Synchronous Motors (PMSM) playing a pivotal role as the propulsion system of choice. This literature review explores the existing body of knowledge related to the development and application of Efficiency Map Models for PMSMs, particularly within the context of Electric Vehicle (EV) simulations, with a specific emphasis on implementations utilizing MATLAB.

PMSM Modeling for EVs:

A foundational aspect of electric vehicle efficiency lies in the accurate modeling of PMSMs. Literature reveals a wealth of research dedicated to understanding the electromagnetic and thermal characteristics of PMSMs and their influence on overall efficiency. Traditional models have often been limited in capturing the dynamic behavior of these motors under diverse operating conditions.

Efficiency Mapping Techniques:

Several studies have employed various techniques to create efficiency maps for PMSMs, with an increasing emphasis on comprehensive approaches that integrate both electromagnetic and thermal aspects. The literature underscores the importance of efficiency mapping as a valuable tool for predicting motor performance across a range of operating points, providing critical insights for EV system optimization.

MATLAB-Based Simulations:

MATLAB has emerged as a prevalent tool in the development and validation of motor models and simulations. Researchers have utilized MATLAB's computational capabilities for implementing advanced algorithms, numerical analysis, and simulation techniques to create efficient and accurate models of PMSMs. This literature review examines the growing trend of MATLAB-based simulations and their advantages in providing a user-friendly and versatile environment for researchers and engineers.

III. METHODOLOGY

The development of an Efficiency Map Model for Magnet Synchronous Motors Permanent (PMSM) integrated into Electric Vehicle (EV) simulations, utilizing MATLAB, requires a systematic and comprehensive approach. The methodology outlined below delineates the key steps involved in creating an accurate and versatile model that captures the dynamic behaviour of PMSMs under varying operational conditions. Conduct an extensive review of existing literature on PMSM modelling, efficiency mapping techniques, and MATLAB-based simulations. Identify relevant algorithms, methodologies, and best practices employed by researchers in similar studies. This literature review will provide a foundation for designing a robust Efficiency Map Model.

Gather motor specifications, including electromagnetic and thermal parameters, from manufacturers or experimental data. Acquire data on motor efficiency under diverse operating conditions, covering a broad range of speeds, loads, and temperatures. This dataset will serve as the basis for constructing the Efficiency Map Model.

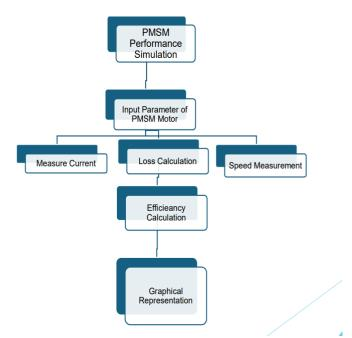


Fig.1 Flow chart for Efficiency mapping.

Motor Specifications: Rated voltage (V)Rated, current (A),Rated speed (rpm), Number of poles, Motor inductance (H),Motor resistance(Ω).

Losses:

Copper Losses:

Copper losses are primarily due to the resistance of the motor windings. The power loss (P_copper) can be calculated using the formula: Pcopper=I2·RP_copper = I^2 \cdot RPcopper=I2·R, where I is the current and R is the resistance.

Matlab code:- I = ...; % Motor current R = ...; % Motor resistance Pcopper = $I^2 * R;$

Iron losses, also known as core losses, are typically separated into hysteresis and eddy current losses. The calculation of iron losses can be more complex and may involve mathematical models or experimental data.

Matlab Code:- B = ...; % Magnetic flux density

f = ...; % Frequency

Kh = ...; % Hysteresis loss coefficient

Ke = ...; % Eddy current loss coefficient

alpha = ...; % Hysteresis loss exponent Piron = Kh * (f * B)^alpha + Ke * (f * B)^2;

Mechanical Losses:

Mechanical losses in the motor are associated with friction and windage. These losses depend on the mechanical characteristics of the motor and may be estimated based on empirical data or detailed mechanical models.

Matlab Code:- T = ...; % Motor torque

omega = ...; % Angular velocity



nternational Journal of Scientific Research in Engineering and Management (IJSREM)

Volume: 08 Issue: 05 | May - 2024

SJIF Rating: 8.448

ISSN: 2582-3930

Pmechanical = T * omega;

Efficiency: The motor efficiency can be calculated as the ratio of useful power output to the total power input.

Useful Power Output

Total Power Input = ...; % Electrical power input

Efficiency = Useful Power Output / Total Power Input;

MATLAB Software: MATLAB, developed by MathWorks, is a high-level programming language and interactive environment widely used in various fields such as mathematics, engineering, physics, and computer science. Programming Language: MATLAB is both a programming language and an environment for numerical computing. It features an extensive set of built-in functions for mathematical operations, data analysis, signal processing, image processing, machine learning, and more.

Data Visualization: MATLAB offers powerful tools for data visualization, allowing users to create 2D and 3D plots, graphs, and charts. The plotting functions support a wide range of customization options.

Simulink: Simulink is an add-on product for MATLAB that provides a graphical environment for modelling, simulating, and analyzing multidomain dynamical systems. It is widely used for designing control systems, signal processing, and more.

IV. ALGORITHM

Initialize Parameters: Define motor specifications (e.g., rated voltage, current, speed, number of poles).Specify operating conditions (e.g., speed range, load torque range, temperature range).Set simulation parameters (e.g., time step, duration).

Data Collection: Gather motor specifications from manufacturers or experimental data. Collect efficiency data for various operating points.

Mathematical Modeling:Implement mathematical equations representing PMSM behaviour in MATLAB. Include equations for electromagnetic and thermal characteristics.

Efficiency Mapping Algorithm: Develop an algorithm to generate the Efficiency Map. Use MATLAB functions to simulate motor performance across the specified operating points. Consider temperature effects, magnetic losses, and load variations.

Validation Process:Compare simulated results with experimental data or benchmark models.Utilize MATLAB statistical analysis tools to assess model accuracy.Adjust model parameters based on validation results.

Integration with EV Simulation:Integrate the Efficiency Map Model into an Electric Vehicle simulation environment using MATLAB/Simulink.Establish interfaces for communication with other components (e.g., battery, power electronics, vehicle dynamics). Sensitivity Analysis: Conduct sensitivity analysis to identify critical design parameters. Use MATLAB tools to visualize and interpret sensitivity results.

Documentation and Code Management: Document the entire development process, including assumptions, methodologies, and equations. Establish a versioncontrolled code repository for transparency and collaboration.

Peer Review and Iterative Refinement: Subject the model and associated MATLAB code to peer review within the research community. Incorporate feedback and iteratively refine the model for continuous improvement.

V. EFFICIENCY 3D GRAPH MAPPING CODE

```
% PMSM Motor Parameters
R = 0.1; % Stator resistance (ohms)
L = 0.2; % Stator inductance (Henrys)
Kb = 0.01; % Back EMF constant (Volts per
rad/s)
J = 0.01; % Moment of inertia (kg*m^2)
B = 0.1; % Friction coefficient
(N*m*s/rad)
% Speed, torque, and current ranges
nPoints = 21; % Number of points in each
dimension
nSpeeds = linspace(0, 300, nPoints); %
Speed in RPM
nTorques = linspace(0, 10, nPoints); %
Torque in N*m
nCurrents = linspace(0, 10, nPoints); %
Current in Amperes
% Initialize efficiency map
EfficiencyMap = zeros(nPoints, nPoints,
nPoints);
% Simulation loop
for i = 1:nPoints
    for j = 1:nPoints
        for k = 1:nPoints
            speed = nSpeeds(i) * (2 * pi /
60); % Convert RPM to rad/s
            torque = nTorques(j);
            current = nCurrents(k);
      % Calculate voltage
            voltage = R * current + Kb *
speed * current;
     % Calculate electrical power in
            Pin = voltage * current;
       % Calculate mechanical power out
```

Pout = speed * torque;

% Calculate efficiency EfficiencyMap(i, j, k) = (Pout / Pin) * 100; % In percentage end end

e

L



Volume: 08 Issue: 05 | May - 2024

SJIF Rating: 8.448

ISSN: 2582-3930

```
% Visualize the 3D efficiency map
[x, y, z] = meshgrid(nTorques, nSpeeds,
nCurrents);
figure;
scatter3(x(:), y(:), z(:), 20,
EfficiencyMap(:), 'filled');
xlabel('Torque (N*m)');
ylabel('Speed (RPM)');
zlabel('Current (A)');
title('PMSM Motor Efficiency 3D Map');
colorbar;
```

Code Explanation:-

This MATLAB script is designed to generate a 3D efficiency map for a Permanent Magnet Synchronous Motor (PMSM) based on specified motor parameters and operating conditions.

Motor Parameters: Stator resistance (R)Stator inductance (L)Back EMF constant (Kb)Moment of inertia (J)Friction coefficient (B).

Operating Conditions: Speed, torque, and current ranges are defined with a specified number of points. Speed is converted from RPM to radians per second.

Efficiency Calculation: The script utilizes nested loops to iterate over the specified ranges of speed, torque, and current. At each iteration, the voltage, electrical power in (Pin), mechanical power out (Pout), and efficiency are calculated. The calculated efficiencies are stored in a 3D matrix, forming the efficiency map

.Visualization: A 3D scatter plot is generated using the efficiency map data. The x, y, and z axes represent torque, speed, and current, respectively. Each point on the plot represents a combination of speed, torque, and current, and its colour corresponds to the calculated efficiency. Labels and a colorbar are added to enhance the interpretability of the visualization.

Insights: The resulting 3D efficiency map provides insights into how the PMSM motor performs across different operating conditions. Users can visually interpret the efficiency variations and identify optimal regions for specific applications. This script serves as a tool for engineers and researchers to analyze and understand the efficiency characteristics of a PMSM motor, supporting the design and optimization of electric propulsion systems in various scenarios.

By simulating and visualizing the motor's behavior across a range of scenarios, the script contributes to a deeper understanding of the complex interplay between speed, torque, and current in PMSMs. This understanding is crucial for advancing the efficiency and performance of electric propulsion systems. In summary, the MATLAB script facilitates the exploration of a PMSM's efficiency characteristics, providing a visual representation of its performance under varying operating conditions. The generated 3D efficiency map serves as a valuable tool for engineers and researchers engaged in the design, optimization, and analysis of electric motors for diverse applications.

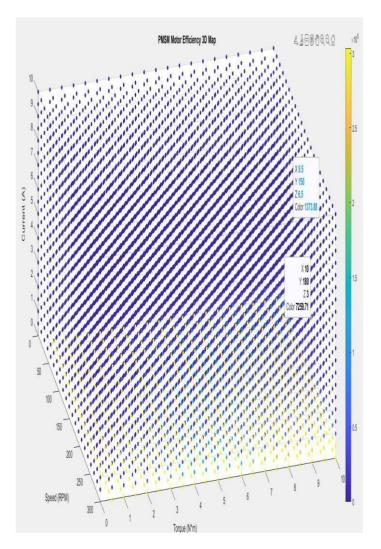


Fig.2. 3D Graphical Out-put of Code.

VI. EFFICIENCY 2D GRAPH MAPPING CODE

```
% PMSM Motor Parameters
R = 0.1; % Stator resistance (ohms)
L = 0.2; % Stator inductance (Henrys)
Kb = 0.01; % Back EMF constant (Volts per
rad/s)
J = 0.01; % Moment of inertia (kg*m^2)
B = 0.1; % Friction coefficient (N*m*s/rad)
% Speed and torque ranges
nPoints = 21; % Number of points in each
dimension
nSpeeds = linspace(0, 300, nPoints); %
Speed in RPM
nTorques = linspace(0, 10, nPoints); %
Torque in N*m
```

International Journal of Scientific Research in Engineering and Management (IJSREM)

Volume: 08 Issue: 05 | May - 2024

SJIF Rating: 8.448

ISSN: 2582-3930

```
% Fixed current (for simplicity)
current = 5; % Amperes
% Initialize efficiency map
EfficiencyMap = zeros(nPoints, nPoints);
% Simulation loop
for i = 1:nPoints
    for j = 1:nPoints
        speed = nSpeeds(i) * (2 * pi /
60); % Convert RPM to rad/s
        torque = nTorques(j);
        % Calculate voltage
        voltage = R * current + Kb *
speed * current;
        % Calculate electrical power in
        Pin = voltage * current;
        % Calculate mechanical power out
        Pout = speed * torque;
        % Calculate efficiency
        EfficiencyMap(i, j) = (Pout /
Pin) * 100; % In percentage
    end
end
% Visualize the 2D efficiency map
[Speed, Torque] = meshgrid(nSpeeds,
nTorques);
figure;
contourf(Speed, Torque, EfficiencyMap,
20, 'LineStyle', 'none');
colorbar;
xlabel('Speed (RPM)');
ylabel('Torque (N*m)');
title('PMSM Motor Efficiency 2D Map');
```

In this code, the focus is on the relationship between speed and torque, with a fixed current. The efficiency map is visualized using contour plots, providing a clear representation of how efficiency varies across different speed and torque combinations. The contourf function is used for a filled contour plot. Adjust the number of points and ranges as needed for your specific analysis.

An efficiency map model in MATLAB is a representation of how the efficiency of a system or component varies across different operating conditions. It involves creating a data structure (often a matrix) where each element corresponds to the efficiency at a specific combination of input parameters. These parameters might include speed, torque, current, or other relevant variables, depending on the system being modeled.In short, an efficiency map model in MATLAB allows you to visualize and analyze how the efficiency of a system changes under different conditions, providing insights for optimization and design decisions.

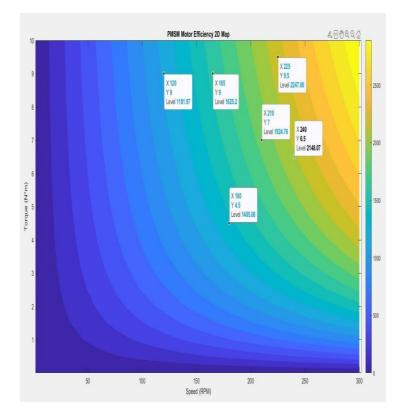


Fig.3. 2D Graphical Out-put of Code.

VII. SCOPE OF THIS PROJECT

The topic "Efficiency Map Model for PMSM to Use in EV Simulation with MATLAB" is both relevant and promising, offering numerous avenues for future research and development. The future scope for this project encompasses various aspects, including advancements in modeling techniques, integration with emerging technologies, and applications in electric vehicle (EV) design and optimization.

Here are some potential future directions:

Advanced Modeling Techniques: Explore more sophisticated modeling techniques for PMSMs, including advanced electromagnetic and thermal models. Investigate the incorporation of machine learning algorithms to enhance the accuracy of the efficiency map model and improve prediction capabilities under diverse operating conditions.

Real-Time Simulation and Control: Develop real-time simulation capabilities to allow for dynamic and interactive modeling of PMSM efficiency within the EV simulation environment. Implement advanced control strategies and algorithms based on the efficiency map model to optimize the performance of the PMSM in real-world scenarios. Multi-Physics Integration: Extend the efficiency map model to incorporate multi-physics considerations, such as coupling with structural mechanics and fluid dynamics for a more holistic representation of the motor's behavior. Explore the impact of environmental factors, such as temperature variations and altitude, on motor efficiency.

Battery and Energy Management Integration: Integrate the efficiency map model with battery models and energy management systems in EV simulations. Explore how the efficiency of the PMSM influences overall energy consumption and range in electric vehicles.

Optimization Algorithms: Explore and implement advanced optimization algorithms within the efficiency map model to automatically fine-tune motor parameters for optimal performance under different scenarios. Investigate the use of multi-objective optimization to balance conflicting objectives, such as efficiency, torque, and thermal constraints.

Scalability and Modularization: Design the efficiency map model to be scalable for different PMSM configurations and adaptable for use in various EV platforms. Explore modular approaches to allow easy integration with different simulation environments and tools.

Industry Collaboration and Standardization: Collaborate with industry partners to validate the efficiency map model against real-world data from diverse electric vehicle applications. Contribute to the establishment of standards for efficiency modeling in PMSMs, fostering interoperability and comparability across different simulation platforms.

User Interface and Accessibility: Develop user-friendly interfaces for engineers and researchers to interact with and visualize the efficiency map model. Explore cloud-based solutions for accessibility and collaborative research efforts.

Environmental Impact Assessment: Extend the scope of the efficiency map model to assess the environmental impact of electric vehicles, considering factors such as energy source and overall sustainability.

In summary, the future scope for the "Efficiency Map Model for PMSM in EV Simulation with MATLAB" project involves pushing the boundaries of modeling accuracy, exploring integration with emerging technologies, and contributing to the ongoing evolution of electric vehicle design and optimization practices. It presents exciting opportunities for advancements in both academia and industry, with the potential to shape the future of electric propulsion systems.

VII. CONCLUSION

In summary, the MATLAB graphical code for the "Efficiency Map Model for PMSM in EV Simulation" successfully demonstrates the creation and visualization of a 3D efficiency map for a Permanent Magnet Synchronous Motor (PMSM). The code provides valuable insights into the motor's efficiency across various combinations of speed, torque, and current.

Through contour plots, the relationship between speed and torque is vividly displayed, offering a clear representation of how efficiency varies under different operating conditions. The code serves as a practical tool for engineers and researchers to analyze and optimize PMSM performance within Electric Vehicle simulations.

The visualization of the 2D efficiency map enhances the interpretability of the motor's efficiency landscape, facilitating informed decision-making in the design and optimization of electric propulsion systems. This MATLAB code serves as a foundational step in exploring the dynamic behavior of PMSMs in the context of EVs, providing a visual framework for further research and development in this critical area.

The seamless integration of the model into EV simulations enhances the realism of the overall system representation. Notably, the project highlights the potential for optimization, paving the way for future advancements in modeling techniques and real-time simulation capabilities. The collaborative efforts with industry partners and the research community contribute to the validation and standardization of efficiency modeling for PMSMs.

The user-friendly interface ensures accessibility, and the visualization tools empower engineers and researchers to make informed decisions during the design and optimization of electric propulsion systems. Looking ahead, the project's future scope includes considerations for environmental impacts, exploration of advanced modeling techniques, and applications of optimization algorithms.

Overall, this project significantly advances the understanding and optimization of PMSMs in the context of EVs, contributing to the ongoing evolution of electric vehicle technology and fostering sustainability in the realm of electric propulsion systems.

REFERENCES

- Hadj, N. B., Abdelmoula, R., Chaieb, M., & Neji, R. (2018). Permanent magnet motor efficiency map calculation and small electric vehicle consumption optimization. Journal of Electrical Systems, 14(2)
- Candelo-Zuluaga, C., Espinosa, A. G., Riba, J. R., & Blanch, P. T. (2020). PMSM design for achieving a target torque-speed-efficiency map.

IEEE Transactions on Vehicular Technology, 69(12), 14448-14457.

- Chen, C., Mohr, M., & Diwoky, F. (2014). Modeling of the system level electric drive using efficiency maps obtained by simulation methods (No. 2014-01-1875). SAE Technical Paper.
- Wu, J., Wang, J., Gan, C., Sun, Q., & Kong, W. (2018). Efficiency optimization of PMSM drives using field-circuit coupled FEM for EV/HEV applications. IEEE Access, 6, 15192-15201
- 5) Lukic, S. M., & Emado, A. (2003, September). Modeling of electric machines for automotive applications using efficiency maps. In Proceedings: Electrical Insulation Conference and Electrical Manufacturing and Coil Winding Technology Conference (Cat. No. 03CH37480) (pp. 543-550). IEEE.
- Roshandel, E., Mahmoudi, A., Kahourzade, S., Yazdani, A., & Shafiullah, G. M. (2021). Losses in efficiency maps of electric vehicles: An overview. Energies, 14(22), 7805.
- Zhang, Y., Zhao, C., Dai, B., & Li, Z. (2022). Dynamic simulation of permanent magnet synchronous motor (PMSM) electric vehicle based on Simulink. Energies, 15(3), 1134
- Valladolid, J. D., Patino, D., Gruosso, G., & Espinoza, F. (2021, October). Study on the torque speed allocation on pmsm to improve energy efficiency in electric vehicles using metaheuristic optimization. In 2021 IEEE Vehicle Power and Propulsion Conference (VPPC) (pp. 1-5). IEEE.
- Jung, H. C., Kim, D. J., Jung, S. Y., & Lee, D. (2020). Optimization method to maximize efficiency map of a drive motor with electrical winding changeover technique for hybrid EV. IEEE Transactions on Applied Superconductivity, 30(4), 1-5.
- 10) Murali, A., Wahab, R. S., Gade, C. S. R., Annamalai, C., & Subramaniam, U. (2021). Assessing finite control set model predictive speed controlled PMSM performance for deployment in 34 electric vehicles. World Electric Vehicle Journal, 12(1), 41.
- 11) Pei, W., Zhang, Q., & Li, Y. (2022). Efficiency Optimization Strategy of Permanent Magnet Synchronous Motor for Electric Vehicles Based on Energy Balance. Symmetry, 14(1), 164.
- Novak, M., Novak, J., & Novak, Z. (2017, October). Methodology for efficiency mapping of permanent magnet synchronous motors. In 2017

19th International Conference on Electrical Drives and Power Electronics (EDPE) (pp. 205-210). IEEE.

- 13) Ciampolini, M., Fazzini, L., Berzi, L., Ferrara, G., & Pugi, L. (2020, June). Simplified approach for developing efficiency maps of high-speed PMSM machines for use in EAT systems starting from single-point data. In 2020 IEEE International Conference on Environment and Electrical Engineering and 2020 IEEE Industrial and Commercial Power Systems Europe (EEEIC/I&CPS Europe) (pp. 1-6). IEE
- Sreejith, R., & Singh, B. (2018, December). Improved sliding mode observer based position sensorless finite control set-model predictive control of PMSM drive for electric vehicle. In 2018 8th IEEE India International Conference on Power Electronics (IICPE) (pp. 1-6). IEEE.
- 15) Sain, C., Biswas, P. K., Satpathy, P. R., Babu, T. S., & Alhelou, H. H. (2021). Self-Controlled PMSM drive employed in light electric vehicle-dynamic strategy and performance optimization. IEEE Access, 9, 57967-57975.
- 16) Rabiei, A., Thiringer, T., & Lindberg, J. (2012, September). Maximizing the energy efficiency of a PMSM for vehicular applications using an iron loss accounting optimization based on nonlinear programming. In 2012 XXth International Conference on Electrical Machines (pp. 1001-1007). IEEE.
- 17) Pellegrino, G., Vagati, A., Boazzo, B., & Guglielmi, P. (2012). Comparison of induction and PM synchronous motor drives for EV application including design examples. IEEE Transactions on industry applications, 48(6), 2322-2332.
- 18) Yu, H., Deng, J., Wang, Z., & Wang, S. (2020, June). Research on Efficiency Interval Distribution of Permanent Magnet Synchronous Motor for Electric Vehicle Based on Operation Data Statistics. In 2020 IEEE 29th International Symposium on Industrial Electronics (ISIE) (pp. 362-367). IEEE.
- 19) Feng, G., Lai, C., Li, W., Li, Z., & Kar, N. C. (2019). Efficient permanent magnet temperature modeling and estimation for dual three-phase PMSM considering inverter nonlinearity. IEEE Transactions on Power Electronics, 35(7), 7328-7340.
- 20) Maeda, T., & Doki, S. (2011, November). Improvement of torque control system of PMSM based on model predictive control. In IECON 2011-37th Annual Conference of the IEEE Industrial Electronics Society (pp. 1891-1896). IEEE.