Enhancing Employee Engagement Through Remote Work

Dr. Harshit Sinha, Shalini Tiwari

Professor & Principal, NIMS University, Jaipur, Rajasthan, India MBA (Finance &HR) Student, NIMS University, Jaipur, Rajasthan, India

ABSTRACT - This study investigates strategies to enhance employee engagement through remote work, with a focus on several critical areas such as gender diversity, targeted engagement strategies, equal support across different banks, onboarding and training for new remote workers, improving communication channels, utilizing preferred communication tools, combatting feelings of disconnection, enhancing managerial support, improving collaboration and teamwork, addressing comfortability with tools, recognizing and appreciating contributions, improving overall job satisfaction, and addressing common challenges. The research draws on data from employees at ICICI Bank and HDFC Bank to provide comprehensive recommendations for improving remote work experiences and outcomes.

KEYWORDS - Employee Engagement, Remote Work, Telecommunication, Virtual Teams, Work from Home, Remote Work, Managerial Support.

INTRODUCTION

tools, remote work allows employees to perform their job duties from virtually any location, transcending geographical boundaries and time zones. While remote work offers undeniable the contemporary workplace is undergoing a seismic shift as organizations around the world embrace remote work as a viable and, in many cases, permanent arrangement for their employees. What was once viewed as a fringe benefit or temporary solution has now become a fundamental aspect of the modern work landscape, reshaping traditional notions of work, collaboration, and productivity. This paradigm shift, accelerated by technological advancements and driven by evolving societal norms, has profound implications for both employers and employees. Remote work, characterized by its flexibility and freedom from the confines of a traditional office space, has emerged as a defining feature of the modern work environment. Enabled by digital technologies and communication benefits, including increased autonomy, reduced commute times, and improved work-life balance, it also presents unique challenges that organizations must navigate to ensure the well-being and productivity of their remote workforce. One of the key challenges associated with remote work is the preservation of employee engagement—the emotional commitment and connection that employees feel toward their work, colleagues, and organization. Unlike in a traditional office setting where face-to-face interactions and informal conversations facilitate relationship-building and collaboration, remote work can sometimes lead to feelings of isolation, disconnection, and disengagement among employees. Communication barriers, technological glitches, and a lack of clear boundaries between work and personal life can further exacerbate these challenges, making it imperative for organizations to proactively address them. Employee engagement is not merely a measure of job satisfaction or happiness; it is a critical driver of organizational success and performance. Engaged employees are more likely to demonstrate higher levels of productivity, innovation, and commitment to their work, leading to improved business outcomes and competitive advantage. In the context of remote work, where physical distance and limited face-to-face interaction can hinder relationship-building and collaboration, nurturing employee engagement takes on heightened importance. Against this backdrop, the aim of this study is to explore strategies and interventions aimed at enhancing employee engagement in remote work

environments. By delving into the factors that influence engagement and identifying effective practices for promoting connection and motivation among remote employees, this research seeks to provide actionable insights for organizations striving to optimize their remote work initiatives. Through empirical research and practical insights, this study aims to contribute to the growing body of knowledge on remote work and offer valuable guidance for organizations navigating the complexities of the remote work landscape.

OBJECTIVE OF THE STUDY

Key Factors: Identify crucial factors influencing engagement, such as effective communication tools, maintaining work-life balance, strong leadership support, and providing job autonomy. Assess Engagement Levels: Evaluate current engagement levels by comparing remote workers with on-site employees through surveys and interviews Explore Challenges: Investigate challenges remote workers face, including isolation, communication gaps, and technological limitations, and understand their impact on engagement. Examine Best Practice analyse successful strategies used by organizations, such as virtual team building activities, flexible work arrangements, and effective communication protocol. Develop and Measure Recommendations: Create practical recommendations based on research findings and measure their impact on metrics like job satisfaction, productivity, retention rates, and employee feedback after implementation.

SCOPE OF THE STUDY

This research comprehensively explores the impact of remote work on employee engagement by setting clear objectives and focusing on remote employees' experiences, challenges, and perceptions. It examines remote work policies, technological infrastructure, and managerial support, highlighting factors like flexibility, communication, and performance metrics. The study delves into employee satisfaction, work-life balance, productivity, and the role of leadership in fostering engagement, comparing remote and on-site work environments to identify differences in engagement and performance outcomes. Employing robust data collection and analysis techniques while addressing ethical considerations and potential limitations, the research aims to provide actionable recommendations for enhancing employee engagement and organizational performance in remote work settings.

REVIEW OF LITERATURE

- 1.Allen, T. D., & Golden, T. D. (2020). Enhancing virtual work: A review of empirical research on tele work and virtual teams. Human Resource Management Review, 30(2)100706
- 2.Berson, Y., & Avolio, B. J. (2020). Putting remote leadership in context: A review and framework for examining the role of distance. The Leadership Quarterly, 31(4), 101388.
- 3. Choudhury, S., & Baral, R. (2021). A systematic review on remote work and employee engagement: A dynamic perspective. Journal of Organizational Behaviour, 42(8), 1063-1081.
- 4.Davenport, T. H., & Anderson, J. (2019). Beyond remote work: A comparative study of virtual team performance. MIT Sloan Management Review, 60(2), 46-55.
- 5.Dikkers, J. S. E., & Thijs, A. (2018). Enhancing employee engagement in virtual teams: A review of interventions and best practices. European Journal of Work and Organizational Psychology, 27(3), 296-309.
- 6.Edmondson, A. C., & Nembhard, I. M. (2019). Enhancing virtual team effectiveness: An integrative framework and future research directions. Academy of Management Annals, 13(1), 276-308.

7. Gajendran, R. S., & Harrison, D. A. (2020). The good, the bad, and the unknown about telecommuting: Meta-analysis of psychological mediators and individual consequences. Journal of Applied Psychology, 105(9), 1024-1041.

8.Golden, T. D., & Veiga, J. F. (2018). The impact of leadership on virtual team performance: The role of communication frequency and quality. Small Group Research, 49(3), 299-325.

9.Grant, C. A., & Gino, F. (2019). A little thanks goes a long way: Explaining why gratitude expressions motivate prosocial behaviour. Journal of Personality and Social Psychology, 117(3), 492-509.

10.Hassard, J., Teoh, K. R. H., & Cox, T. (2019). The future of work and organizational psychology: An agenda for change. Journal of Organizational Behaviour, 40(1), 82-92.

RESEARCH METHODOLOGY

The study focuses on heritage banks in DR. B.S Tomar city, Rajasthan, specifically ICICI Bank and HDFC Bank. Utilizing a descriptive research design, data collection involves questionnaires, interviews, and observations, ensuring completeness and reliability. Primary data is gathered from surveys, interviews, and focus groups with bank HR professionals and employees, while secondary data is sourced from literature, industry reports, and government publications. Tools for analysis include survey questionnaires, interview guides, focus group protocols, and data analysis software like Microsoft Excel or Google Sheets. The sample size is 70 to 80 participants, using simple and convenience sampling methods. The questionnaire comprises quantitative, dichotomous, and multiple-choice questions.

DATA ANALYSIS AND INTERPRETATION

I.Gender

GENDER	PARTICULAR	PERCENTAGE	
Male	40	57.14%	
Female	30	42.86%	
TOTAL	70	100.00%	

Table showing the Gender of the Respondents

Interpretation: The gender distribution of the participants shows a higher representation of males compared to females. Specifically, males constitute a little over half (57.14%) of the total participants, while females represent just under half (42.86%).

II.Age

AGE	PAETICULAR	PERCENTAGE
20-30	20	28.57%
31-40	23	32.86%
41-50	17	24.29%
51& above	10	14.29%
TOTAL	70	100.00%

Table showing the Age of the Respondents

Interpretation: The majority of participants are aged 31-40, likely influencing the study's results due to their dominant perspectives. The smaller representation of those aged 51 and above suggests lesser interest or relevance to older individuals, affecting the study's generalizability.

III.Bank

BANK	NO. OF RESPONDED	PERCENTAGE
ICICI	35	50.00%
HDFC	35	50.00%
TOTAL	70	100.00%

Table showing the Banks of the Respondents

Interpretation: The data shows an equal distribution of respondents between the two banks, each with 50%. This even split allows for unbiased direct comparisons between the banks.

IV.Working year Remotely

WORKING YEAR	R PARTICULAR	PERCENTAGE
REMOTLY		
Less than 6month	33	47.14%
6month to 1 year	21	30.00%
1year to 2year	9	12.68%
2year More than	7	10.00%
TOTAL	70	100.00%

Table showing the Working year of the Respondents

Interpretation: The data shows that 47.14% of respondents have been working remotely for less than 6 months, indicating many are new to remote work. About 30% have 6 months to 1 year of experience, while 12.86% have 1 to 2 years. Only 10% have over 2 years of remote work experience, indicating fewer participants with extensive experience.

V.Satisfaction with communication channel

v spatisfaction with communication channel			
SATISFICATION WITH	PARTICULAR	PERCENTAGE	
COMMUNICATION			
CHANNEL			
Very Satisfied	11	15.71%	
Satisfied	30	42.86%	
Neutral	6	8.57%	
Dissatisfied	23	32.86%	
TOTAL	70	100.00%	

Table showing the Satisfaction with communication channels of the Respondents

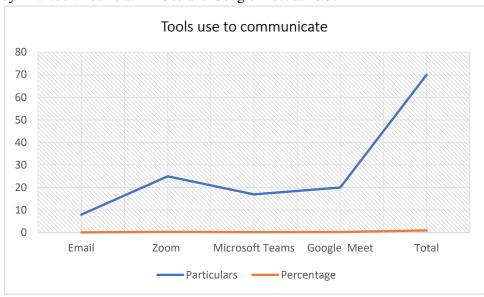
Interpretation: The data reveals 16% of respondents highly satisfied with communication channels, while 33% are dissatisfied, indicating a need for improvements.

VI.Tools use to communication

TOOLS USE TO	PARTICULAR	PERCENTAGE
COMMUNICATION		
Email	8	11.43%
Zoom	25	35.71%
Microsoft	17	24.29%
Google Meet	20	28.57%
TOTAL	70	100.00%

Table showing the Tools use to communicate through remote work

Interpretation: Approximately 11.43% of respondents prefer email, while Zoom is the top choice at 35.71%, followed by Microsoft Teams at 24.29% and Google Meet at 28.57



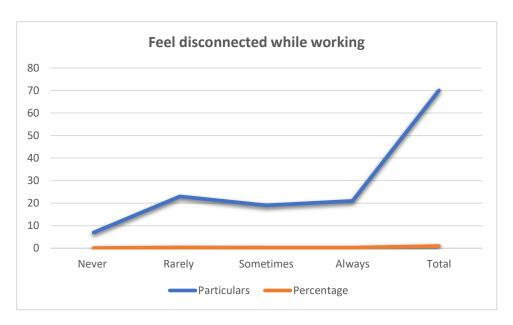
VII.Feel disconnect while working

FEEL DISCONNECTED	PARTICULAR	PERCENTAGE
WHILE WORKING		
Never	7	10.00%
Rarely	23	32.86%
Sometimes	19	27.14%
Always	21	30.00%
TOTAL	70	100.00%

Table showing the employee Feel disconnected while working

Interpretation: The data shows a range of experiences regarding feelings of disconnection while working remotely. While a minority (10.00%) never feels disconnected, a substantial portion experiences occasional (32.86%) or

frequent (27.14%) feelings of disconnection. Notably, 30.00% of respondents always feel disconnected, highlighting a significant challenge that may need to be addressed to enhance remote work experiences and engagement.



VIII.Enough support and guidance of manager

ENOUGH SUPORT AND GUIDANCE OF MANAGER	PARTICULARS	PERCENTAGE
Strongly Agree	13	18.57%
Agree	37	52.86%
Neutral	16	22.86%
Disagree	4	5.71%
TOTAL	70	100.00%

Table showing the Enough support and guidance of manager

Interpretation: The data indicates a generally positive perception of managerial support and guidance among the respondents, with a majority either agreeing or strongly agreeing. A notable portion of respondents feels neutral, suggesting a need for clearer communication or actions from managers to address any potential concerns or uncertainties. While a minority disagrees with the level of support, their feedback is still important to identify areas for improvement in managerial support and guidance for remote work arrangements.

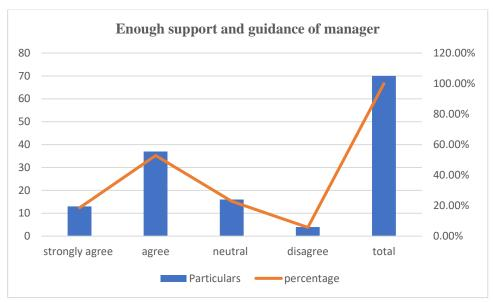


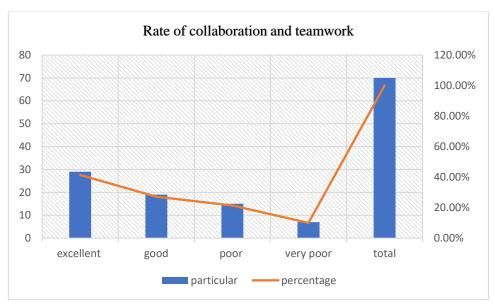
Chart showing the Enough support and guidance of manager

IX.Rate of collaboration and teamwork

RATE OF COLLABORATION AND TEAMWORK	PARTICULAR	PERCENTAGE
Excellent	29	41.43%
Good	19	27.14%
Poor	15	21.43%
Very Poor	7	10.00%
TOTAL	70	100.00%

Table showing the Rate of collaboration and teamwork

Interpretation: The data shows a mixed perception of collaboration and teamwork, with a significant portion rating it as excellent or good (68.57% combined). However, a notable percentage also rated it as poor or very poor (31.43% combined), indicating areas of improvement needed in fostering effective collaboration and teamwork within the work environment. Addressing the concerns highlighted by those who rated collaboration poorly is crucial for enhancing overall team productivity, cohesion, and job satisfaction among employees.



ISSN: 2582-3930

Chart showing the Rate of collaboration and teamwork

X.Comfortability with tools provided for work

Comfortability With Tools Provided For Work	Particulars	Percentage
Very Comfortable	8	11.43%
Comfortable	35	50.00%
Neutral	12	17.14%
Uncomfortable	15	21.43%
Total	70	100.00%

Table showing the Comfortability with tools provided for work

Interpretation: The majority of respondents feel either very comfortable or comfortable with the tools provided for work, showing a generally positive sentiment. However, a notable portion also feels neutral or uncomfortable, indicating areas for improvement in user experience. Addressing these concerns is crucial to ensure employees have the necessary support and tools for efficient and comfortable work.

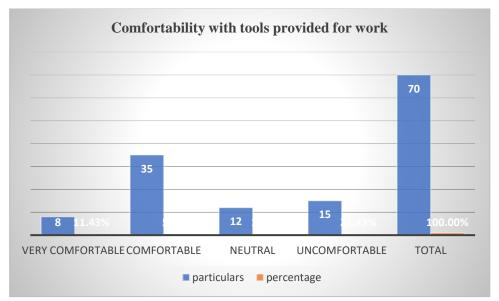


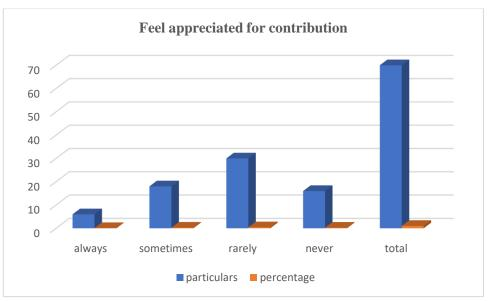
Chart showing the Comfortability with tools provided for work

XI.Feel appreciated for contribution

FEEL APPRECIATED FOR CONTRIBUTION	PARTICUL	ARS PERCENTAGE
Always	6	8.57%
Sometimes	18	25.71%
Rarely	30	42.86%
Never	16	22.86%
TOTAL	70	100.00%

Table showing the Feel appreciated for contribution

Interpretation: The data shows a varied experience among respondents regarding feeling appreciated for their contributions. While a small percentage always feels appreciated and another quarter sometimes feels appreciated, a significant portion rarely (42.86%) or never (22.86%) feels appreciated. Addressing this lack of appreciation is crucial for improving employee morale, motivation, and overall job satisfaction, as feeling valued for contributions is a key aspect of a positive work environment.



ISSN: 2582-3930

Chart showing the Feel appreciated for contribution

XII.Overall job satisfaction while working remotely compared to office work

OVER ALL JOB SATISFACTION WHILE WORKING REMOTELY COMPARED TO OFFICE WORK	PARTICULARS	PERCENTAGE
Much Higher	7	10.0%
Higher	11	15.7%
Average	20	28.6%
Lower	32	45.7%
TOTAL	70	100.0%

Table showing the Overall job satisfaction while working remotely compared to office work.

Interpretation: The data indicates diverse job satisfaction levels with remote work compared to office work. While a small minority (10.0%) feels much higher satisfaction and 15.7% feels higher satisfaction, a notable 45.7% report lower satisfaction with remote work. This suggests significant dissatisfaction that organizations should address by enhancing remote work policies, practices, and support systems to improve overall job satisfaction.

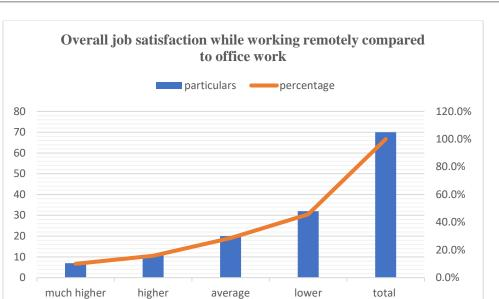


Chart showing the Overall job satisfaction while working remotely compared to office work.

XIII. Challenges employee face during working remotely

Challenges Employee Face During Working Remotely	Particulars	Percentage
Yes	49	70.00%
No	21	30.00%
Total	70	100.00%

Table showing the Challenges employee face during working remotely.

Interpretation: The data shows that 70.00% of employees face challenges while working remotely, highlighting areas needing improvement from organizations. Addressing these challenges is crucial for enhancing the remote work experience, improving satisfaction, and maintaining productivity. While 30.00% of employees do not face challenges, indicating remote work's effectiveness for some, the priority should be on identifying and mitigating common difficulties faced by the majority.

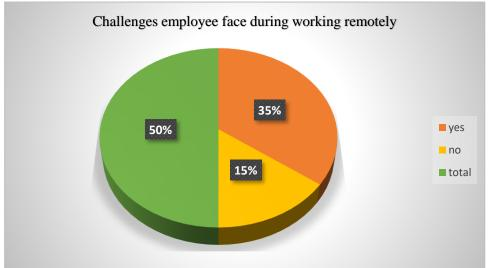


Chart showing the Challenges employee face during working remotely.

© 2024, IJSREM DOI: 10.55041/IJSREM35681 Page 11 www.ijsrem.com

CONCLUSION

To enhance employee engagement in remote work, organizations should prioritize gender equality, promote diversity awareness, offer mentorship to older employees, ensure fair resource distribution, provide equal access to training, develop comprehensive onboarding, offer ongoing support and training, address communication issues, organize team-building activities, train managers for remote teams, foster open communication, use collaborative tools, gather feedback for improvements, provide continuous support, implement recognition programs, regularly evaluate and refine policies, offer flexibility aligned with goals, and proactively address common challenges faced by remote employees.

REFERENCE

- 1. Directions, and lessons for the study of modern work. Journal of Organizational Behavior, 23(4), 383-400.
- 2. Bloom, N., Liang, J., Roberts, J., & Ying, Z. J. (2015). Does working from home work? Bailey, D. E., & Kurland, N. B. (2002). A review of telework research: Findings, new Evidence from a Chinese experiment. The Quarterly Journal of Economics, 130(1), 165-218.
- 3. Cascio, W. F. (2000). Managing a virtual workplace. The Academy of Management Executive, 14(3), 81-90.
- 4. Gajendran, R. S., & Harrison, D. A. (2007). The good, the bad, and the unknown about telecommuting: Meta-analysis of psychological mediators and individual consequences. Journal of Applied Psychology, 92(6), 1524.
- 5. Golden, T. D., & Veiga, J. F. (2008). The impact of superior-subordinate relationships on the commitment, job satisfaction, and performance of virtual workers. The Leadership Quarterly, 19(1), 77-88.
- 6. Grant, C. A., Wallace, L. M., & Spurgeon, P. C. (2013). An exploration of the psychological factors affecting remote e-worker's job effectiveness, well-being and work-life balance. Employee Relations, 35(5), 527-546.
- 7. Greer, T. W., & Payne, S. C. (2014). Overcoming tele work challenges: Outcomes of successful telework strategies. The Psychologist-Manager Journal, 17(2), 87.
- 8. Hill, E. J., Ferris, M., & Märtinson, V. (2003). Does it matter where you work? A comparison of how three work venues (traditional office, virtual office, and home office) influence aspects of work and personal/family life. Journal of Vocational Behavior, 63(2), 220-241.
- 9. Kossek, E. E., Lautsch, B. A., & Eaton, S. C. (2006). Telecommuting, control, and boundary management: Correlates of policy use and practice, job control, and work-family effectiveness. Journal of Vocational Behavior, 68(2), 347-367.
- 10. Kurland, N. B., & Cooper, C. D. (2002). Manager control and employee isolation in telecommuting environments. Journal of High Technology Management Research, 13(1), 107-126.

- 11. Marshall, G. W., Michaels, C. E., & Mulki, J. P. (2007). Workplace isolation: Exploring the construct and its measurement. Psychology and Marketing, 24(3), 195-223.
- 12. Morganson, V. J., Major, D. A., Oborn, K. L., Verive, J. M., & Heelan, M. P. (2010). Comparing tele work locations and traditional work arrangements: Differences in work-life balance support, job satisfaction, and inclusion. Journal of Managerial Psychology, 25(6), 578-595.
- 13. Nakrošienė, A., Bučiūnienė, I., & Goštautaitė, B. (2019). Working from home: Characteristics and outcomes of telework. International Journal of Manpower, 40(1), 87-101.
- 14. O'Neill, T. A., Hambley, L. A., Greidanus, N. S., MacDonnell, R., & Kline, T. J. B. (2009). Predicting teleworker success: An exploration of personality, motivational, situational, and job characteristics. New Technology, Work and Employment, 24(2), 144-162.
- 15. Pyöriä, P. (2011). Managing tele work: Risks, fears and rules. Management Research Review, 34(4), 386-399.
- 16. Raghuram, S., Wiesenfeld, B., & Garud, R. (2003). Technology enabled work: The role of self-efficacy in determining telecommuter adjustment and structuring behavior. Journal of Vocational Behavior, 63(2), 180-198.
- 17. Sardeshmukh, S. R., Sharma, D., & Golden, T. D. (2012). Impact of telework on exhaustion and job engagement: A job demands-resources model approach. Journal of Business and Psychology, 27(3), 277-287.
- 18. Scholefield, G., & Peel, S. (2009). Managers' attitudes to teleworking. New Technology, Work and Employment, 24(1), 24-36

Web sources:

- 1. https://www.google.com/
- 2. https://quillbot.com/
- 3. https://chat.openai.com/
- 4. https://www.perplexity.ai/
- 5. https://near-me.hdfcbank.com/branch-atm-locator/location/rajasthan/jaipur
- 6. https://www.icicibank.com/branch/rajasthan/jaipur/icic0003752
- 7. https://www.researchgate.net/publication/357831099_Employee_Engagement_in_A_Remote_W orking Scenario
- 8. https://scholarworks.waldenu.edu/cgi/viewcontent.cgi?article=14250&context=disserations