

# Enhancing User Experience: A Study on Dialogflow Chatbot Implementation

Burri Srujana Reddy <sup>1</sup>, Areti Rajesh <sup>2</sup>, Dosala Nitisha <sup>3</sup>, Thatikonda karthik <sup>4</sup>,

Mr. P. Rajashekar Reddy <sup>5</sup>

Assistant Professor, Department of CSE, Anurag University Hyderabad

B-Tech, Dept. of CSE

Anurag University Hyderabad.

**1.Abstract** : In recent years, chatbots have become essential for customer service, task automation, and information dissemination. Google's Dialogflow platform offers intuitive tools for building conversational agents. This paper provides an overview of developing smart chatbots with Dialogflow, emphasizing natural language understanding. It covers Dialogflow's architecture, including intents, entities, and fulfillment, and discusses training techniques for chatbot optimization. Additionally, it explores advanced features like external service integration and multilingual support. Overall, it serves as a practical guide for developers and organizations interested in leveraging Dialogflow to create personalized chatbot experiences.

**Keywords** : User input, Conversation flow, Dialog management, User experience (UX)

**Introduction** : In the digital age, businesses aim to improve customer interactions, streamline operations, and offer prompt support. Chatbots are intelligent agents adept at understanding and responding to user inquiries. Dialogflow, a robust platform by Google, excels in creating advanced conversational interfaces.

This introduction aims to provide a foundational understanding of chatbots, elucidate the significance of Dialogflow, and outline the key objectives of utilizing this platform for creating intelligent conversational agents.

Chatbots represent a pivotal advancement in human-computer interaction, enabling users to interact with systems and services using everyday language. By leveraging natural language processing (NLP) and machine learning algorithms, chatbots can comprehend user intents, extract relevant information, and generate contextually appropriate responses. This ability not only enhances user engagement but also facilitates the automation of routine tasks and support services across various domains, including customer support, ecommerce, healthcare, and more.

Dialogflow is a standout platform in conversational AI, offering developers an array of tools and features to efficiently craft, deploy, and manage chatbots. With its intuitive interface and robust natural language processing (NLP) capabilities, developers can create seamless and user-friendly conversational interactions.

Furthermore, Dialogflow seamlessly integrates with Google services and external platforms, empowering developers to access a diverse range of tools and resources to enhance their chatbots' functionality.

In the upcoming sections of this guide, we will closely examine the architecture and components of Dialogflow, explore efficient techniques for constructing conversational flows, delve into strategies for optimizing chatbot performance,

and contemplate ethical considerations in chatbot development.

By the end, readers will possess a comprehensive understanding of how to utilize Dialogflow effectively to build intelligent chatbots that deliver exceptional user experiences.

## 2. Literature Review

Chatbots in Dialogflow have gained significant popularity due to their ability to understand and respond to user queries in a conversational manner. Dialogflow, a natural language processing platform, provides developers with the tools and resources to build intelligent chatbots.

In the literature, researchers have explored various aspects of chatbot development using Dialogflow. They have focused on areas such as intent recognition, entity extraction, context management, and response generation. These studies aim to enhance the accuracy and effectiveness of chatbot interactions.

One common area of research is the evaluation of different machine learning algorithms for intent recognition and entity extraction in Dialogflow chatbots.

Researchers have compared algorithms like Support Vector Machines (SVM), Naive Bayes, and Recurrent Neural Networks (RNN) to determine their performance and efficiency.

Another interesting topic is the integration of external APIs with Dialogflow to enhance the capabilities of chatbots. Researchers have explored the integration of APIs for weather information, news updates, and even third-party services like booking flights or ordering food.

Additionally, researchers have investigated the use of reinforcement learning techniques to improve the conversational abilities of chatbots. By using techniques like Deep Q-Networks (DQN) or Policy

Gradient methods, chatbots can learn from user interactions and adapt their responses accordingly.

One specific area of interest is the deployment of chatbots in real-world applications. Researchers have explored the use of Dialogflow chatbots in customer support, healthcare, and e-commerce domains. These studies focus on evaluating the effectiveness of chatbots in providing accurate and helpful information to users.

Overall, the literature survey highlights the advancements and potential of chatbots in Dialogflow. It showcases the ongoing research efforts to enhance the capabilities of chatbots and improve user experiences.

## 3. Proposed Method

1. **Clearly define the purpose of your chatbot and the specific tasks it will perform.** Identify the target audience and the context in which the chatbot will be used (e.g., food ordering, customer support).
2. **Design Conversation Flow:** Design the conversation flow, including the various intents (actions) the chatbot will understand and the corresponding responses it will provide. Use Dialogflow's intent and entity features to define these interactions.
3. **Collect and Prepare Training Data:** Gather a dataset of example user queries and corresponding responses. This dataset will be used to train the chatbot to understand user inputs and generate appropriate responses. Ensure the dataset covers a wide range of possible queries and scenarios.
4. **Set Up Dialogflow Agent:** Create a new agent in Dialogflow and configure its settings, including language, time zone, and default fallback responses. Define the intents,

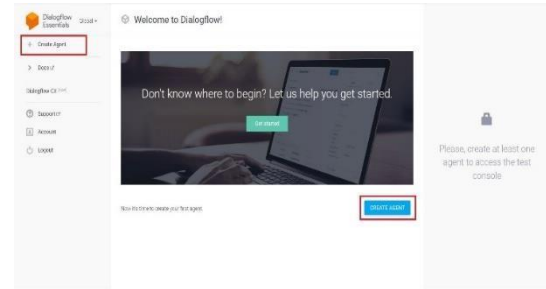
entities, and responses based on the conversation flow designed earlier.

5. **Implement Fulfillment:** If your chatbot requires backend logic or integration with external services (e.g., a database for food orders), implement fulfillment using Dialogflow's webhook feature or integrate with other APIs or services.
6. **Test and Iterate:** Test the chatbot thoroughly using Dialogflow's simulator and with real users. Collect feedback and iterate on the conversation flow, intents, and responses to improve the chatbot's performance and user experience.
7. **Deploy and Monitor:** Once the chatbot is ready, deploy it to your desired platform (e.g., website, messaging app). Monitor its performance and user interactions, and make adjustments as needed to improve its effectiveness.
8. **Continuously Improve:** Chatbots are not static; they require continuous monitoring and improvement. Use analytics and user feedback to identify areas for improvement and update your chatbot regularly to enhance its functionality and user satisfaction.

This proposed method provides a basic framework for developing a chatbot in Dialogflow. Depending on the specific requirements and complexity of your chatbot, you may need to adjust and expand upon these steps.

## 4.Implementation

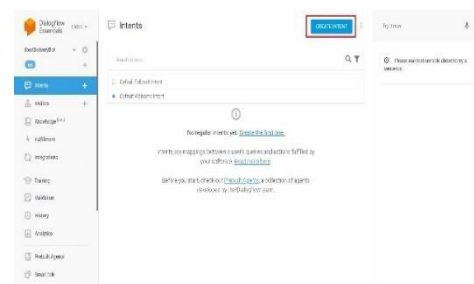
1. Visit Dialogflow and sign in utilizing your Google account
2. Concur to the Terms of Benefit and press on the Make Operator button



3. An specialist speaks to the chatbot as a whole. Enter Specialist Title and tap on the Make button. Note, you cannot utilize whitespaces for naming your agent.



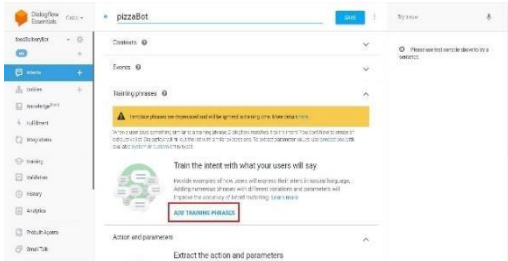
4. Tap on Bury within the cleared out menu board and tap on Make Expectation. Entomb are categories of discussion you need the chatbot to perform. By default, Google Dialogflow incorporates Welcome aim that welcomes the client and leads the discussion. So also, you'll make an aim that inquires for your individual subtle elements, and the Pizza you need, and arrange it. Add an Intent name and press on Include Preparing Expressions.



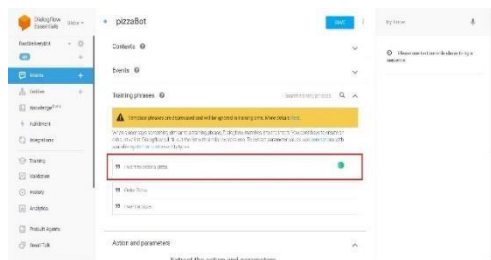
5. There's no one idealize way of discussion. Preparing expressions offer assistance to

prepare the chatbot on different real-life illustrations and answer accordingly

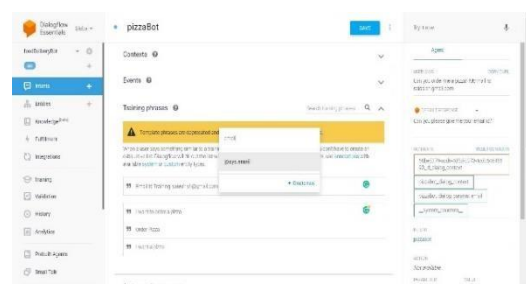
... alternative found on the right.



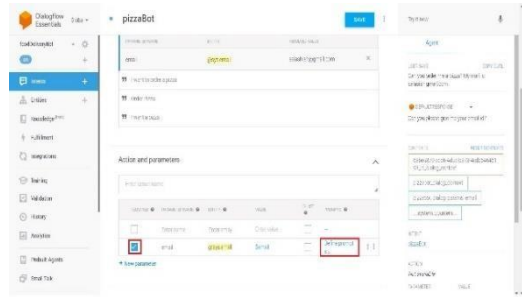
6. Add a few preparing expressions that the client might inquire the chatbot such as, "Arrange Pizza", "I need a Pizza", and "I need to arrange a Pizza."



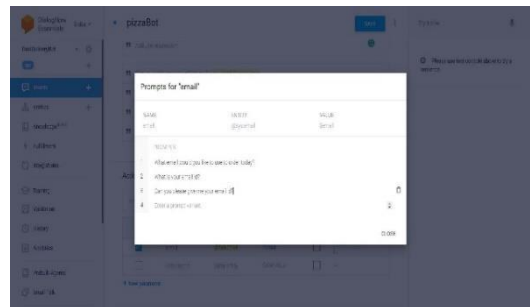
7. To prepare the chatbot to inquire for emails, sort, "E-mail ID Preparing:sampleemail@domainname.com" within the Include client expression field. Doubleclick on the e-mail arrange. A menu shows up. Sort e-mail and select @sys.email.Click on Spare.



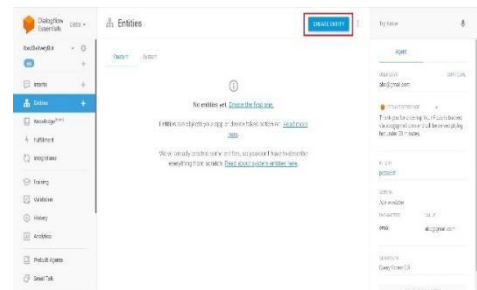
8. Scroll down and check the box another to the e-mail parameter beneath the Activity and parameters area. At that point, tap on the Characterize provoke



9. Include the prompts inquiring for the customer's e-mail.



10. Rehash Steps 7-9 to prepare the chatbot to recognize names, phone numbers, and addresses. Select sort as @sys.givenname, @sys.phone-number, and @sys.address for title, phone number, and address respectively.
11. Within the cleared out menu board, select Substance and tap on the Make Substance button. Substances are a component that makes a difference to recognize and extricate valuable information from human conversation.

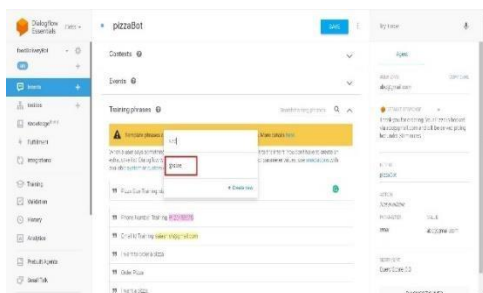


12. Enter an Substance title and include the alternatives you need to give the client one by one. For case, make an Substance called Estimate and include alternatives as Standard, Little, Medium, Expansive, and

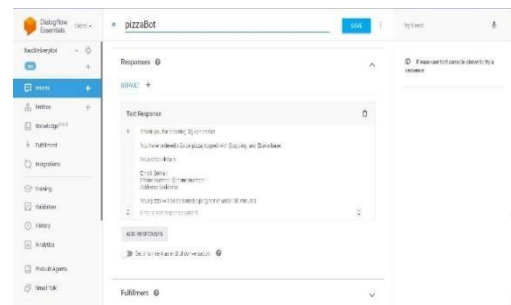
Creature. Tap on Save. Repeat this step to make the Topping substance, the Base substance, and any other customization you need to offer.



13. Go back to Bury and include preparing expressions for the substances made in Step 12. For example, to prepare the chatbot to inquire for pizza estimate, sort, "Pizza Measure Preparing: measure" and double-click on estimate. Select @measure sort. Additionally, rehash this for the base, and topping as well.



14. All the checkboxes and include prompts for all the areas. You'll sort the address arrange of the chatbot by clicking and dragging the double-sided bolt on the furthest right side of each field.
15. Scroll down and enter a content reaction beneath the Reactions area of the Bury page. Utilize the dollar image \$ to embed substances. This will act as the Order Affirmation for this project.



## 5.Result Chatbots

can give moment reactions to client request, moving forward the in general client benefit experience.

**Improved Client Engagement:** Chatbots can lock in clients in intuitively discussions, making the nourishment requesting prepare more locks in and personalized.

**Productive Arrange Administration:** Chatbots can streamline the nourishment requesting prepare, making a difference clients put orders more effectively and accurately.

**Taken a toll Investment funds:** Chatbots can decrease the require for human client benefit agents, driving to fetched reserve funds for businesses.

**24/7 Accessibility:** Chatbots can be accessible 24/7, permitting clients to put orders at any time of day or night.

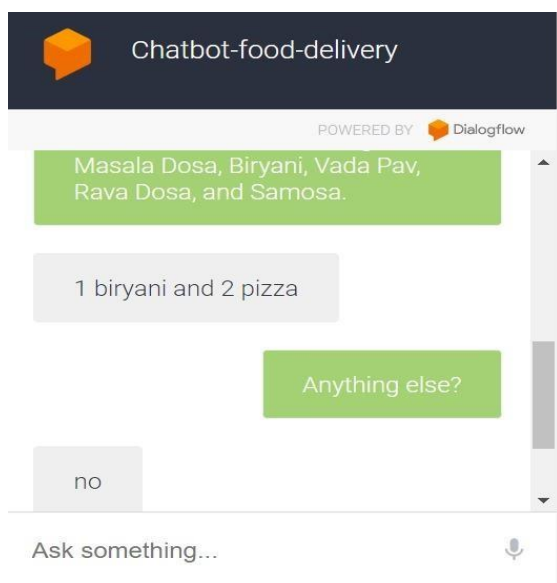
**Information Collection and Examination:** Chatbots can collect profitable information on client inclinations and behavior, which can be utilized to progress showcasing techniques and client service.

**Versatility:** Chatbots can handle numerous client intuitive at the same time, permitting businesses to scale their operations more easily.

**Moved forward Client Dependability:** A well-designed chatbot can upgrade the generally client involvement, driving to expanded client dependability and rehash business.



Generally, employing a chatbot in Dialogflow for food-related intelligent can lead to a more productive and locks in client encounter, eventually profiting both businesses and customers.



## 6. Conclusion

Conclusion, implementing a chatbot in Dialogflow for food-related interactions offers several significant advantages. It can enhance customer service by providing instant responses and personalized interactions, leading to improved user engagement and satisfaction. The efficiency of the food ordering process is also enhanced, allowing customers to place orders more conveniently and accurately. Additionally, businesses can benefit from cost savings due to reduced reliance on human customer service representatives. The 24/7 availability of chatbots ensures that customers can

place orders at any time, further improving the overall customer experience. Data collected by chatbots can provide valuable insights into customer preferences and behavior, enabling businesses to tailor their marketing strategies and improve customer service. Overall, implementing a chatbot in Dialogflow for food-related interactions can lead to increased efficiency, customer satisfaction, and business success in the food industry.

## 7. References

- [1] Developing English Conversation Chatbot Using Dialogflow.
- [2] A Chatbot for Information Security.
- [3] A data science chatbot.
- [4] International journal of advanced research idea and innovation in technologies.
- [5] Ai chatbot using dialogflow.
- [6] A conversation-driven approach for chatbot management.
- [7] Chatbot using dialogflow and web services.
- [8] Chatbot using gated end-to- end memory network.
- [9] Implementation of a chatbot system using ai and nlp.