

Volume: 08 Issue: 04 | April - 2024

SJIF RATING: 8.448

ISSN: 2582-3930

Environmental Monitoring and Control System of Green House with Microcontroller and GSM Using IoT Devices

Dr.G. Kiranmaye Associate Professor kirangambala@gmail.com Guru Nanak Institute of Technology Ibrahimpatnam , Hyderabad dhatraksaishiva0@gmail.com D. SaiShiva Electronics & Communication Engineering Guru Nanak Institute of Technology Ibrahimpatnam , Hyderabad dhatraksaishiva0@gmail.com

G. Sravan Kumar Yadav Electronics & Communication Engineering Guru Nanak Institute of Technology Ibrahimpatnam , Hyderabad sravankyadav2002@gmail.com

ABSTRACT

This paper presents a comprehensive solution for monitoring and controlling greenhouse environments using microcontroller technology and GSM connectivity through IoT devices. The system integrates various sensors to collect real-time data on environmental parameters such as temperature, humidity, soil moisture, and light intensity within the greenhouse. Α microcontroller unit processes the sensor data and executes control actions to optimize environmental conditions for plant growth. Through GSM connectivity, the system enables remote monitoring and control, allowing users to access greenhouse data and adjust settings from anywhere using a mobile device or computer. The proposed system offers efficient management of greenhouse conditions, leading to improved crop yield, reduced resource consumption, and enhanced sustainability in agriculture.

J. Chaitanya Reddy Electronics & Communication Engineering Guru Nanak Institute of Technology Ibrahimpatnam , Hyderabad chaitanyajitta@gmail.com

Continuing from the abstract, the system architecture employs a microcontroller, such as Arduino or Raspberry Pi, as the central processing unit. The microcontroller interfaces with a variety of sensors including temperature sensors, humidity sensors, soil moisture sensors, and light sensors to continuously monitor the greenhouse environment.

Data collected from these sensors are processed in realtime by the microcontroller to make informed decisions regarding environmental control parameters such as irrigation, ventilation, and lighting. Control actions are executed autonomously based on predefined thresholds and algorithms to maintain optimal growing conditions for the plants.

The inclusion of GSM connectivity enables the system to communicate data and receive commands remotely.

VOLUME: 08 ISSUE: 04 | APRIL - 2024

SJIF RATING: 8.448

ISSN: 2582-3930

Users can access the greenhouse monitoring system through a web or mobile application, providing real-time updates on environmental conditions and allowing for remote control of the greenhouse parameters.

Furthermore, the integration of IoT devices allows for scalability and flexibility in the system architecture, facilitating the addition of new sensors or control mechanisms as needed. Additionally, data analytics and machine learning techniques can be implemented to further optimize the system's performance and predictive capabilities.

Overall, the proposed monitoring and control system offers a cost-effective, efficient, and sustainable solution for greenhouse management, with potential applications in commercial agriculture as well as small-scale or hobbyist setups

I.INTRODUCTION

In the era of smart agriculture, the integration of Internet of Things (IoT) technology has revolutionized traditional farming methods. One such application is the implementation of a monitoring and control system for greenhouses using microcontrollers and GSM connectivity. This system enables remote monitoring and management of greenhouse conditions, ensuring optimal growth conditions for crops while maximizing resource efficiency.

In the modern era of agriculture, maximizing crop yields while minimizing resource usage is crucial for sustainability and profitability. Greenhouse farming offers a controlled environment for cultivating crops, but efficient monitoring and control systems are essential to optimize conditions and ensure crop health. Integrating microcontrollers, GSM (Global System for Mobile Communications) technology, and IoT (Internet of Things) devices offers a powerful solution to remotely monitor and control greenhouse parameters.

II.EXISTING SYSTEM

An existing monitoring and control system for a greenhouse with a microcontroller and GSM using IoT devices typically involves sensors to monitor

environmental conditions like temperature, humidity, soil moisture, and light intensity. These sensors are connected to a microcontroller such as Arduino or Raspberry Pi, which collects the data and controls actuators like water pumps, fans, and blinds to maintain optimal conditions inside the greenhouse.

The GSM module allows the system to send real-time data and receive commands remotely via the internet, enabling users to monitor and control the greenhouse from anywhere using a smartphone or computer. This setup provides real-time insights into the greenhouse environment and allows for timely adjustments to optimize plant growth and productivity.Temperature sensors: Measure the ambient temperature inside the greenhouse.

Humidity sensors: Monitor the moisture content in the air.Soil moisture sensors: Measure the moisture level in the soil to ensure proper irrigation.Light sensors: Determine the intensity of sunlight or artificial lighting inside the greenhouse.CO2 sensors: Monitor carbon dioxide levels for optimal plant growth.

Microcontroller: A microcontroller such as Arduino or Raspberry Pi serves as the central processing unit of the system. It collects data from the sensors and processes it to make decisions regarding control actions.Actuators: Actuators are devices that carry out physical actions based on the control decisions made by the microcontroller. Common actuators in a greenhouse system include:Water pumps: Control irrigation by pumping water to the plants based on soil moisture levels.

Fans: Regulate ventilation and airflow to maintain optimal temperature and humidity.

Blinds or curtains: Adjust the amount of sunlight entering the greenhouse to prevent overheating or excessive light exposure.CO2 injection systems: Add carbon dioxide to the greenhouse environment if levels are too low for optimal plant growth.

GSM Module: The GSM module enables communication with the outside world via the cellular network. It allows the system to send real-time data to a central server or cloud platform for remote monitoring. Additionally, users can send commands to the system via SMS or a mobile app to adjust settings or receive alerts in case of abnormal conditions.

IoT Connectivity: The system is typically connected to the internet via Wi-Fi or Ethernet in addition to the GSM module. This enables more robust communication and integration with cloud-based services for data storage,

L



VOLUME: 08 ISSUE: 04 | APRIL - 2024

SJIF RATING: 8.448

ISSN: 2582-3930

analysis, and visualization.User Interface: Users can interact with the system through a user-friendly interface such as a mobile app or web dashboard. They can monitor real-time data from the greenhouse, receive alerts or notifications, and remotely control the system settings.Overall, such a system provides a comprehensive solution for monitoring and controlling greenhouse environments, enabling efficient management of resources and optimizing plant growth conditions for better yields and quality\

III.PROPOSED SYSTEM

A proposed system for monitoring and controlling a greenhouse with a microcontroller and GSM using IoT devices could include sensors to measure parameters like temperature, humidity, soil moisture, and light intensity. These sensors would be connected to a microcontroller, such as Arduino or Raspberry Pi, which collects data and controls actuators like water pumps, fans, and shades based on predefined thresholds.

Additionally, a GSM module would enable remote monitoring and control via SMS or a web interface. Users could receive alerts and updates on their smartphones and remotely adjust settings as needed. The system would provide real-time data on environmental conditions and automate tasks to optimize plant growth while minimizing resource consumption.sensor Array: Install sensors throughout the greenhouse to monitor environmental conditions. This includes temperature sensors to track ambient temperature variations, humidity sensors to measure moisture levels in the air, soil moisture sensors to assess water levels in the soil, light intensity sensors to gauge the amount of light reaching plants, and possibly sensors for other parameters like CO2 levels.

Microcontroller: Use a microcontroller such as Arduino or Raspberry Pi to gather data from the sensors. The microcontroller serves as the brain of the system, processing the incoming data and making decisions based on predefined thresholds and logic.

Actuators: Connect actuators to the microcontroller to control various aspects of the greenhouse environment. For example, water pumps can be activated to irrigate the plants when soil moisture levels drop below a certain threshold. Fans can be turned on to regulate temperature and humidity. Shades or curtains can be automated to adjust the amount of sunlight entering the greenhouse. GSM Module: Incorporate a GSM module into the system to enable communication with the outside world. This allows for remote monitoring and control of the greenhouse via SMS or a web interface. Users can receive real-time updates on environmental conditions and manually adjust settings or trigger actions as needed, even when they are not physically present at the greenhouse.Data Logging and Analysis: Implement a data logging system to record sensor readings over time. This historical data can be analyzed to identify trends, optimize growing conditions, and troubleshoot any issues that arise. It can also be used for research purposes or to improve future iterations of the greenhouse system.

Security and Reliability: Ensure that the system is secure and reliable to prevent unauthorized access and minimize the risk of system failures. This may involve implementing encryption protocols, authentication mechanisms, and backup power sources to keep the system running smoothly.Overall, this integrated monitoring and control system offers a scalable and flexible solution for managing a greenhouse environment, allowing for efficient resource utilization and improved crop yields

IV.METHODOLOGY

Monitoring and controlling a greenhouse using a microcontroller, GSM, and IoT devices typically involves several key steps:Sensor Integration: Install sensors to monitor environmental parameters like temperature, humidity, soil moisture, light intensity, and CO2 levels within the greenhouse. These sensors will collect real-time data and transmit it to the microcontroller.

Microcontroller Setup: Utilize a microcontroller board (e.g., Arduino, Raspberry Pi) as the central processing unit to gather data from sensors, process it, and control various actuators. Connect sensors to the microcontroller board using appropriate interfaces (e.g., analog, digital, I2C).Actuator Control: Implement actuators such as water pumps, fans, heaters, and blinds to regulate environmental conditions based on sensor data and predefined thresholds. The microcontroller should send control signals to these actuators to maintain optimal conditions for plant growth.



GSM Module Integration: Incorporate a GSM module into the system to enable remote monitoring and control via SMS or internet connectivity. This allows users to receive alerts and commands on their mobile devices and remotely adjust greenhouse settings as needed.

IoT Connectivity: Integrate IoT capabilities to enable data transmission to a cloud platform for storage, analysis, and visualization. This can be achieved using Wi-Fi, Ethernet, or cellular connectivity options, depending on the availability of network infrastructure in the greenhouse location.Data Logging and Analysis: Implement data logging functionality to store sensor readings and system events locally or in the cloud. Perform data analysis to identify trends, anomalies, and correlations that can help optimize greenhouse operations and improve crop yields.

User Interface: Develop a user-friendly interface (e.g., web dashboard, mobile app) to visualize realtime sensor data, control actuators remotely, set thresholds, and receive notifications/alerts. This interface should provide insights into greenhouse conditions and allow users to make informed decisions.Security Measures: Implement security measures to protect the system from unauthorized access, data breaches, and cyber-attacks.Conduct field trials to validate system performance under various environmental conditions and optimize control algorithms if necessary.

V.FIGURES

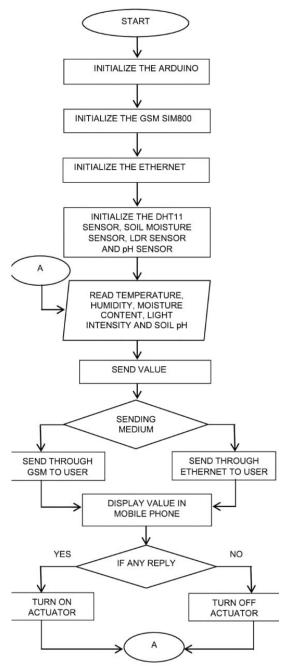


Figure 1. Flowchart of Working

VOLUME: 08 ISSUE: 04 | APRIL - 2024

SJIF RATING: 8.448

ISSN: 2582-3930

VI.Block Diagram

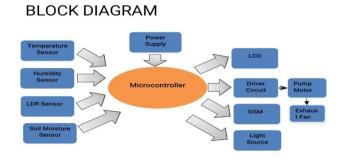


Figure 2. Block diagram

APPLICATIONS

- Public Commercial Greenhouse
- Research and Education
- Urban Agriculture
- Community Gardens
- Home Gardening
- Research and Development
- Environmental Monitoring

VII. HARDWARE DETAIL

Hardware details of wireless sensor networks for monitoring urban air quality, it's essential to understand the components that make up these systems.

Wireless sensor networks consist of various hardware components that work together to collect, process, and transmit data on urban air quality. The key hardware details of these networks include sensors, nodes, communication modules, and data processing units.

Sensors are the heart of wireless sensor networks for air quality monitoring. Different types of sensors are used to detect specific pollutants such as carbon monoxide, sulfur dioxide, and particulate matter. These sensors measure pollutant concentrations and environmental parameters like temperature and humidity, providing crucial data for assessing air quality. Nodes in a wireless sensor network serve as the communication hubs that gather data from sensors and relay it to a central monitoring station. These nodes are equipped with processing capabilities to analyze sensor data, store information, and communicate with other nodes in the network. Nodes are typically battery-powered and designed to operate efficiently in urban environments.

Communication modules enable wireless connectivity within the sensor network. These modules facilitate the transmission of data between sensor nodes, allowing for real-time monitoring of air quality across different locations in the urban area. Communication protocols such as Zigbee, LoRa, or Wi-Fi are commonly used to establish reliable communication links in wireless sensor networks.

Data processing units play a vital role in handling the large volume of data generated by sensors in urban air quality monitoring. These units process and analyze sensor data to extract meaningful insights, identify pollution trends, and generate actionable information for decision-makers. Data processing units may include microcontrollers, processors, and storage devices to manage data effectively.

In summary, the hardware details of wireless sensor networks for monitoring urban air quality encompass sensors, nodes, communication modules, and data processing units that work in synergy to create a robust monitoring system. These components form the foundation of dependable air quality monitoring solutions in urban environments.

A greenhouse monitoring and control system typically involves several hardware components:

Microcontroller: This serves as the brain of the system, controlling sensors, actuators, and communication modules. Popular choices include Arduino, Raspberry Pi, or ESP32.Sensors: Various sensors are used to monitor environmental parameters such as temperature, humidity, light intensity, soil moisture, CO2 levels, and pH. These sensors can be analog or digital depending on the microcontroller used.

Actuators: Actuators are used to control environmental conditions within the greenhouse. These may include relays for controlling heaters, fans, water pumps, and shades.

GSM Module: The GSM module enables communication with the outside world via cellular networks. It allows the system to send alerts, data, and receive commands

Т

VOLUME: 08 ISSUE: 04 | APRIL - 2024

SJIF RATING: 8.448

ISSN: 2582-3930

remotely. Common modules include SIM800, SIM900, or SIM7000.

IOT Devices: These devices enable connectivity to the internet, allowing users to monitor and control the greenhouse remotely using web or mobile applications. Examples include Wi-Fi modules, Ethernet shields, or dedicated IoT development boards with built-in connectivity.Power Supply: A stable power supply is essential to ensure continuous operation of the system. This may involve using batteries, solar panels, or mains power depending on the location and requirements of the greenhouse.Enclosure: All the components should be housed in a suitable enclosure to protect them from environmental factors such as moisture, dust, and pests.




Figure .3 hardware components

VIII. DESCRIPTION OF SOFTWARE

Software Hardware Components:

Microcontroller: This serves as the brain of the system, controlling various sensors and actuators within the greenhouse. Common choices include Arduino or Raspberry Pi.

Sensors: These devices monitor environmental parameters such as temperature, humidity, soil moisture, light intensity, and CO2 levels inside the greenhouse. Examples include temperature sensors, humidity sensors, soil moisture sensors, light sensors, and CO2 sensors.

Actuators: These devices are responsible for controlling environmental parameters based on sensor readings. Examples include relays for controlling fans, heaters, misters, and motors for opening/closing vents. GSM Module: This module enables communication between the microcontroller and the user's smartphone or computer via the GSM network, allowing remote monitoring and control. Software Components:

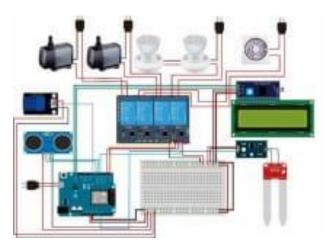
Firmware: This is the software that runs on the microcontroller. It includes code to read sensor data, analyze it, and control actuators accordingly. It also manages communication with the GSM module for remote access.

User Interface: This can be a mobile app or a web-based dashboard that allows users to monitor greenhouse conditions in real-time, receive alerts, and remotely control environmental parameters. The interface typically displays sensor readings, historical data, and allows users to set desired conditions and control actuators.

Communication Protocols: The software implements communication protocols such as MQTT or HTTP for transmitting data between the microcontroller and the user interface.

Data Storage and Analysis: The system may include a database for storing historical sensor data, allowing users to analyze trends and make informed decisions about greenhouse management.

IX . SCHEMATIC DIAGRAMS



VOLUME: 08 ISSUE: 04 | APRIL - 2024

SJIF RATING: 8.448

ISSN: 2582-3930



Figure 4. Hardware

CONCLUSION

The implementation of a monitoring and control system for a greenhouse using a microcontroller, GSM, and IoT devices offers several key advantages.

Remote Monitoring: It allows farmers or greenhouse managers to monitor environmental conditions such as temperature, humidity, soil moisture, and light levels remotely via their smartphones or computers.

Real-time Alerts: The system can send real-time alerts to users in case of any deviations from optimal conditions, enabling them to take immediate action to prevent crop damage or loss.

Automation: With the integration of IoT devices, the system can automate tasks such as watering, ventilation, and shading based on preset parameters, reducing the need for manual intervention and ensuring consistent crop care.

Data Analysis: The system can collect and analyze data over time, providing insights into trends and patterns in environmental conditions within the greenhouse. This data can be used to optimize crop production, improve resource efficiency, and make informed decisions.

Cost and Resource Savings: By optimizing environmental conditions and automating tasks, the system can help reduce water, energy, and labor costs, while also maximizing crop yields and quality.In conclusion, the integration of a monitoring and control system for greenhouses using microcontrollers, GSM, and IoT devices offers enhanced efficiency, productivity, and sustainability in agricultural practices.

ACKNOWLEDGMENT

This project is an acknowledgement to the inspiration, drive and technical assistance contributed by many individuals. This project would have never seen light of this day without the help and guidance we have received. We are immensely thankful to all the individuals whose dedication and support helped turn our idea into a tangible, impactful application.It's our privilege and pleasure to express our profound sense of gratitude to **G.KIRANMAYEE,ASSOC.PROFESSOR**,

Department of ECE for his guidance throughout this dissertation work.

We express our sincere thanks to Mrs. **G. PRAVEENA REDDY**, Project Coordinator and my entire faculty, without their constant encouragement and everlasting support this work would not have been possible.

We express our sincere gratitude to Dr. S. P. Yadav, Head of the Department, Electronics and Communication Engineering for his precious suggestions for the successful completion of this project. He is also a great source of inspiration to our work.

We would like to express my profound sense of gratitude to Dr. S. Sreenatha Reddy, Principal for his valuable and constant guidance.

We would like to express our deep sense of gratitude to Dr. H.S. Saini, Managing Director, Guru Nanak Group of Institutions for his tremendous support, encouragement and inspiration. Lastly, We would like to thank all the other staff members, both teaching and non-teaching, which have extended their timely help and eased my work.

In All Sincerity,

D. SaiShiva-21835A0404

J. Chaitanya Reddy-20831A0442

G. Sravan Kumar Yadav-20831A0435

REFERENCES

[1] Rooppahuja, H.K. verma, moinUddin. June 2013 "A Wireless Sensor Networks for Greenhouse

Climate Control" IEEE CS on PERVASIVE computing.

[2] L. Dan, C. Xin, H. Chongwei, and J. Liangliang, "Intelligent Agriculture Greenhouse Environment

Monitoring System Based on IOT Technology," in Intelligent Transportation, Big Data and Smart

L

VOLUME: 08 ISSUE: 04 | APRIL - 2024

SJIF RATING: 8.448

ISSN: 2582-3930

City (ICITBS), 2015 International Conference on, pp. 487-490, 2015

[3] Liu Dan, Sun Jianmei, Yu Yang and Xiang Jianqiu, "Precise Agricultural Greenhouses Based on

the IRT and Fuzzy Control",International Conference on Intelligent Transportation, Big Data &Smart City (ICITBS) 2016.

[4] Vimal, P. V., and Shivaprakasha, K. S. (2017), "IOT based greenhouse environment monitoring

and controlling system using Arduino platform", IEEE International Conference on Intelligent

Computing, Instrumentation and Control Technologies (ICICICT), pp. 1514-1519.

[5] Neel P.Shah, and Priyang P. Bhatt, "Greenhouse Automation and Monitoring System Design and

Implementation", International Journal of Advanced Research in Computer Science (IJARCS), Vol

8, Issue 9,2017.

[6] Zaidon Faisal Shenan, Ali Fadhil Marhoon, and Abbas A. Jasim, "IoTbased intelligent greenhouse

monitoring and control system", Basrah Journal for Engineering Science (2017), Vol. 17(1), pp. 61-69.

[7] Mohammadibrahim Korti; Basavaraj S. Malapur; Smita Gour; Rajesh M. Biradar. "Shuchi 1.0: Robetia System For Autometic Samagation of Wester & Floor

Robotic System For Automatic Segregation of Waste & Floor Cleaning". International Research

Journal on Advanced Science Hub, 4, 02, 2022, 31-37. doi: 10.47392/irjash.2022.007

[8] Rupali Satpute, Hemant Gaikwad, Shoaib Khan, Aaditya Inamdar and Deep Dave, "IOT Based

Greenhouse Monitoring System", International Journal for Research in Applied Science &

Engineering Technology (IJRASET), Volume 6 Issue IV, April 2018.

[9] Jayaty, Dhruv Binani and Mrs. S. Nagadevi, "IoT Based Polyhouse Monitoring and Control

System", International Journal of Pure and Applied Mathematics, Volume 118, No. 20, 2018, pp.

4261-4265.

[10]Dhanalakshmi M.; Radha V.. "Vehicular Air Purifier – IoT Enabled System with Artificial

Intelligence to Prevent Air Pollution". International Research Journal on Advanced Science Hub, 3,Special Issue 7S, 2021, 74-78. doi: 10.47392/irjash.2021.213