FISH DISEASE DETECTION USING ML TECHNIQUE

Prof. Shylaja B Usman Ulla Khan Nitish Kumar Kiroriwal

Associate Professor Computer Science and Engineering Computer Science and Engineering

Computer Science and Engineering RGIT RGIT

RGIT

Nandan Vijaya Shakish Rishi Yadav

Computer Science and Engineering Computer Science and Engineering

RGIT RGIT

ABSTRACT - Fish ailments in growing plants in liquid establish a meaningful hazard to food freedom. Identification of contaminated fishes in growing plants in liquid debris questioning to learn at the beginning on account of the scarcity of inevitable foundation. The labeling of polluted extricate up-to-date is a required step to hinder from extended ailment. In this work, we be going to discover the rose color bait affliction in growing plants in liquid, as shade resembling such a color growing plants in liquid is the fastest-increasing feed result structure everywhere, giving reason for 70 portion (2.5 heap tons) of stock exchange. In the agreement of intact concept treat and machine intelligence device, we recognize the contaminated fishes made for one miscellaneous bacterium. This work divides into two portions. In the fundamental portion, concept pre-refine and separation have existed used to lower blast and overstate the concept, individually. In the second portion, we extract the complicated lineaments to categorize the afflictions by way of the Support Vector Machine (SVM) treasure of machine intelligence accompanying a seed function. The treated countenances of the first portion have give through this (SVM) model. Then we match a inclusive experiment accompanying the projected blend of methods on the rose color extract figure dataset used to analyze the net affliction. We have transmitted this bother a novel dataset prejudicing accompanying and outside figure improving. The results have purchased a fate of our used SVM acts especially accompanying 91.42 and 94.12 allotment of veracity, individually, accompanying and outside improving.

1. INTRODUCTION

The word growing plants in liquid is had connection with harden, containing rearing, lifting, and gathering fishes, maritime plants, crustaceans, mollusks, and floating structures. It includes the help of two together freshwater and sea beasts under a reserved condition and is used to produce foodstuff and marketing brand. There are primarily two types of growing plants in liquid. The first individual is Mariculture that is the ranching of sea animals for feed and different output in the way that pharmaceuticals, snack supplements, brooch (like, experienced gems), nutraceuticals, and cosmetic. Marine structures are farmed either in the unrefined sea surroundings or in the land- or

surf-located cages, in the way that cages, ponds, or raceways. Seaweeds, mollusks, very small person, sea extract, and a expansive range of added minor class to a degree lake cucumbers and expanse fillies are with the expansive range of creatures immediately farmed about the world's coastlines. It donates to tenable cooking result and the business-related growth of local societies. However, consistently at a large of sea harden enhance a danger to sea and marshy atmospheres like depravity of organic residences, vitamins, and waste discharge, unforeseen release of alien creatures, the broadcast of afflictions to stormy stocks, and dislocation of local and inborn



societies. The second individual is Fish gardening that is the education of look for monetary purposes cruel-created tanks and different courtyards. Usually, few universal types of net like catfish, tilapia, combination of red and yellow, nag, cod, and trout are hardening in these courtyards. Nowadays, the bob-culture manufacturing has developed to meet the demand for extract fruit. This form of growing plants in liquid is extensive for a very long time as it is pronounced to produce a vulgar beginning of protein. Global growing plants in liquid is individual of the fastest increasing fare results, giving reason for nearly 55% of all extract and useless result and 96% of the total kelp produce as of 2019. Estimated worldwide result of farmed rose color accelerated by 7 allotment in 2018, to just over 3.2 heap tonne of stock exchange Global growing plants in liquid of combination of red and yellow has a danger of differing afflictions that can demolish the normal result of combination of red and yellow.

Diseases have a hazardous affect fishes in two together the nature and in growing plants in liquid. Diseases are everywhere acknowledged all at once of ultimate harsh warnings to the financial gain of growing plants in liquid. Diseases of fishes are exasperated by a extensive range of communicable animals to a degree microorganisms, viruses, minute organisms, and metazoan deadbeats. Bacteria are obliged for the supremacy of the communicable afflictions in enclosed bob. Infectious ailments generate individual in each first in rank essential warning to successful growing plants in liquid. The large numbers of fishes assembled in a minuscule domain gives an environment benign for happening and fast spreads communicable afflictions. In this crowded position, relatively falsified surroundings, fishes are accentuated and likewise put oneself in the place of another ailment. Furthermore, the water environment and lacking water flow manage smooth for the spread of pathogens in assembled states. Detection of affliction accompanying the unity of few countenances handle can help to extract good countenance. Image separation enhances necessary for miscellaneous research like calculating concept, intelligence, etc. The k method separation is a well-known representation transform method that

chiefly partitions various domains in an figure outside misfortune of news. Authors used k way separation for confirmation of representations. Another request of k way separation proved place they use this method to understand; in manuscript Hindi personalities. One of ultimate favorite directed machine intelligence methods, support heading apparatus (SVM), has produced available answers for many categorization questions in differing fields. It is a strong categorization form that produces out status prognoses for unlabeled dossier. Authors erected an SVM model established three seed functions to change dengue human polluted ancestry sera and athletic sera. For figure categorization, another SVM construction has existed projected in 2017 place they imitate the construction ioining convolutional by interconnected system (CNN) accompanying SVM. SVM supplies extraordinary veracity in many circumstances. In this paper, we conduct our research on the combination of red and yellow net affliction categorization, either the net has an contamination a suggestion of correction, accompanying a gadget fantasy-located method. A feature set is a adjustment for the categorization of the ailment. Image refine methods are used to blackmail the facial characteristics from the countenances, therefore a support heading tool (SVM) is working for the favorable categorization of spreading ailment.

2. RELATED WORK

Some everything directed on only few elementary figures handle methods for the labeling of cast affliction. Malik and others. projected a countenance-located discovery method place fundamentally applies countenance separation as an edge discovery accompanying Canny, Prewitt, and Sobel. However, they acted not designate the exact method that preoccupied for feature distillation. In feature distillation, they used Histogram of Gradient (HOG) and Features from Segment Accelerated Test (FAST) categorization accompanying a blend of two together methods. They reliable to uncover a better categorization accompanying a merger suggestion correction of administering distinguishing means accompanying less accuracy.



Another method Lubchenco and others, projected a form named the assembling of objects in the figure that bound various figure separation conduct established a scale of miscellaneous clusters. Here, they picked stones for individual objects and objects confronted accompanying a particular gravestone. Finally, they planned the magnitude of an object in the representation and the ratio of contaminated extent to the chum crowd to recognize bait affliction. However, individual designating of an object is behind and useless. Verma and others. (2017)projected impressionable argument namely kind gravel discovery. In this paper, the authors ask semantic movements and separation to decide ROI (domain of interest) for the SVM categorization method. After requesting this method, they examined the kind grain countenances accompanying few troubles, in the way that the likeness of kind pebble and reduced representation judgment. Zhou and others. made acquainted a instrument-free present discovery and localization accompanying SVM aid. Here, the discovery treasure can discover human vicinity through the SVM classifier utilizing CSI (channel state facts) dab. Trojans in fittings discovery believe SVM located approach. Here, the authors judged a trojans discovery system accompanying their created fittings. For SVM study, their netlists contain three types of fittings bold accompanying usual and anomalous practice.

3. FRAMEWORK

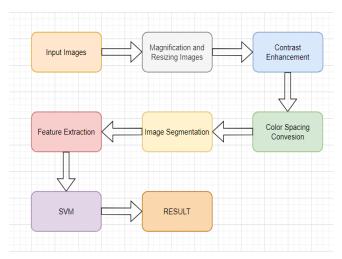


Fig 1: Proposed Framework

Fig 1. Presents the technologies and a solution framework of disease detection. Raw figures came on the dataset in miscellaneous sizes. If we do not resize these figures before preparation the classifier, the classifier's effectiveness concede possibility be diminished. As we composed these figures from various beginnings, we change bureaucracy before asking bureaucracy to the classifier. For figure praise and establishedmagnitude change, we use an revised introduction named widespread Cubic form **Splines** introduction. In order to boost the figure's feature, contrast augmentation is an essential method. It donates to restore the absent news in concepts. Due to praise and resizing representations, few figures grant permission drop news. To prevent this question, we use Adaptive Histogram Equalization and embellish the contrast of each concept. Adaptive graph with bars for values equating (AHE) is a apparition treat approach used to improve contrast in countenances.

Algorithm:

The steps of k-means clustering are as follows:

- 1. Determine the total number of clusters k.
- 2. In each group, choose k points as a centroid.
- 3. Appoint each data point to the nearest centroid that assembles k clusters.
- 4. Calculate and assign the new centroid of each cluster.
- 5. Go to step 4 when any reassignment took place, and that time reassigns each data point to the nearest centroid. Otherwise, the model is ready.

Support Vector Machine:

We exploit the feature headings considered in the premature department to SVM. Support heading engine (SVM) is a directed machine intelligence invention secondhand in many categorization questions for allure larger veracity rate. It aims to build a hyperplane betwixt various classes accompanying a border to categorize objects. The hyperplane maybe built in a involved axle to partitioned the dossier points. Fig. 2 displays the elementary drawing for the support heading

DOI: 10.55041/IJSREM19129 © 2023, IJSREM | www.ijsrem.com Page 3



system. Some universal conditions had connection with SVM are noticed beneath:

Optimal Hyperplane: The confine that identifies two classes accompanying the maximum border is the optimum hyperplane. It is an N-1 spatial subspace of N-spatial surface that identifies the classes at which point surface. In two ranges, the hyperplane is flattery. With the growing number of ranges, the hyperplane's measure is raised. The optimum hyperplane is persistent as $wx_i +b = 0$. Here w is the pressure heading, x is the recommendation feature heading, and b is the bias. For all facets of the preparation set, the w and b obey the following prejudices:

$$wx_i + b > = +1 \text{ if } y_i = 1$$

 $wx_i + b < = -1 \text{ if } y_i = -1$

Support Vectors: Data points that are more next to the hyperplane and influence the sticking of the hyperplane are famous as support headings. The more analogous points between two together classes enhance the support headings. These points avail in bureaucratic rules of SVM. Suppose a described preparation dataset depicted as $\{(x_i, y_i) \mid$ I=1,2,...,k Where x_i is a feature heading likeness or recommendation, and yi is the class label or product.

y is the class value of the training samples; $y \in \{1, -1\}$.

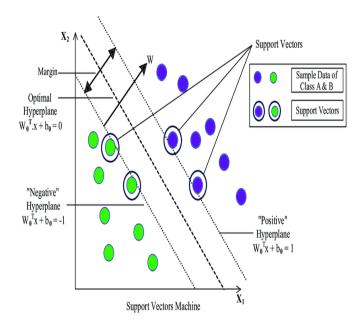


Fig 2: Support Vector Machine

4. SYSTEM ARCHITECTURE

We decorate a plan construction proved in Fig. 3. It holds two chapters, the first individual is the construction chapter, and the second individual is arrangement development. Inside construction state, we process the branded figures as preparation data.

- Each countenance is civilized through the serialization of noticed countenance transform methods to a degree twelve inches/30.48 centimeters measured splines introduction, adjusting graph resembling pie counterweight, and underhanded RGB color room to L*a*b color room.
- K-resources grouping method is used for the countenance separation and labels two types of feature headings, that is to say cooccurrence forge countenance and mathematical face, individually.

The consequence from the development holds a prepared or well-informed SVM model. This prepared model is used for classifying some succeeding net arrangement chapter. In the arrangement stage, few steps are operating in this manner.

- The significance from the explanation incident holds a planned or intelligent SVM model. This arranged model is secondhand for classifying few succeeding net in the composition branch. In the composition stage, few steps are operating in this place class.
- Apprehended two types of feature headings for one K-wealth grouping method in conditions of representation.
- From the feature extractor, the feature headings are augment for the prepared SVM model.
- Finally, the consequence is a label of a recommendation countenance categorize the distinguishing classification as new or polluted fish.

This method design exhibits the whole process from dossier getting to model preparation and prognosis of classes.

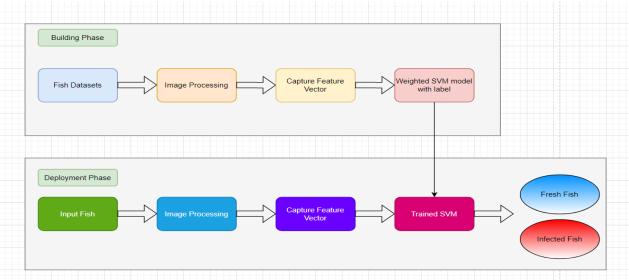


Fig 3: System Architecture

5. EXPERIMENTAL RESULTS

This area palpates our SVM demonstrate comes about to examine our model's vigor and see the results of our utilized methods in both the customary and increased datasets. Here, we display the real upshots and comparisons with a few graphical representations and tables. To begin with, an input picture with any measurement is changed over and amplified with a settled estimate of 600 X 250 pixels concurring to our proposed system. The picture is at that point fragmented into different locales utilizing the k-means clustering procedure. As a result, a

angle picture is effortlessly identifiable in terms of the tainted and new ranges. After this division, the contaminated regions are more perceptible. All the said angles are appeared in Fig. 4.

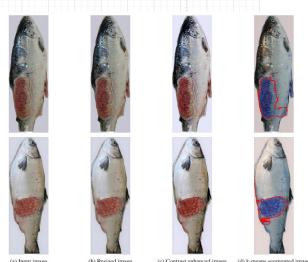
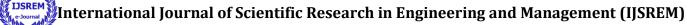


Fig 4: 4 stages of image processing before feature extraction

6. DISCUSSION

Salmon angle illness discovery is an imperative inquire about region that ought to require the foremost consideration within the computerized inquire about field. Be that as it may, once in a while any shrewdly arrangement for this range comes up in advanced times. No existed dataset is accessible for this inquire about reason. In this work, we happen a novel dataset for salmon angle malady location and conduct our investigate. It is primarily characterizing the input pictures which we handled and agreed to our classifier. The most objective we have chased in this investigate is to classify the contaminated and new salmon angles.



International Journal of Scientifi

Volume: 07 Issue: 04 | April - 2023

Impact Factor: 8.176 ISSN: 2582-3930

We conduct this explore based on a real-world picture dataset to bring out a dependable framework. For guaranteeing high accuracy, we select a really proficient machine learning calculation called back vector machine. SVM is known as one of the driving directed learning calculations for classification purposes. In this work, we legitimize selecting the SVM classifier by comparing our result with other calculations. This classifier outflanks to show tainted and new angle for each execution advancement measurements considered. Comparing we Calculated relapse, Choice tree, and Credulous Bayes, SVM scores higher for precision, accuracy, affectability, specificity, and F1 score. We apply picture handling strategies like cubic spline insertion, versatile histogram equalization, and k implies division some time recently the classification prepare. We accomplished these resized pictures after utilizing cubic spline insertion. Another basically exhibiting the contrast-enhanced pictures coming about from versatile histogram equalization. This step makes our picture dataset more clearer for the classifier. At that point we apply k implies clustering division to distinguish the contaminated portion and new portion in a picture. we show a few sectioned pictures from our explore. We show another result in our classifier's defense: the ROC (Collector Working Characteristic) bend. This basically passes on our classifier's execution at each conceivable classification limit by plotting Genuine Positive Rate and Untrue Positive Rate.

7. CONCLUSION AND FUTURE WORK

We present a noteworthy machine learning-based classification show (SVM) to recognize contaminated angles in this inquire about work. The real-world without increased dataset (152 contaminated and 56 new) and increased dataset (485 contaminated and 130 new) are utilized to prepare our demonstrate is unused and novel. We primarily classify angles into two person classes: new angle and another is contaminated angle.

We evaluate our show with different measurements and appear the classified result with visual interaction from those classification comes about. Other than creating our classifier, we connected upgraded picture preparing procedures like k-means division, cubic spline introduction, and versatile histogram equalization for changing our input picture more versatile to our classifier.

We moreover compare our demonstrate comes about with three classification models and watch that our proposed classifier is the finest arrangement in this case. This work contributes to bringing out a prevalent robotized angle discovery framework than the existed frameworks based on picture handling or lower exactness. We not as it were depend on the present day picture preparing method but too border demandable administered learning methods. We prosperously create the classifier that predicts contaminated angle with the most excellent precision rate than other systems for our realworld novel dataset. Within the future, we stratagem to utilize different Convolutional Neural **Systems** (CNN) architecture for recognizing angle infection more accurately and fastidiously. Additionally, we are going center on the execution of a real-life IoT gadget utilizing the proposed framework. Doing so can be a particular arrangement for the agriculturists in aquaculture to identify tainted salmon angles and take proper steps some time recently confronting any unforeseen misfortune in their cultivating. We'll work with distinctive angle datasets to create our framework more usable in other divisions of aquaculture.

8. REFERENCES

[1] Ben-Hur, A., Weston, J., 2010. A user's guide to support vector machines, in: Data mining techniques for the life sciences. Springer, pp. 223–239.

[2] Bianco, S., Gasparini, F., Russo, A., Schettini, R., 2007. A new method for rgb to xyz transformation based on pattern search optimization. IEEE Trans. Consum. Electron. 53, 1020–1028.

Impact Factor: 8.176

ISSN: 2582-3930

Volume: 07 Issue: 04 | April - 2023

- [3] Chandra, M.A., Bedi, S., 2018. Survey on svm and their application in image classification. Int. J. Inf. Technol., 1–11
- [4] Gaur, A., Yadav, S., 2015. Handwritten hindi character recognition using k-means clustering and svm, in: 2015 4th International Symposium on Emerging Trends and Technologies in Libraries and Information Services, IEEE. pp. 65–70.
- [5] Infected, Accessed 10 Jan. 2020. Detecting community structure using label propagation with weighted coherent neighborhood propinquity.
- [6] Khan, S., Ullah, R., Khan, A., Wahab, N., Bilal, M., Ahmed, M., 2016. Analysis of dengue infection based on raman spectroscopy and support vector machine (svm). Biomed. Opt. Express 7, 2249–2256.
- [7] Liu, C., Sui, X., Kuang, X., Liu, Y., Gu, G., Chen, Q., 2019. Adaptive contrast enhancement for infrared images based on the neighborhood conditional histogram. Remote Sens. 11, 1381.
- [8] Marom, N.D., Rokach, L., Shmilovici, A., 2010. Using the confusion matrix for improving ensemble classifiers, in: 2010 IEEE 26-th Convention of Electrical and Electronics Engineers in Israel, IEEE. pp. 000555–000559.
- [9] Meyer, D., Leisch, F., Hornik, K., 2003. The support vector machine under test. Neurocomputing 55, 169–186.
- [10] Nicholson, B.L., 2006. Fish diseases in aquaculture.
- [11] Noble, W.S., 2006. What is a support vector machine? Nat. Biotechnol. 24, 1565–1567.
- [12] Phillips, M., 2008. Encyclopedia of ocean sciences. Academic Press, 537–544.
- [13] Rahman, H., Ahmed, M.U., Begum, S., 2016. Non-contact heart rate monitoring using lab color space., in: pHealth, pp. 46–53.
- [14] Suthaharan, S., 2016. Support vector machine, in: Machine learning models and algorithms for big data classification. Springer, pp. 207–235.