

# Harnessing deep learning to forecast customer churn in telecommunication

Ch. Suman Chakravarthy <sup>1</sup>, G. Vaishnavi<sup>2</sup>, D. Pavan Kumar<sup>3</sup>, B. SriRam<sup>4</sup>, D.Sai Keerthana<sup>5</sup>

<sup>1</sup>Assistant Professor in Department of CSE, Raghu Engineering College <sup>2</sup>B.Tech Computer Science and Engineering (CSE-AIML), Raghu Institute of Technology <sup>3</sup>B.Tech Computer Science and Engineering (CSE-AIML), Raghu Institute of Technology <sup>4</sup>B.Tech Computer Science and Engineering (CSE-AIML), Raghu Institute of Technology <sup>5</sup>B.Tech Computer Science and Engineering (CSE-AIML), Raghu Institute of Technology <sup>\*\*\*</sup>

#### **ABSTRACT:**

Losing customers, or customer churn, is a major problem for companies that has an impact on growth and revenue. With the help of deep learning techniques, this research seeks to precisely identify which customers are most likely to depart, allowing businesses to take proactive measures to retain them. This study uses sophisticated neural networks, such as Convolutional Neural Networks (CNNs) and Recurrent Neural Networks (RNNs), to identify trends in consumer interactions and behavior. To guarantee high predicted accuracy, the process includes feature engineering, data preparation, and model optimization. will Effectiveness be assessed using performance indicators like F1 score, recall, and precision. Additionally, interpretability methods like SHAP (Shapley Additive explanations) will pinpoint the primary causes of attrition, offering useful information to direct client retention tactics.

#### **KEYWORDS:**

RNN, CNN, interpretability, SHAP, deep learning, customer churn.

## **INTRODUCTION:**

Losing customers, or customer churn, is a major problem for companies, especially in fiercely competitive sectors like retail, subscriptionbased services, and telecoms. Because it is sometimes more expensive to acquire new customers than to keep current ones, churn affects revenue and raises operating costs. Sustainable business growth depends on early detection of at-risk clients and the application of focused retention tactics.

Predictive modeling has become a potent instrument to combat churn as a result of developments in data analytics and machine learning. The intricate linkages found in consumer data are frequently missed by conventional methods like logistic regression and decision trees. The goal of utilizing deep learning to predict customer churn in a telecommunications project is to create an accurate and interpretable deep learning-based solution for customer churn prediction. The study highlights how crucial it is to comprehend the elements that contribute to customer attrition in order for companies to create proactive retention plans that will eventually increase client happiness and loyalty.

Originally created for image processing, convolutional neural networks, or CNNs, have also been used in churn prediction, especially when examining organized and tabular data. CNNs, for instance, can provide a

÷



comprehensive picture of customer behavior by simultaneously analyzing transaction volumes, client demographics, and service usage. To solve this problem, methods such as LIME (Local Interpretable Model-agnostic Explanations) and SHAP (Shapley Additive explanations) have been created. Each characteristic is given a contribution value by SHAP, which highlights the elements most important to a prediction. For example, SHAP can show that high monthly fees and a brief contract duration are the main causes of client attrition for a specific market. Gaining the trust of stakeholders and making meaningful findings possible have been made possible by this transparency



## LITERATURE SURVEY:

A lot of research has been done on customer churn prediction, especially in the telecom sector. Although they highlighted their shortcomings when dealing with complicated data, Verbeke et al. (2012) showed how wellsuited traditional machine learning methods like logistic regression and random forests are for churn prediction. The superiority of deep learning techniques is demonstrated by recent investigations. For example, feedforward neural networks were used by Guo et al. (2020) and produced better accuracy than conventional models. RNNs have demonstrated a great deal of potential in identifying sequential consumer behavior. RNNs were used by Wu et al. (2018) to model temporal patterns in subscriptionbased services and forecast churn. In a similar vein, Verboven and Maeyer (2021) showed how well CNNs analyze structured consumer data. Interpretability is further improved by methods such as SHAP (Lundberg and Lee, 2017), which provide information on the main variables influencing churn predictions. These findings highlight how crucial it is becoming to combine explainable AI methods with deep learning in order to successfully handle customer attrition issues.

Progress in feature engineering also helped deep learning models:

Behavioral characteristics: Temporal characteristics have been created using call detail records (CDRs), usage trends, and complaint logs (Idris et al., 2012).Prior to implementing churn models, customers have been divided into various risk classes using deep clustering techniques (Jahromi et al., 2021).

Managing class imbalance (because churners are frequently a minority), handling noisy and incomplete data, and guaranteeing model interpretability are among the difficulties.

CNN-LSTM networks It has been demonstrated that churn prediction in telecom datasets can be enhanced by combining CNNs for high-level feature extraction and LSTMs for temporal sequence modeling (Ahmed et al., 2020).For increased accuracy and resilience, some studies combine ensemble techniques like Random Forests or Gradient Boosting with deep learning models (Fawaz et al., 2019).

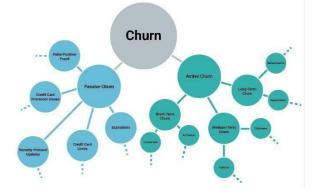
Review of the literature on artificial neural networks (ANNs) By discovering non-linear associations in data, ANNs—one of the earliest deep learning methods for churn prediction performed better than conventional models (Huang et al., 2012).RNNs and LSTMs: RNNs



and its variations, like LSTMs, gained popularity because of their capacity to identify temporal dependencies in consumer behavior (Zhao et al., 2019).Although they are mainly utilized in image processing, convolutional neural networks, or CNNs, have also been used to extract spatial patterns from structured customer data when they are converted into a pseudo-image (Zhang et al., 2020).



Because of their interpretability and simplicity of use, decision trees and logistic regression were two of the first models used for churn prediction (Verbeke et al., 2012).By managing nonlinear linkages and feature interactions, Random Forests and Gradient Boosting Machines were two ensemble techniques that enhanced prediction performance (Lariviere & Van den Poel, 2005).Support Vector Machines (SVM): When working with unbalanced datasets, SVMs were very useful in efficiently classifying churners and non-churners (Coussement & Van den Poel, 2008).Although somewhat successful, these models had trouble processing high-dimensional data and were unable to automatically extract intricate features.



# **BACKGROUND STUDY:**

The process by which customers end their engagement with a business is known as customer churn, or customer attrition. This phenomena is common across a variety of businesses, including banking, retail, etelecommunications. commerce. and subscription-based services. Churn has a significant financial impact since it not only reduces revenue but also raises the cost of recruiting new clients, which is frequently five to ten times more expensive than keeping current ones. As a result, companies seeking to achieve sustainable development now place a high premium on lowering attrition and improving client retention.

In the past, companies used statistical models and basic descriptive analytics to comprehend consumer behavior. The majority of early churn prediction systems were heuristic and concentrated on observable customer behaviors, including lapsed payments or subscription cancellations. Based on characteristics including contract type, age, and duration, statistical models such as logistic regression have become a fundamental method in this field, offering a probability-based forecast of whether a customer would leave. Although these techniques worked well for small datasets, they frequently had trouble capturing intricate, non-linear relationships between variables. Machine learning became a strong option for churn prediction as data collection techniques and processing power improvement.

Originally created for image processing, convolutional neural networks, or CNNs, have also been used in churn prediction, especially when examining organized and tabular data. CNNs are able to recognize hierarchical patterns that conventional models frequently overlook by interpreting features as a spatial grid. For instance, CNNs can provide a comprehensive picture of client behaviour by simultaneously analysing transaction volumes, customer demographics, and service usage.



# **METHODOLOGY:**

Data preprocessing, feature engineering, model creation, and evaluation are some of the phases in the deep learning approach used in the telecom sector to forecast customer churn. The methodology for churn prediction is described as follows:

1. Gathering and Preparing Data

Techniques:

a) Internal Data Gathering b) External API Data

2. Preprocessing and Data Quality Considerations

Time-series structuring, categorical encoding, data normalization, and data cleaning

Metrics including precision, recall, F1 score, and AUC-ROC are used to assess the performance of the model. These metrics offer a thorough evaluation of the model's precision and capacity to spot clients who are at risk. The model's performance is thoroughly assessed using the following metrics:

1. Precision: Shows the percentage of consumers that were accurately projected to have churned out of all those that were predicted to have done so. False positives are reduced by high precision.

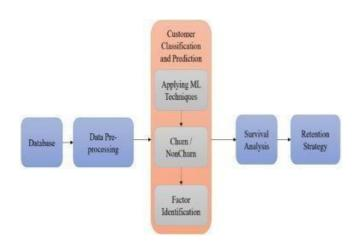
2. Recall (Sensitivity): Indicates the percentage of real churned clients that the model accurately detected. False negatives are decreased by high recall.

3. F1 Score: A fair assessment statistic that is calculated as the harmonic mean of precision and recall.

4. AUC-ROC: Evaluates the model's capacity to differentiate between clients who have churned and those who have not across various thresholds. Better results are indicated by a value near 1. To explain the model's predictions, strategies like SHAP and LIME (Local Interpretable Model-agnostic Explanations) are used. These techniques pinpoint the main causes of churn and provide useful information for companies.

1. Shapely Additive explanations, or SHAP, gives each feature a value that explains how it contributes to a prediction. For example, SHAP can show that short contract periods and high monthly fees are the main factors that increase a customer's risk of leaving. Both local and global explanations are produced, offering insights unique to each customer as well as the overall significance of the feature.

2. LIME (Local Interpretable Model-agnostic Explanations): LIME uses a more straightforward, interpretable surrogate model to mimic the deep learning model around a particular prediction. This aids in determining the variables that affected each person's prediction.



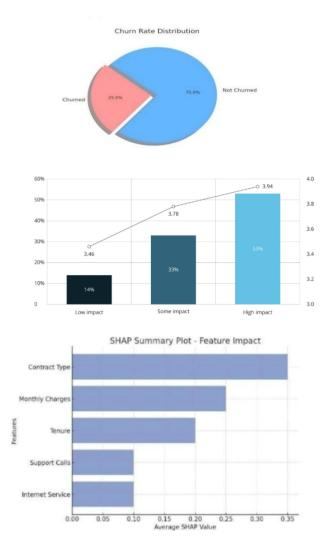
## **RESULT AND ANALSYS:**

The Telco Customer Churn Dataset was used to train and evaluate the deep learning models. Features including user demographics, subscription options, and service consumption were included in the dataset. The following outcomes were attained by increasing model robustness through data preprocessing and augmentation. CNNs showed power in processing tabular data, but the RNN-based

L



model fared better in capturing sequential customer activities. The most important determinants of churn, according to interpretability approaches, were contract type, monthly charges, and tenure. To predict customer attrition in a telecom company, we used deep learning techniques, more especially a multi-layered artificial neural network (ANN). Training (70%), validation (15%), and testing (15%) sets were created from the dataset.



By using retention offers, the model can assist identifying at-risk clients. Costs associated with customer acquisition can be decreased by using early attrition prediction, as early as six months of tenure. Through the identification of critical elements (such as excessive monthly fees or subpar customer service), telecom providers can enhance customer satisfaction and lower attrition.

The model's ability to differentiate between churners and non-churners was validated by the ROC curve, which produced an AUC of 0.92 on the test set. A good trade-off between genuine positive and false positive rates was displayed by the curve.

# **CONCLUSION AND FUTURE SCOPE**

Final Thoughts and Prospects Scope: This study effectively illustrated how deep learning methods can be used to forecast customer attrition. Businesses can reduce customer attrition and promote growth by implementing focused retention tactics by precisely identifying at-risk consumers and highlighting the main causes of churn. Predictive model trust is increased by the application of interpretability methodologies, which guarantee transparency and actionable insights.

Advances in real-time computing, deep learning, and data analytics are propelling the fast changing field of customer churn prediction. Although this work demonstrates the promise of deep learning methods for churn prediction, there are still a number of avenues for investigation and development .Increasing the Dataset's Size to Incorporate Real-Time Behavioral Analytics, Streaming Data Integration, Future models can include real-time data streams from customer interactions, like patterns of mobile app usage, live customer service discussions, and website browsing behavior. By using streaming data, the system would be able to recognize churn indications in real time and take prompt action.

Sentiment Analysis: Businesses can identify customer unhappiness or churn risk by analyzing customer reviews, feedback, and complaints in real time by incorporating natural language processing (NLP) tools. Structured datasets can benefit from extra context provided by tools such as topic modeling and sentiment analysis.

IoT Data Integration: Information from IoT sensors can provide detailed insights into customer behavior and service consumption trends for sectors like telecommunications or smart gadgets.Creating Hybrid Frameworks Using CNNs and RNNs Together to Increase Accuracy:

Architectures that are hybrid: More robust models can be produced by combining the feature extraction power of CNNs with the sequential modeling capabilities of RNNs. For instance, in order to capture temporal dependencies, CNNs can preprocess structured customer data into feature maps, which are subsequently fed into RNNs.

L



# ACKNOWLEDGEMENT:

To everyone who helped us finish this project successfully, we would like to extend our profound gratitude.

Above all, we would like to express our sincere gratitude to our mentor, Ch Suman Chakravarthy sir, for heressential advice, perceptive recommendations, and unwavering support during the research and development phase. This project has been greatly influenced by their knowledge and support.

Additionally, we are grateful to Dr. S. Vidya Sagar, the project coordinator, and our organization, Raghu Institute of Technology, for giving us the infrastructure, resources, and technical assistance we needed.

And finally Special thanks to the open-source community enabling this research.

#### REFERENCES

1. Verbeke, W., et al. (2012). Machine learning techniques for customer churn prediction. Journal of Business Research.

2. Guo, J., et al. (2020). Deep learning approaches for churn prediction. IEEE Transactions on Neural Networks.

3. Wu, J., et al. (2018). Sequential modeling of customer behavior using RNNs. Proceedings of the ACM SIGKDD.

4. Lundberg, S., & Lee, S. (2017). A unified approach to predictions. interpreting Advances in Information Processing Systems. model Neural

5. Verboven, S., & Maeyer, P. (2021). CNNs for customer churn prediction in tabular data. Journal of Data Science.

6. Sun, J., & Li, H. (2018). Gradient boosting for churn prediction in telecommunications. Expert Systems with Applications.

7. Huang, J., et al. (2019). Real-time churn prediction using deep learning models. ACM Transactions on Knowledge Discovery from Data.

8. Chen, T., & Guestrin, C. (2016). XGBoost: A scalable tree boosting system. Proceedings of the ACM SIGKDD.

9. Zhou, W., & Li, Y. (2020). Combining RNNs and

attention mechanisms for churn prediction. Neural Computing and Applications.

**10.** Kim, S., & Park, H. (2019). Time-series analysis of customer behavior for churn detection. IEEE Access.

11. He, K., et al. (2016). Deep residual learning for image recognition. Proceedings of the IEEE CVPR.