

Volume: 09 Issue: 03 | March - 2025

SIIF Rating: 8.586

How Tata Punch Became the Best-Selling Car of CY 2024 in India-

A Comparative Analysis

Akshay K Harshan

Department Of Management Studies, RSM Sndp Yogam Arts and Science College

Abstract - The Indian automotive market has undergone a significant transformation in recent years, influenced by changing consumer preferences, increasing demand for compact SUVs, and a heightened emphasis on safety and features. In the calendar year 2024, Tata Punch became the best-selling car in India by surpassing long-time market leaders like Maruti Suzuki and Hyundai. This article explores the key factors behind Tata Punch's success, presents a comparative assessment with its competitors, and analyzes industry trends. The study incorporates extensive market data, customer feedback, and supplemented with relevant diagrams and statistical insights to provide a comprehensive understanding of Tata Punch's dominance in Indian automotive market.

Key Words: Tata Punch, best-selling car in India CY2024, Indian automobile market, compact SUVs, car sales analysis, Tata Motors, Maruti Suzuki WagonR, Brezza, Ertiga, Hyundai Creta, Global NCAP ratings, car safety standards, automobile industry trends, SUV market growth, Indian car sales 2024, automotive market analysis, consumer preferences in automobiles, Tata Punch success factors, feature-rich cars, car affordability in India.

INTRODUCTION

Indian automobile industry has long been dominated by Maruti Suzuki, with their successful models such as the Alto, Swift, and WagonR, which were consistently topping the sales charts. However, the rise of compact SUV segment has shifted consumer preferences, leading to the unprecedented success of Tata Punch. Shift in this trend created a significant change in the sales of every Automobile Brands in India .Introduction of Electric vehicles also influenced sales figures in a significant manner. This paper investigates the reasons behind this shift and comparing Tata Punch's performance with leading competitors. The study also examines industry data, safety ratings, and consumer trends to understand Tata Punch's market position.

Market Trends and Changing Consumer Preferences

India's automobile market has seen a paradigm shift in consumer behavior, influenced by various factors:

- **Rise of Compact SUVs**: Compact SUVs accounted for over 45% of total passenger vehicle sales in 2024 (Source: SIAM, 2024).
- Increased Focus on Safety: The demand for safer vehicles has surged, with customers prioritizing cars with high Global NCAP ratings (Source: Global NCAP, 2024).
- Affordability and Value for Money: Customers seek feature-packed, well-built cars at competitive prices, a key driver behind Tata Punch's success.

Key Success Factors of Tata Punch

There are certain factors which differentiate the Tata Punch from its competition, those major factors are discussed below,

- Powertrain Options

Tata Punch offers multiple powertrain options, including petrol, CNG, and electric variants. In contrast, Maruti Suzuki and Hyundai primarily focus on petrol and CNG models, limiting their appeal to EV opting customers.

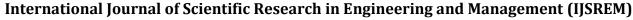
- Affordability and Value for Money

Tata Punch has positioned itself strategically in the market with a competitive price range of INR 6.00-10.00 lakh, making it an attractive choice among budget-conscious buyers. Unlike its competitors, the Punch offers a robust build quality and premium features at an affordable price, giving it an edge over the Maruti Suzuki and Hyundai

- Safety Standards

Safety is a critical factor in the Indian car market, and Tata Punch leads its segment with a 5-star Global NCAP rating. Maruti , on the other hand, Maruti Suzuki and Hyundai major players in the market has been criticized for its inferior safety rating, which significantly affects consumer trust.

© 2025, IJSREM | <u>www.ijsrem.com</u> DOI: 10.55041/IJSREM42967 | Page 1



IJSREM Int

Volume: 09 Issue: 03 | March - 2025

SJIF Rating: 8.586

Total 2,02,025 1,90,855 1,90,101 1,88,160 1,86,919

ISSN: 2582-3930

Source: Autocarindia

- Compact SUV Appeal

(www.globalncap.org)

The Tata Punch successfully blends the appeal of an SUV with the practicality of a hatchback. Its 190mm ground clearance, high seating position, and SUV-like stance make it a more desirable option compared to competitors like the Swift and Grand i10, which have a lower ground clearance and lack the rugged appeal.

Source: Global NCAP Crash Test Reports 2024

- Feature-Rich Offerings

One of the most compelling reasons for Tata Punch's success is its feature-rich offering, even in its base variants. Features such as a 7-10 inch touchscreen infotainment system, sunroof, cruise control, automatic climate control, and ISOFIX child seat anchors make it an attractive proposition. In contrast, the Maruti Suzuki and Hyundai models lack several premium features.

Source: Tata Motors, Maruti Suzuki, Hyundai, Renault Official Websites (2024)

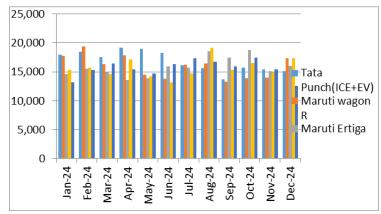
Comparative Analysis with Competitors

- Sales Performance Over Time

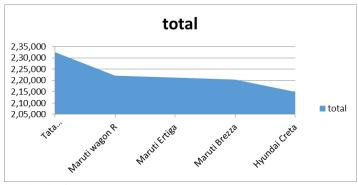
Tata Punch has consistently outperformed its competitors in sales, reflecting its growing popularity in the Indian market. Below is a comparative sales analysis for 2024:

Month wise sales numbers of top five car models in CY2024

Top 5 cars	Tata Punch(I CE+EV)	Maruti wagon R	Maruti Ertiga	Maruti Brezza	Hyundai Creta
Jan- 24	17,978	17,756	14,632	15,303	13,212
Feb- 24	18,438	19,412	15,519	15,765	15,276
Mar- 24	17,547	16,368	14,888	14,614	16,458
Apr- 24	19,158	17,850	13,554	17,113	15,447
May- 24	18,949	14,492	13,893	14,186	14,662
Jun- 24	18,232	13,790	15,902	13,172	16,293
Jul- 24	16,121	16,191	15,701	14,676	17,350
Aug- 24	15,643	16,450	18,580	19,190	16,762
Sep- 24	13,711	13,339	17,441	15,322	15,902
Oct- 24	15,740	13,922	18,785	16,565	17,497
Nov- 24	15,435	13,982	15,150	14,918	15,452
Dec- 24	15,073	17,303	16,056	17,336	12,608



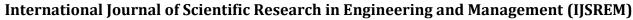
Month wise sales data CY2024



Total sales in CY2024

Tata could sell over 2 lakh Punch, Surpassing Maruti Suzuki and Hyundai in CY2024.But Maruti Suzuki WagonR is still holding second position in sales performance, While Maruti Suzuki Ertiga and brezza are in third and fourth postions respectively. Hyundai creta is the only model from Hyundai which could secure a position in the top five in indian market in the CY of 2024

© 2025, IJSREM | <u>www.ijsrem.com</u> DOI: 10.55041/IJSREM42967 | Page 2



IJSREM e-Journal

Volume: 09 Issue: 03 | March - 2025

SJIF Rating: 8.586

INDIA'S BEST-SELLING CARS IN 2024

TATA PUNCH (SUV)

MARUTI WAGON R (HATCHBACK)

MARUTI BREZZA (SUV)

HYUNDAI CRETA (SUV)

180000 190000 200000 210000

Their valuable inputs have enriched this study, making it comprehensive and insightful.

ISSN: 2582-3930

REFERENCES

- 1. 1 Society of Indian Automobile Manufacturers (SIAM), 2024. www.siam.in
- 2. Global NCAP Crash Test Reports, 2024. www.globalncap.org
- 3. Tata Motors Annual Report, 2024. www.tatamotors.com
- 4. Car Sales Data Sources: www.cartoq.com, www.cartoq.com

- Future Outlook and Market Predictions

Tata Punch's success story is a testament to the rising demand for compact SUVs in India. Given its robust sales growth, industry experts predict that Tata Motors will continue to dominate this segment, especially with the growing interest in electric vehicles. The Tata Punch EV, is also became a huge success and helped in rising the sales numbers. Additionally, compact SUVs are projected to constitute over 50% of the Indian passenger car market by 2025, indicating sustained consumer interest in this category.

CONCLUSIONS

Tata Punch's rise to the top highlights the growing demand for compact SUVs that offer a mix of safety, features, and affordability. While Maruti Suzuki and Hyundai continue to dominate certain segments, Tata's strategic focus on innovation, quality, and diversified powertrain options has given it a competitive edge. The industry trend suggests that compact SUVs will continue to gain traction, and Tata Motors is well-positioned for future success.

ACKNOWLEDGEMENT

I would like to express my sincere gratitude to all sources that provided valuable insights for this research. Special thanks to the automobile industry analysts, market researchers, and statistical data providers whose work contributed significantly to this article. Additionally, I appreciate the contributions of Global NCAP, SIAM, Tata Motors, and online automotive portals for their extensive data and analysis.

© 2025, IJSREM | <u>www.ijsrem.com</u> DOI: 10.55041/IJSREM42967 | Page 3