

Implementation on Anti-Theft Mobile Tracking and Monitoring System

Shivam Honrao¹, Aaryan Pinto², Sourabh Kudale³, Sham Mane⁴, Prof. Y.K. Veer⁵

^{1,2,3,4}Student, Computer Engineering, Sinhgad Academy of Engineering, Kondhwa, Pune, Maharashtra, India.

⁵Professor, Department of Computer Engineering, Sinhgad Academy of Engineering, Kondhwa, Pune, Maharashtra, India

Abstract - The rapid proliferation of mobile devices has led to a significant increase in the cases of mobile theft and unauthorized access to personal data. To address these security concerns, an “Antitheft Mobile Tracking and Monitoring System” is proposed. The application aims to enhance the security of mobile devices by providing users with the means to track and recover their stolen or lost devices. The Antitheft Mobile Tracking and Monitoring System offers a comprehensive solution to combat mobile theft and enhance device security. By combining real-time GPS tracking, image capturing and use of mail protocols to facilitate them has provided it with capabilities with strong authentication measures, the system provides users with effective tools to mitigate the risks associated with mobile device theft. As mobile devices continue to play an integral role in modern life, such security measures are essential to protect user privacy and personal information. The widespread adoption of mobile devices has revolutionized the way we communicate, work, and access information. With this technological advancement, however, comes an unfortunate increase in the incidents of mobile theft and unauthorized access to personal data. The loss of a mobile device not only represents a financial setback but also exposes users to potential breaches of their privacy and security. This real-time tracking capability enables users and authorized personnel, such as law enforcement agencies, to pinpoint the device's location accurately.

Key Words: GPS technology, Real-time Notification, SMTP, Authentication.

1. INTRODUCTION

With the evolution of mobile technology, we've witnessed a significant shift towards multifunctional devices, from simple handsets to sleek, high-performance smartphones. These gadgets serve various purposes such as browsing the internet, gaming, messaging, and accessing a plethora of applications. As mobile devices have become integral parts of our lives, it's crucial to prioritize innovative solutions that not only enhance user experience but also bolster digital security. The Anti-Theft Mobile Tracking Application is designed to meet these needs by providing a comprehensive solution to combat theft and safeguard sensitive information. Its key features, implementation strategy, and data privacy measures highlight its potential to redefine mobile security and offer users peace of mind in an increasingly interconnected world.

2. METHODOLOGY

- 1) *User Registration and Login:* The user downloads and installs the Android application on their mobile device. Users create an account by providing their contact information and setting up a profile with personal details.
- 2) *Generate the Pin:* The unique pin is generated and send to another registered mobile so that the unauthorized access of mobile is prevented.
- 3) *Enable Antitheft Features:* Users activate anti-theft features, such as device tracking, Message reading, and Image capturing within the app.
- 4) *Location Tracking:* The app continuously tracks the device's location using GPS . This data is periodically transmitted to the app's server and from the server to the respective Mail.
- 5) *Silent to General Mode:* The silent to general mode feature in an anti-theft mobile tracking system is a functionality that allows the user to control the sound profile of their lost or stolen mobile device. This feature is useful for tracking and recovering the device without alerting the thief to its presence
- 6) *Reporting to Authorities:* Users can use the app to report the theft to local law enforcement, and the app can provide location data to aid in recovery.

3. ARCHITECTURE

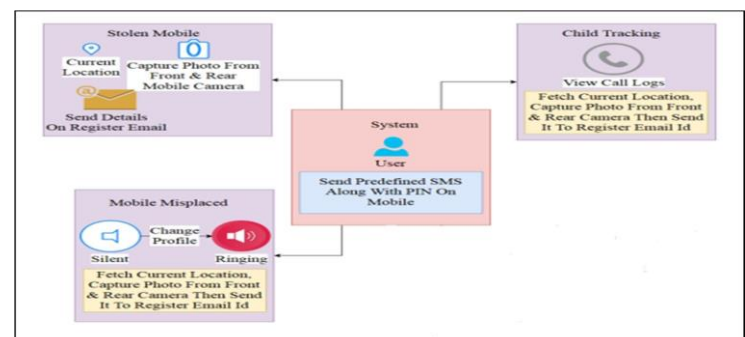


Fig -1: Architecture

The architecture of our Anti-Theft Mobile Tracking System is meticulously crafted to establish a resilient and scalable platform dedicated to safeguarding mobile devices in urban

environments. The system comprises the following integral components:

A. Mobile Application

At the forefront of user interaction is the mobile application, meticulously designed for seamless operation on both Android and iOS platforms. Users can effortlessly download and install it from their respective app stores.

B. Server Backend

Embraced within the cloud infrastructure, the server backend orchestrates critical tasks. It processes real-time location data, administers alerts, and adeptly manages user queries. Additionally, it serves as the repository for essential information pertaining to tracked devices and user preferences.

C. Firebase Integration

The application is seamlessly integrated with Firebase, Google's mobile and web application development platform. Firebase provides authentication, real-time database functionality, and cloud storage, which are crucial for the application's realtime capabilities.

D. Functionality

This application provides users with a seamless experience while leveraging GPS technology to efficiently track and locate lost or stolen mobile devices. By recording the device's geographical coordinates in real-time, users can easily track its location and recover it. Typically, users follow a series of steps to use this application effectively.

These steps include:

- 1) *Installation:* To install the application, users need to connect their mobile device to the system and run the required code. This process is straightforward and ensures that the application is installed correctly.
- 2) *Registration:* To create an account, new users must provide essential details such as their email address and password. Additionally, they are required to generate a unique PIN to ensure the security of their account. This step is crucial in safeguarding their personal information and ensuring that the application is used securely.
- 3) *Enable Permission:* Users are asked to allow the required permissions such as location, read message and camera.
- 4) *Notification:* After registration, users are prompted to provide the required permissions. Once granted, users receive real-time notifications of their device's location. In case of suspicious activity, the application sends alerts and notifications to the user's registered email or another device, providing location data and captured images. This feature ensures that users are always informed about their device's activity and can take appropriate action if necessary.
- 5) *Reporting:* If a user's device is stolen, they can use the application to report the theft to local law enforcement. The application can provide location data to aid in recovery, making it easier for users to retrieve their stolen device. This feature provides users with an added layer of security and ensures that their devices are always protected.
- 6) *Community Engagement:* By actively involving individuals in using the application, it promotes a sense of community participation and responsibility. This feature

encourages users to be vigilant and report suspicious activity, ensuring that the community is actively involved in protecting each other's devices. This sense of shared responsibility fosters a safer environment for all users of the application.

4. SYSTEM IMPLEMENTATION

The Application Installation Module facilitates the development of Android applications within the Visual Studio Code environment, leveraging an Android development kit. Utilizing this module, developers initiate the emulator for application development. The emulator serves as the platform for creating and testing new applications. The core objective is to develop an innovative Android application designed as an anti-theft mobile tracker for smartphones and subsequently deploy it to mobile devices.

The initial phase of this module involves designing the user interface where users input their credentials (User ID and Password) and proceed by clicking the submit button. Upon submission, the provided information is securely stored in the database, ensuring its confidentiality through encryption mechanisms.

4.1 Automatic CAMERA Activation:

To automate camera operations, Android SDK offers libraries and APIs. Integration of these APIs enables the interaction with the camera functionality from within the application. Prior to utilizing camera features, necessary permissions must be defined within the manifest file. Additionally, the application verifies the availability of the camera(s), including front and rear cameras, through methods such as `PackageManager.hasSystemFeature()` and `Camera.getNumberOfCameras()`. Capturing photos and videos is facilitated through Android's Camera API and `CameraIntent`. Following the capture process, the `onActivityResult()` is invoked, facilitating the storage of captured data onto the SD card.

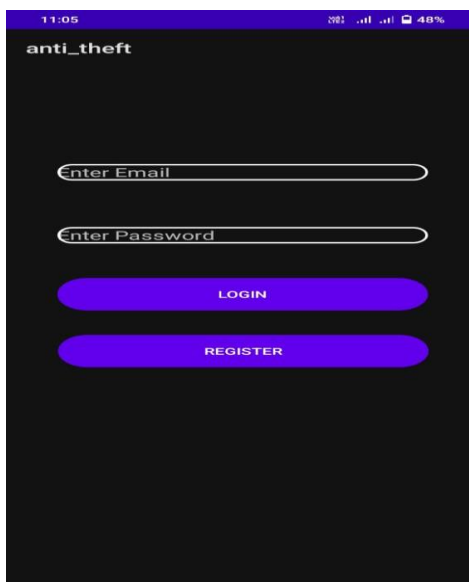
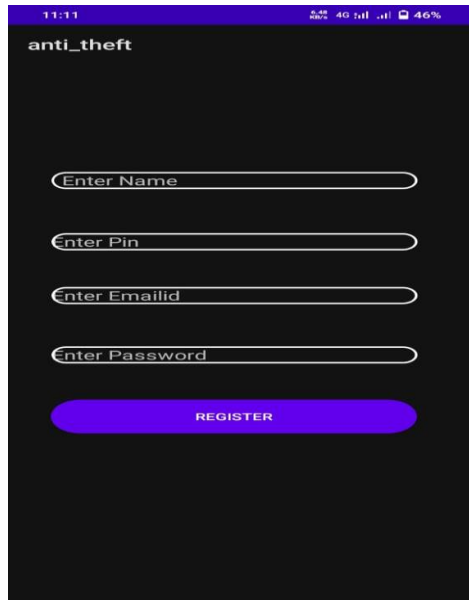
4.2 Automated Email and MMS Transmission

Integration with SIM and message services for transmitting location and SIM information necessitates appropriate permissions within the manifest file. Distinct from SMS, sending MMS requires additional permissions due to its use of private APIs. Utilizing Android GIT repositories enables access to these private APIs, facilitating MMS transmission along with image files. For sending emails, permissions for internet services must be declared within the manifest file to establish network connectivity. Alternative methods, such as utilizing private APIs for Gmail integration, are also feasible. The process involves incorporating jar files—`mail.jar`, `activation.jar`, and `additional.jar`—which provide the necessary functionality for automated email transmission.

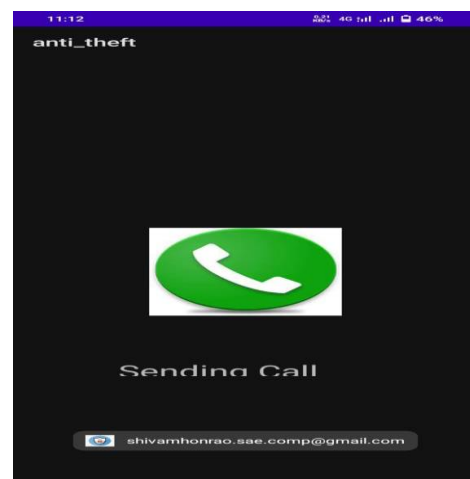
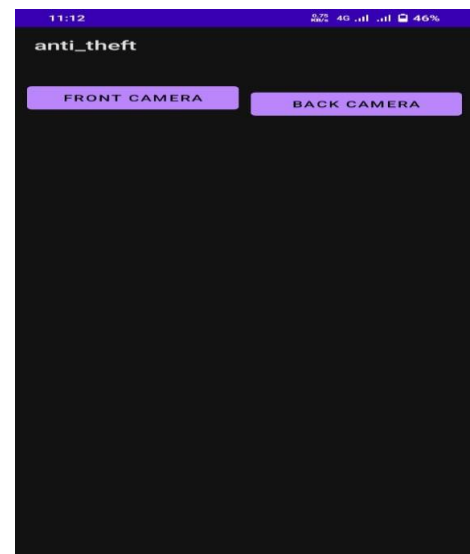
5. OUTPUTS

Below, we present screenshots of our Anti-theft Application, highlighting its real-time GPS tracking, image capturing, and utilization of mail protocols features. These screenshots serve to illustrate the practical implementation and effectiveness of our application in enhancing security measures.

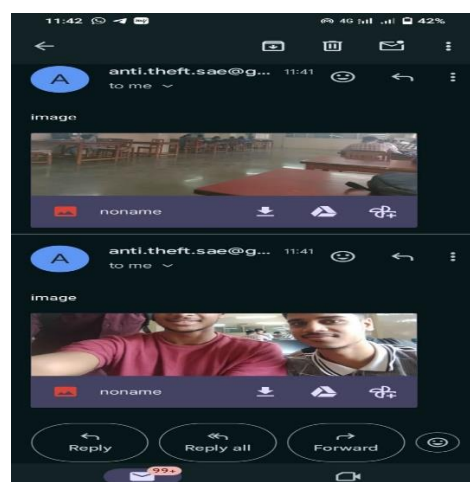
5.1. Login Page:

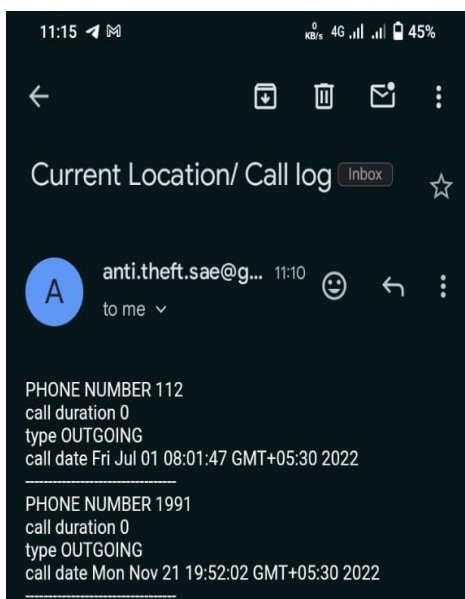


5.2. User Dashboard:



5.3 Email Data Transmission





REFERENCES

- [1] Md. Mohiuddin Ahmed, Jannat Binta Alam, and Maruf Islam “Smart Anti-Theft Vehicle Tracking System for Bangladesh based on Internet of Things”
- [2] Taufik Fuadi Abidin, Viska Mutiawani “Anti-theft Vehicle Monitoring and Tracking Android Application Using Firebase as Web Service”
- [3] Nirit Datta, Ashutosh Malik, Mukund Agarwal “Real Time Tracking and Alert System for Laptop through Implementation of GPS, GSM, Motion Sensor and Cloud Services for Antitheft Purposes.”
- [4] Shruthi, Ramaprasad, Ruschil Ray. “Design of an Anti-theft vehicle Tracking System with a Smartphone Application” Vasudevareddy H, Vasa Karthik “Anti-Theft Mobile Tracking System”

6. FUTURE SCOPE

- [1] Implement remote data wipe to erase sensitive information from a lost phone.
- [2] Add two-factor authentication for logging into the app and managing settings.
- [3] Create designated safe zones (like home or school) and receive alerts if the child's phone leaves those areas.
- [4] Block inappropriate websites or apps to ensure a safe online environment.

7. CONCLUSION

In conclusion, the Anti-Theft Mobile Tracking and Monitoring System offers a comprehensive and versatile solution for mobile device security and monitoring needs. With features like real-time location tracking and call log monitoring, it enhances the safety of mobile devices. Notably, its capacity to support parental monitoring, including location tracking and image capture, serves as a valuable tool for ensuring child safety and peace of mind. This system is a practical and indispensable asset in today's digital world, where the security of mobile devices and the well-being of loved ones are paramount.

ACKNOWLEDGEMENT

The authors wish to extend their heartfelt appreciation to the esteemed faculty at Sinhgad Academy of Engineering for their unwavering guidance and invaluable support that proved instrumental in the successful development of this application. Furthermore, they would like to convey their profound gratitude to the residents who wholeheartedly participated in the pilot program, offering invaluable feedback that has significantly contributed to enhancing the system's functionality and user experience.