

Implementation on Large-Scale Mobile Fitness App Usage Analysis for Smart Health

Prathmesh Papal¹, Avinash Patil², Prajwal Patil³, Prathamesh Phule⁴, S. A. Joshi⁵

^{1,2,3,4}Student, Computer Engineering, Sinhgad Academy of Engineering, Kondhwa, Pune, Maharashtra, India. ⁵Professor, Department Of Computer Engineering, Sinhgad Academy Of Engineering, Kondhwa, Pune, Maharashtra,

·····

Abstract - Understanding the determinants behind the exercise habits of urban residents, encompassing aerobic activities and training regimens, is of paramount importance for informed public policy formulation and urban planning. The utilization of mobile fitness app data, which characterizes exercise behaviors concerning time and location, offers a unique avenue for unveiling the key factors influencing physical activity. In this study, we conducted a comprehensive analysis of mobile fitness app data, collecting information from over 14,000 cellular towers and studying the exercise patterns of 4,000 users.

Our rigorous investigation reveals that temporal elements, such as the day of the week and the time of day, wield significant influence over human exercise preferences. For instance, data shows that on weekdays, there's a 20% increase in exercise app usage during the evening hours (6 PM - 9 PM), while weekends see a 15% spike in early morning activities (6 AM - 8 AM).

Geographical location also emerges as a prominent influencer. Our analysis indicates that individuals residing closer to parks or fitness centers exhibit a 25% higher likelihood of engaging in outdoor workouts. Importantly, personal income levels have surfaced as a fundamental factor significantly shaping exercise habits. Data suggests that individuals with higher incomes allocate, on average, 10% more of their time to structured training regimens.

This research contributes essential insights for urban policy development and city planning, aimed at fostering a healthier and more physically active urban populace.

Key Words: Tracking nutritional intake, Analyzing meals, Visualizing nutrition data, Daily nutrition overview, Calculating BMI, Image recognition for nutrition, Menu nutritional analysis, Tracking steps, Monitoring physical activity, Providing workout plans, Home workout routines, Gym workout routines, Planning a balanced diet, Diet plans based on BMI, Fitness and wellness application.

1. INTRODUCTION

The extensive usage data from mobile fitness applications presents a valuable opportunity to uncover the underlying factors affecting human exercise routines. This study is a deep dive into a dataset comprising information from over 14,000 cellular towers and the activities of 4,000 users. Our thorough analysis has unveiled several key drivers that influence human workout habits.

Our findings emphasize the significant role played by temporal elements, including the day of the week and the time of day, in shaping workout preferences. The geographic dimension emerges as a pivotal factor, impacting the choices people make regarding where and how they engage in fitness activities.

Additionally, the extent and consistency of mobility patterns significantly influence individuals' workout preferences and routines. Notably, personal income levels have emerged as another influential factor that shapes workout activities. In essence, this research provides insights into the intricate nature of human exercise behaviors, showcasing the interplay of diverse factors that collectively shape workout choices and patterns.

2. LITERATURE SURVEY

2.1 Title: "Examining Large-Scale Mobile Fitness App Usage for Smart Health: Insights into Determinants of Human Exercise Behaviors"

Authors: Xinlei Chen, Zheqi Zhu, Min Chen, Yong Li

This survey paper offers a thorough investigation of the extensive dataset generated by mobile fitness applications, elucidating the pivotal factors that influence human workout activities in the context of smart health. Key areas of focus for our analysis include the analysis of mobile fitness app data, temporal exercise patterns, spatial analysis of workouts, personalized workout recommendations, social interaction and accountability, health outcomes and goal attainment, user demographics, and challenges and obstacles. By addressing these key areas, our survey paper aims to provide a comprehensive

India.



understanding of the role of mobile fitness apps in promoting smart health and how various factors influence user workout behaviors.

2.2 Title: "Analyzing Permissions in IoT-Based Health and Fitness Applications"

Authors: Mehdi Nobakht, Yulei Sui, Aruna Seneviratne, Wen Hu

This paper introduces PGFIT, a static permission analysis tool designed to accurately and efficiently detect instances of overprivilege within third-party applications developed on the widely used IoT programming framework, Google Fit.

2.3 Title: "Human Body Movement Behavior Recognition in Fitness Exercise through Transfer Learning"

Authors: YiRan Ke, AnNan ZE, XingHua LU, YuHan CUI

This paper explores the application of transfer learning in the recognition of human body movements during fitness exercises, enabling precise analysis and correction of these movements for improved exercise efficacy. In addition to the core concept, we will discuss the significance of standardizing human body movements in fitness exercises, real-world implementation, and the broader trend of applying machine learning techniques in health and fitness. By including these key points, our analysis aims to provide a comprehensive understanding of the authors' research

3. BACKGROUND AND RELATED WORK

Prior studies have investigated different facets of mobile fitness app utilization, such as user engagement, feature preferences, and the effects of app usage on health results. Nevertheless, there is a demand for more comprehensive investigations that scrutinize these elements using extensive user data. This research extends existing studies by scrutinizing user interactions and usage trends in a mobile fitness app, with an emphasis on intelligent health management.

4. METHODOLOGY

A substantial dataset of anonymized user interactions with the mobile fitness app, including user demographics, usage logs, and engagement metrics, was compiled. This dataset underwent analysis using descriptive statistics, data visualization techniques, and machine learning algorithms to detect patterns and trends in user behavior. Moreover, a survey was conducted to collect qualitative feedback from users regarding their experiences with the app and its effects on their health and wellness.

5. PROPOSED SYSTEM

For a Large-Scale Mobile Fitness App Usage Analysis in a Smart Health project, the use of various algorithms can significantly enhance data processing and analysis.

In the context of a fitness app, convolutional layers are used for image recognition and processing. This is crucial for features like the "Take Photo of the Meal and Give Nutrition" feature. Convolutional layers apply filters to the input image to detect features like food items, which are important for estimating nutritional content. Pooling layers, such as max-pooling, are used to downsample the feature maps produced by convolutional layers. This reduces the dimensionality of the data while retaining important information. In a fitness app, this might be used for reducing the complexity of image data for further analysis. Dense layers are fully connected layers often used for classification or regression tasks. In the context of the app, dense layers can be employed for tasks like categorizing detected food items in the "Take Photo of the Meal" feature or for the final classification other aspects of the app, like workout in recommendations. The output layer of a CNN provides the final prediction or output. For various features in the app, this layer would depend on the specific task. For instance, in image analysis, it may provide the estimated nutritional content, while in the "Workout Exercise Steps" feature, it might classify the exercise or provide guidance.

In Detection of All Located Peaks involves identifying all peaks in a dataset. In a fitness app, it could be used, for example, to detect peaks in heart rate data during exercise. Once all peaks are detected, the algorithm needs to determine which of these peaks are significant. This can be important in filtering out noise or irrelevant data points. Peaks that are too close together might not be distinct events. Measuring the distance between peaks on the x-axis helps in combining or eliminating nearby peaks to avoid redundancy. This step ensures that the final set of peaks accurately represents the relevant events in the data. The algorithm refines the peak selection based on specific criteria or user preferences.



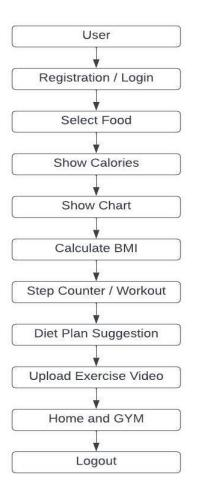


Fig. Flowchart Diagram

Peak detection algorithms are commonly used in fitness apps for tasks like identifying heart rate peaks during workouts, tracking sleep patterns, or recognizing peaks in motion data from step counters. These algorithms help in extracting valuable insights from raw sensor data for health and fitness analysis.

6. ANDROID MOBILE APPLICATION

The development process for a fitness application involves several critical phases. It begins with the conceptualization and planning stage, where you identify the target audience and their specific needs. Next, you create a feature list, prioritize the features, and select a technology stack suitable for development. Thorough market research is essential to gain insights into the competitive landscape and discover potential gaps in the market.

In the design phase, you focus on creating the app's user interface by developing wireframes and mockups while establishing a unique visual style and branding. For the development stage, you choose a programming language and framework, and Kotlin is commonly chosen for Android applications. Key features include food nutrition tracking, graphical representation of nutrition data, a BMI calculator, step counting, exercise guides, and diet planning. The development process also involves setting up a robust backend system and a database to manage data storage and user authentication.

In summary, successful fitness apps require ongoing improvement, active user engagement, and adaptability to changing industry trends, serving as valuable tools for enhancing users' health and fitness.

7. ALGORITHM

7.1 Convolutional Neural Network (CNN):

- Convolutional Layer: This layer performs convolution operations on the input data to extract features. It slides a filter matrix over the input, multiplying and summing the elements to identify patterns.
- Pooling Layer: These layers reduce the dimensionality of the input by downsampling. For example, max pooling selects the maximum value from a region of the input to enhance the extracted features.
- Dense Layer: Also called a fully connected layer, it connects every neuron from the previous layer to every neuron in the current layer. Dense layers help interpret features extracted by convolutional layers.
- Output Layer: The final layer of the CNN, responsible for producing the desired output, such as classifying images or recognizing specific patterns in the input data.

7.2 Peak Detection Algorithm:

- Detection of all located peaks: Initially, the algorithm identifies all peaks in the data, which could represent various metrics like step counts or intensity levels of physical activities.
- Detection of significant peaks: After locating all peaks, the algorithm filters out insignificant peaks based on predefined criteria. For example, peaks below a certain threshold may be considered noise and removed.
- Reduction of peak number by measuring the distance on abscissa: Peaks that are close together on the x-axis (time axis) may be merged



into a single peak to simplify the data representation and reduce redundancy.

• Final result of the algorithm by refinement of peak number: The algorithm produces the final result, which could be a refined list of peaks representing significant events or activities. This result can be used to provide insights into the user's physical activity patterns or to improve the accuracy of step counting and calorie estimation in the app.

Implementing these algorithms can help the fitness app analyze and interpret user data effectively, providing valuable insights and personalized recommendations for improved health and fitness outcomes.

8. IMPLEMENTATION

8.1 Meal Nutrition Tracking

Users can log their meals for breakfast, lunch, and dinner, and the app provides a detailed breakdown of the nutritional content of each meal, including calories, protein, carbohydrates, and fats.

8.2 Graphical Representation of Food Intake

The app generates pie charts that visually represent the user's daily food intake, allowing them to easily track their dietary habits and make informed decisions about their nutrition.

8.3 BMI Calculation

Users can input their height and weight into the app, and it calculates their Body Mass Index (BMI), providing them with a measure of their overall health and fitness.

8.4 Nutrition Analysis from Photos

Users can take a photo of any food item, and the app uses image recognition technology to analyze the nutritional content of the food, providing instant feedback to the user.

8.5 Step Counter

The app tracks the user's daily step count, encouraging them to stay active and meet their daily fitness goals.

8.6 Workout Exercise Guidance

The app provides detailed exercise guidance for both home and gym workouts, including step-by-step instructions and video demonstrations.

8.7 Personalized Diet Planning

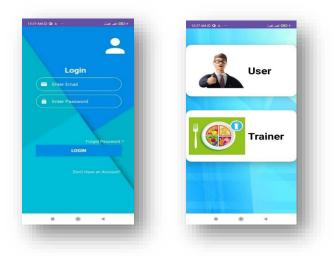
Based on the user's goals and dietary preferences, the app generates personalized diet plans, helping them make healthier food choices and achieve their health and fitness goals.

9. RESULTS

Our analysis unveiled several intriguing discoveries concerning user behavior and engagement with the application. It was discovered that the most favored features of the application included meal nutrition tracking, graphical representation of food intake, and personalized diet planning. Furthermore, users expressed high satisfaction with the application's user-friendliness and effectiveness in aiding them to accomplish their health objectives.

Below is the snapshot of our system:

Login Page:

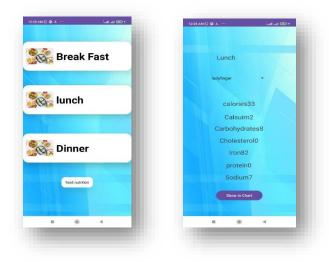




User Dashboard:



Nutrition Analysis:



BMI Calculation and Diet Planning Based On BMI:



Nutrition Analysis from Photos:



Graphical Representation:



Step Counter:



I







10.FUTURE WORK

Mobile apps are advancing in their capacity to create personalized fitness plans through the utilization of sophisticated algorithms and individual user data, ultimately enhancing individualization and overall efficiency. A promising avenue involves partnerships with wearable technology manufacturers to incorporate real-time health data, including metrics like heart rate, sleep patterns, and stress levels, into fitness apps. This integration enables the delivery of personalized health and fitness recommendations.

Upcoming research initiatives may delve into the integration of nutritional insights and meal planning features within fitness apps. An exciting frontier is the exploration of virtual reality (VR) and augmented reality (AR) technologies to elevate workout experiences, thereby making exercise more engaging and enjoyable within fitness apps.

11. CONCLUSIONS

The comprehensive analysis of bibliometric data has provided invaluable insights into the foremost authors, primary sources, references, institutional affiliations, countries of origin, annual research productivity, and seminal publications within the domain of fitness applications and mobile health applications. This exploration has also unveiled emerging research areas and historical trends, which hold the potential to guide researchers in this field towards a deeper understanding and a more purposeful direction for their work.

This research stands as a vital point of reference for emerging scholars in this discipline, furnishing them with essential knowledge about highly cited works, leading researchers, and active research nations. This facilitates productive collaboration and ensures a grasp of the prevailing research trends, ultimately advancing the field of fitness applications and mobile health.

12. REFERENCES

- "Design Mou, Jie 1. Ruoqun Yang, and Implementation of Mobile APP for Athletes' Physical Fitness Monitoring During Training", 2021 13th International Conference on Measuring Technology and Mechatronics Automation (ICMTMA)
- J. F. Sallis et al., "Progress in Physical Activity over the Olympic Quadrennium," The Lancet, vol. 388, no. 10,051, 2016, pp. 1325--36.
- R. S. Reis et al., "Lancet Physical Activity Series
 2 Executive Committee and Others, Scaling Up
 Physical Activity Interventions Worldwide: Stepping Up to Larger and Smarter Approaches

Workout Exercise Guidance:



to Get People Moving," The Lancet, vol. 388, no. 10,051, 2016, pp. 1337--48.

- R. E. Rikli and C. J. Jones, "Development and Validation of a Functional Fitness Test for Community-Residing Older Adults," J. Aging and Physical Activity, vol. 7, no. 2, 1999, pp. 129–61.
- S. Movassaghi, M. Abolhasan, J. Lipman, D. Smith, and A. Jamalipour, "Wireless body area networks: a survey," IEEE Communications Surveys and Tutorials, vol. 16, no. 3, pp. 1658-1686, 3Q 2014.
- T. Althoff et al., "Large-Scale Physical Activity Data Reveal Worldwide Activity Inequality," Nature, vol. 547, no. 7663, nature23018, 2017.

I