

# Investigating the Effectiveness of India's Monetary Policy in Controlling Inflation and Maintaining Price Stability

Varshini B, Rakshan M , Vikram Patil

Under the guidance of Kiran Kumar M

## **ABSTRACT:**

This study examines how India's monetary policy impacts inflation and contributes to price stability. Using secondary data from sources like the IMF, RBI, and the World Bank, the research employs trend analysis and statistical regression to establish a linear relationship between inflation and the bank rates set by the country's central bank. It specifically explores the connection between the repo rate and inflation. Given India's large informal sector, the study investigates the channels through which changes in interest rates, money supply, and banking regulations influence the economy and affect price levels. Additionally, the research assesses the effectiveness of these tools under different economic conditions, such as periods of economic growth or recession. The findings suggest that while the repo rate and central bank policies do impact inflation to some extent, other economic factors also play a significant role. Therefore, implementing a robust monetary policy can help control inflation, stabilize prices, and foster overall economic growth.

## **1. INTRODUCTION**

In the field of economic policy, few issues are as crucial and closely examined as the effort to maintain price stability. A fundamental instrument in achieving this goal is monetary policy, which involves various strategies and tools designed to regulate a country's money supply and shape economic conditions. This paper explores the complex relationship between monetary policy, inflation control, and the overarching objective of price stability. It provides an in-depth analysis of the mechanisms through which monetary policy impacts inflation rates.

### **1.1 THEORIES ON INFLATION BY ECONOMISTS:**

The statement "Inflation is caused by too much money chasing after too few goods" is often attributed to the economist Milton Friedman, and it reflects one of the fundamental ideas in the field of macroeconomics.

Will Rogers humorously noted, "Invest in inflation, it's the only thing going up," highlighting how rising prices erode purchasing power, prompting investors to seek strategies like stocks or real assets to safeguard wealth.

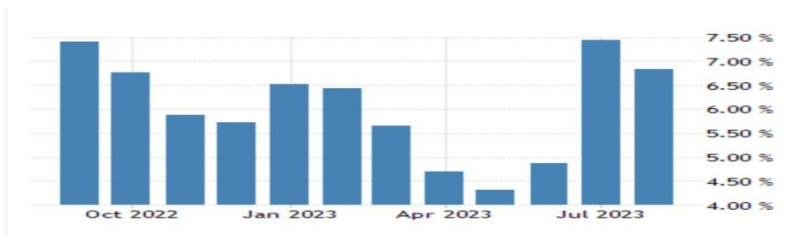
Milton Friedman's statement, "Inflation is always and everywhere a monetary phenomenon," underscores the Quantity Theory of Money, which links inflation to excessive growth in money supply relative to goods and services. This highlights the central bank's role in controlling inflation through monetary policy.

## **1.2 CURRENT INFLATION RATE AND IT'S IMPACT GLOBALLY:**

As of July 2023, global growth is projected to slow from 3.5% in 2022 to 3.0% in both 2023 and 2024, with rising central bank rates to curb inflation dampening economic activity. Global inflation is expected to decline from 8.7% in 2022 to 6.8% in 2023 and 5.2% in 2024, though underlying inflation is easing more gradually. In 2022, global inflation peaked at 8.75%, the highest since 1996, driven by surging energy and food prices, pandemic-induced fiscal instability, and consumer insecurity (Source: IMF). By August 2023, countries with the highest inflation rates included Venezuela (400%), Zimbabwe (172%), Argentina (113%), Sudan (71.6%), and Turkey (47.8%).

## **1.3 CURRENT INFLATION RATE AND IT'S IMPACT ON THE INDIAN ECONOMY.**

The RBI projects the headline inflation or the CPI at 5.4% for 2023-24. The real GDP growth is projected at 6.5% with Q1 at 8.0% during the period. July 2023 witnessed a notable increase in Retail Inflation, reaching 7.44%, creating Goldilocks scenario for India, making investors and savers uncertain about the economic situation. A Goldilocks Scenario describes an ideal state for an economy whereby the economy is not expanding or contracting by too much. A Goldilocks economy has steady economic growth, preventing a recession, but not so much growth that inflation rises by too much.



Sourced from :<https://www.rbi.org.in/>

The Reserve Bank of India (RBI) anticipates inflation to stay above 5% until the first quarter of 2024-25, potentially reaching 6.2% in the current quarter (July-Sept) 2023, exceeding the RBI's comfort level of 4%. Due to the higher inflation projections, the possibility of a rate cut has been postponed to the next Fiscal Year (2024-25). The Monetary Policy Committee (MPC) is likely to maintain policy rates in the upcoming meeting, with the first rate cut potentially occurring in the following fiscal year.

## **1.4OBJECTIVES:**

- To measure the Impact of Monetary Policy in Maintaining Economic stability.
- To analyse the Trend and Pattern of Inflation pressure in India.

## **2.METHODOLOGY:**

The methodology for examining the effectiveness of India's monetary policy in controlling inflation and ensuring price stability will involve a quantitative analysis of macroeconomic data. The research will be conducted using secondary data sources, with interpretations drawn from the collected information. This analysis will include an examination of trends in inflation rates, interest rates, exchange rates, and other relevant economic indicators. Additionally, the linear regression method will be employed to assess the global impact of inflation on India.

### **3.LITERATURE REVIEW:**

Priyanshi et al. (2015) studied the impact of oil price fluctuations on the Indian economy, focusing on the real sector, monetary policy, external trade, exchange rates, and investment. Using cyclical correlation and vector autoregression (VAR) analysis, they found that oil prices are positively correlated with output, price levels, stock market performance, gold prices, interest rates, and foreign exchange reserves. However, oil prices are negatively correlated with money supply, net exports, and exchange rates.

Nagabhushana Rao, et al (2013) conducted a study on the direct impact of inflation on the standard of living of individuals and households. Rising prices, especially in essential goods like food, can lead to a decrease in the real income of people & in controlling food inflation in India.

Muhammad Zakaria et al. (2020) studied the influence of oil prices on inflation in South Asia, where rapid economic growth and increased oil consumption make these countries vulnerable to oil price fluctuations. The study focuses on the oil price-inflation relationship, exploring potential nonlinear effects. Its findings aim to help policymakers develop strategies for maintaining price stability amid volatile oil prices in the region.

Abhiman Das, et al. (2019) conducted research that examines household inflation expectations, which are crucial for emerging economies like India. It uses a unique survey that collects both qualitative and quantitative expectations. The study improves quantification methods and aims to provide a more accurate measure of aggregate household inflation expectations. This research is relevant for policymakers and researchers, despite focusing on urban households in India.

Michael Debabrata Patra, et al (2023) conducted research that discusses India's inflation trends over the past decade. It highlights that supply shocks in 2020-22 led to a high inflation regime, necessitating monetary policy action. Since late 2022-23, signs of transitioning to a low inflation regime have emerged. The recommendation is to monitor inflation and gradually guide it lower. While some inflationary pressures are easing, vigilance is needed due to rising demand pull. Overall, the text underscores the importance of proactive monetary policy to maintain economic stability in India.

Nazeeruddin et al. (2022) examined the impact of the Russia-Ukraine war on the Indian economy. The conflict has disrupted global trade, particularly in key commodities like crude oil, cooking oil, wheat, and corn, as both Russia and Ukraine are major suppliers. This has led to price surges in essential goods. The study emphasizes the need for international cooperation and peaceful negotiations to mitigate the negative effects, particularly on developing nations.

Òscar Jordà, et al. (2020) conducted a study on the Global Inflation. Inflation remained stable, and advanced economies became more interconnected and synchronized in their inflation patterns, partly due to effective central bank policies. However, emerging markets differed in these aspects. Central bank credibility reduced inflation's sensitivity to demand shocks. Analyzing the crisis's impact on inflation revealed mixed results. Policymakers should be cautious about stimulating the economy due to low inflation and central banks' credibility.

Bhat, et al. (2016) Study found that GDP in India is strongly positively correlated (55.6%) with interest rates and inflation rates, while 44.4% is influenced by other factors. It revealed that higher interest rates are associated with lower GDP, but GDP and inflation tend to rise together. The multiple regression model for GDP, interest rates, and

inflation is significant, suggesting that effective monetary policies to reduce and stabilize interest rates and inflation can boost India's economic growth.

#### **4.DATA ANALYSIS**

##### **4.1INFLATION DURING COVID 19 AND ITS IMPACT GLOBALY AND IN INDIA**

The COVID-19 pandemic, an unprecedented global crisis, not only tested the resilience of healthcare systems but also posed intricate economic challenges. At the heart of this economic turbulence lies the profound impact of the pandemic on inflation rates, a subject that demands rigorous data-driven investigation. In this analytical study, we embark on an in-depth exploration of the COVID-19-induced fluctuations in inflation, both in India and across the world. Through the lens of data analysis, we aim to dissect the intricate patterns, trends, and causative factors that influenced inflation dynamics during this crisis.

##### **4.1.1IMPACT GLOBALLY**

World trade contracted by nearly 15% in 2020 due to reduced global demand and disrupted supply chains, with 90% of the global economy under lockdown. The pandemic triggered inflation fears as supply chain disruptions drove up prices, leading to a 0.9% decline in real global wages in early 2022—the first negative wage growth since 2008.

In North America, real wage growth remained between 0–1% from 2006 to 2022, while inflation emerged as the top economic threat globally, except in Europe and Greater China, where energy prices and geopolitical risks dominated concerns. The pandemic caused both demand shocks, as consumers reduced activity, and supply shocks, as businesses shut down, with the latter significantly impacting inflation by reducing economic productivity. In Northern America, real wage growth fluctuated between 0 and 1 per cent in most years between 2006 And 2022.

##### **4.1.2 IMPACT ON INDIA**

Unemployment in India during the COVID-19 pandemic exceeded levels seen during the 2009 Global Financial Crisis. Inflation, averaging slightly above 4% over the past five years, fell below 2% in 2017 but surged above 8% recently before starting to decline. The pandemic also impacted real estate, reducing launches, sales, and prices across residential and commercial sectors.

Globally, the pandemic caused simultaneous supply and demand shocks, spiking unemployment and triggering a recession. While stagflation remains a risk, deflation akin to the Great Depression is unlikely. In response, central banks eased monetary policies, injected liquidity, and adopted measures like foreign exchange interventions and asset purchase programs to stabilize markets.

##### **4.2 INFLATION DURING RUSSIA-UKRAINE WAR GLOBALLY:**

A significant rise in inflation was observed among major European economies during the invasion. As the war continues, the increase in the price of essential commodities is evident worldwide.

#### 4.2.1 EFFECT GLOBALLY

The war has driven up commodity and energy prices, worsening food shortages and fueling global inflation. These factors, along with rising interest rates and political uncertainty, caused significant equity market declines by September 2022, with emerging markets and U.S. equities hit hardest.

In 2022, energy inflation was the primary driver of rising prices, but by January 2023, food inflation took the lead, with prices increasing by 14.1% year-over-year. High food inflation reflects the indirect effects of energy costs and disruptions in wheat and oilseed imports from Ukraine and Russia, which recorded inflation rates well above the average.

#### 4.2.2 EFFECT ON INDIA:

India felt a relatively smaller impact from the Russia-Ukraine war compared to other major economies, with the World Bank and IMF labeling it a "bright spot." However, in April 2022, retail inflation spiked to an 8-year high of 7.79%, exceeding the RBI's 2-6% tolerance range. This was driven by soaring crude oil prices, which surpassed \$139 per barrel, supply chain disruptions, and sanctions on Russia.

The conflict also discouraged Indian trade and investment with the region, creating a hostile environment for foreign investors. Reduced foreign investment has impacted India's economy by limiting job opportunities and slowing growth.

#### 4.2.3 Current scenario:

The World Economic Situation and Prospects 2023 launched last month has estimated some of the economic consequences of the war. Ukraine's economy suffered heavy losses, contracting by over 30 per cent in 2022 according to preliminary national data, and after the end of the conflict, will need large-scale and expensive reconstruction efforts. International support for Ukraine from various partners has remained steadfast over this period. While initial estimates had predicted a 10 to 15 per cent contraction in the Russian economy, the contraction over 2022 was considerably lower at 2.1 per cent according to most recent data from the Russian Federal State Statistics Service, as export earnings remained strong despite the war and a range of sanctions. However, the near-term outlook for the Russian economy remains uncertain.

### **5. IMPACT OF INDIAN MONETARY POLICY ON INFLATION:**

The Reserve Bank of India (RBI) manages monetary policy to regulate money supply, support economic growth, and ensure price stability. It employs tools like open market operations, bank rate adjustments, credit controls, and reserve requirements to influence interest rates and liquidity. Monetary policy can be expansionary (increasing money supply and reducing interest rates) or contractionary (restricting money supply and raising rates).

The central bank aims to stabilize inflation and economic fluctuations, with GDP as a dependent variable influenced by factors like repo rate, unemployment, and inflation. Like advanced economies, many developing nations, including India, are adopting inflation targeting.

The RBI lowers interest rates to stimulate borrowing, consumption, and investment, boosting corporate revenues and profits. Conversely, rising inflation reduces purchasing power, depresses stock values, and increases the cost of equity. Since April 2022, the RBI's repo rate hikes have raised lending rates, affecting loans across sectors.

### **5.1 RELATIONSHIP BETWEEN REPO RATE AND INFLATION:**

The repo rate is the interest rate at which a central bank lends to commercial banks to address shortfalls in funds. It is a key tool used by monetary authorities to control inflation, with an inverse relationship between the two. When the repo rate is raised, inflation tends to decrease, and when lowered, inflation increases. On 6th April 2023, the RBI kept the repo rate unchanged at 6.5%. Changes in the repo rate affect borrowing costs for commercial banks and influence inflation, consumer purchasing power, and financial decisions.

- **Impact on loans:** When the Repo Rate falls, so do your bank's interest rates, and vice versa. As a result, you can obtain a larger loan from your bank at a lower interest rate. Similarly, if interest rates rise, your loans will become more expensive.
- **Impact on deposit interest:** If the bank passes on the Repo Rate cut to you, you will earn less interest on your deposits, and vice versa. If interest rates rise, depositors may be tempted to save more, resulting in less money spent.

### **5.2 Comparative analysis of the trend pattern of inflation and Repo Rate of the USA and India for a period of 10 years (2012-2022) using Correlation.**

We have found Inflation and Repo Rate of India and USA for the Past 10 years and set a correlation between the two to analyse the Relationship Between Repo rate and Inflation of the Two Countries. After Finding the Correlation, the Concluding results prove that;

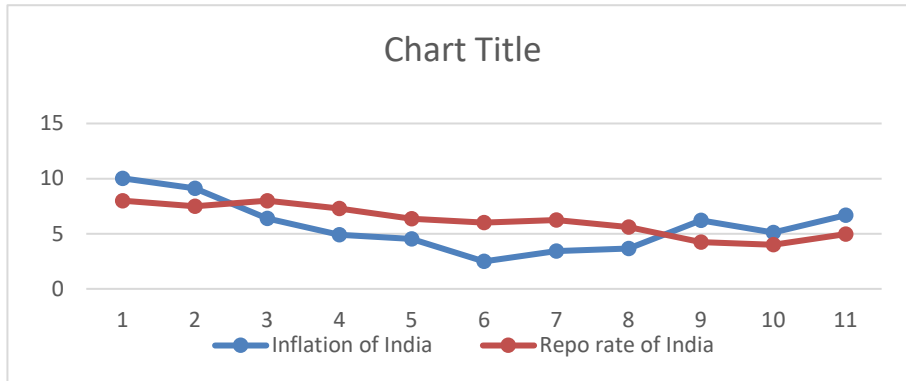
### **INTERPRETATION:**

#### **5.2.1 INDIA**

Date	Inflation of India	Repo rate of India
2012	10.03	8
2013	9.13	7.5
2014	6.39	8
2015	4.92	7.3
2016	4.52	6.37
2017	2.49	6
2018	3.44	6.25
2019	3.66	5.6
2020	6.22	4.25
2021	5.1	4
2022	6.67	4.97

Table No.1  
=0.404627512

## Correlation



A correlation coefficient of 0.404 between the repo rate and inflation in India for the past 10 years suggests a moderate positive correlation between these two variables. Here's an interpretation of this correlation: Positive correlation, The correlation coefficient of 0.404 indicates a moderate positive correlation between repo rates and inflation over the past decade, meaning that when one increases, the other tends to rise as well. This suggests that changes in the repo rate may influence inflation, as higher rates can make borrowing more expensive, reducing spending and potentially lowering inflation. However, correlation does not imply causation, and other factors, such as fiscal policies, external shocks, and global conditions, also affect inflation. Policymakers must consider a broad range of economic factors and tools to effectively manage inflation.

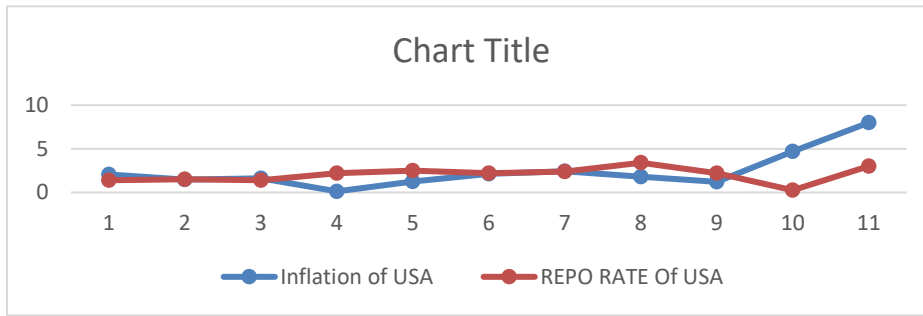
### 5.2.2 UNITED STATES OF AMERICA

Date	Inflation of USA	REPO RATE Of USA
2012	2.07	1.4
2013	1.46	1.5
2014	1.62	1.4
2015	0.12	2.2
2016	1.26	2.5
2017	2.13	2.2
2018	2.44	2.4
2019	1.81	3.4
2020	1.23	2.2
2021	4.7	0.25
2022	8	3

Table No.2

Correlation 0.030453015





A correlation coefficient of 0.0304 between the repo rate and inflation in the USA for the past 10 years (2012-2022) suggests a very weak positive correlation between these two variables. Here's an interpretation of this correlation: **Weak Positive Correlation:** The correlation coefficient of 0.0304 indicates a very weak positive relationship between repo rates and inflation in the USA over the past decade, suggesting that changes in the repo rate have had minimal impact on inflation. This weak correlation highlights that other factors, such as fiscal policies, international trade, energy prices, and consumer behavior, have been more influential in driving inflation during this period. While the Federal Reserve uses the repo rate to influence economic conditions, it is just one tool in a broader strategy to manage inflation, which is shaped by a range of complex economic factors.

### **5.3Comparative analysis of the dependency of Economics Growth (GDP) on inflation and Repo Rate of USA and India for a period of 10 years (2012-2022) using Linear Regression Method of Statistics:**

We have found Economic Growth, Inflation and Repo Rate of India and USA for the Past 10 years and set a Regression among the three to analyse the significant impact of Repo Rate and Inflation on Economic Growth of The Country.After Finding the Regression, the Concluding results prove that;

#### **INTERPRETATION:**

##### **5.3.1 INDIA**

Regression for India, Dependent - Economic Growth, Independent - Inflation & Repo rate

Year	Repo rate	Inflation Rate	Economic Growth
2012	8	9.48	5.46
2013	7.5	10.02	6.39
2014	8	6.67	7.41
2015	7.5	4.91	8
2016	6.5	4.95	8.26
2017	6	3.33	6.8
2018	6.25	3.94	6.45
2019	5.15	3.73	3.87
2020	4	6.62	-5.83
2021	4	5.13	9.05
2022	5.9	6.7	7

Table No.3



**Data Source:**GDP: <https://www.macrotrends.net/countries/IND/germany/gdp-growth-rate>Inflation Rate: <https://www.macrotrends.net/countries/IND/india/inflation-rate-cpi>Repo Rate: <https://rbi.org.in/scripts/PublicationsView.aspx?id=21141>**SUMMARY OUTPUT**

Regression Statistics	
Multiple R	0.582051
R Square	0.338783
Adjusted R Square	0.173479
Standard Error	3.70714
Observations	11

ANOVA					
	<i>df</i>	<i>SS</i>	<i>MS</i>	<i>F</i>	<i>Significance F</i>
Regression	2	56.33077	28.16539	2.049452	0.191151
Residual	8	109.9431	13.74289		
Total	10	166.2739			

	<i>Coefficients</i>	<i>Standard Error</i>	<i>t Stat</i>	<i>P-value</i>	<i>Lower 95%</i>	<i>Upper 95%</i>	<i>Lower 95.0%</i>	<i>Upper 95.0%</i>
Intercept	-1.00291	5.297831	-0.18931	0.854568	-13.2197	11.21391	-	11.21391
X Variable 1	1.788336	0.905535	1.974894	0.083708	-0.29983	3.876503	-	3.876503
X Variable 2	-0.75054	0.589584	-1.273	0.238761	-2.11012	0.609039	-	0.609039

The linear regression analysis for India (2012-2022) shows that the repo rate and inflation have a p-value of 0.854, indicating no statistically significant impact on GDP. The R-squared value of 0.338 suggests that only 33.8% of GDP variability can be explained by changes in the repo rate and inflation, implying a weak relationship. The standard error of 3.7 indicates that the predicted GDP values may deviate by about 3.7 units on average, signaling some uncertainty in the model's predictions.

### 5.3.2 USA

Regression For USA, Dependent - Economic Growth, Independent - Inflation & Repo rate

Year	Repo rate	Inflation Rate	Economic Growth
2012	1.4	2.07	2.28
2013	1.5	1.47	1.84
2014	1.4	1.62	2.29
2015	2.2	0.12	2.71
2016	2.5	1.26	1.67
2017	2.2	2.13	2.24
2018	2.4	2.44	2.95
2019	3.4	1.81	2.29
2020	2.2	1.23	-2.77
2021	0.25	4.7	5.95
2022	3	8	2.06

Table No.4

#### Data Source:

GDP: <https://www.macrotrends.net/countries/USA/united-states/gdp-growth-rate>

Inflation Rate: <https://www.macrotrends.net/countries/USA/united-states/inflation-rate-cpi>

Repo Rate: <https://data.worldbank.org/indicator/FR.INR.RINR?locations=US>

#### SUMMARY OUTPUT

Regression Statistics	
Multiple R	0.5312
R Square	0.2822
Adjusted R Square	0.1027
Standard Error	1.8945
Observations	11

## ANOVA

	df	SS	MS	F	Significance F
Regression	2	11.2853166	5.64266	1.572	0.2655371
Residual	8	28.7117016	3.58896		
Total	10	39.9970182			

	Coefficients	Standard Error	t Stat	P-value	Lower 95%	Upper 95%	Lower 95.0%	Upper 95.0%
Intercept	3.4445	1.65004634	2.08753	0.07	-0.360493	7.249534	-0.360493	7.249534
X Variable 1	-0.9978	0.69188381	-1.4422	0.187	-2.593294	0.59768	-2.593294	0.59768
X Variable 2	0.2987	0.27793316	1.07485	0.314	-0.34218	0.93965	-0.34218	0.93965

The linear regression analysis for the USA (2012-2022) shows a p-value of 0.07, indicating some evidence that at least one of the independent variables (repo rate or inflation) may have a statistically significant impact on GDP, though the relationship is relatively weak. The R-squared value of 0.2822 suggests that 28.22% of GDP variability can be explained by the repo rate and inflation combined, with much of the variation remaining unexplained. The standard error of 1.89 indicates that actual GDP values may deviate by about 1.89 units on average from the predicted values, suggesting relatively precise predictions.

## 6. Research Gap

While research on inflation and monetary policy in India is extensive, there remains a gap in analyzing the effectiveness of India's monetary policy in controlling inflation and maintaining price stability. Some studies focus on food inflation and inflation targeting, but a comprehensive analysis of inflation in emerging markets, including India, is lacking. Additionally, more research is needed to evaluate whether India's monetary policy effectively achieves price stability and to assess the impact of commodity prices on inflation, determining whether monetary policy or commodity prices are the primary drivers.

## 7. FINDINGS

- A correlation of 0.404 between repo rates and inflation in India over the past decade indicates a moderate positive relationship. While changes in repo rates can influence inflation, other factors also contribute to inflation dynamics in the Indian economy.
- A correlation of 0.0304 between repo rates and inflation in the USA from 2012 to 2022 indicates an almost negligible positive relationship. Repo rate changes have had a very limited impact on inflation during this period, and inflation trends in the USA are influenced by a multitude of other economic factors and events.
- The linear regression analysis for India shows that neither the repo rate nor inflation, individually or together, have a statistically significant impact on GDP variations over the past 10 years. The low R-squared value and high p-value indicate that these factors are not strong predictors of GDP changes, suggesting that other unaccounted factors may have been more influential during this period.

- The linear regression analysis for the USA over the past 10 years suggests a potential relationship between the repo rate, inflation, and GDP, though the p-value indicates weak statistical significance. The R-squared value shows that these variables explain only a small portion of GDP variability, while the standard error suggests reasonable predictive precision. Further analysis, considering additional factors, may be needed to better understand these relationships in the U.S. economy.

## **8. ISSUES AND CHALLENGES**

**Inflation in India:** Inflation in India, measured by the WPI and CPI, has declined recently. WPI peaked at 16.63% in May 2022 but fell to 8.39% in October 2022, while CPI dropped to 5.66% in December 2022. The unorganized sector, especially workers, women, and educated youth, has been hit hard, leading to higher family poverty as many depend on family support.

**Inflation and Prices:** A decline in inflation means prices rise more slowly, not fall. For example, 10% inflation raises prices from Rs 100 to Rs 110, while 5% inflation raises them from Rs 110 to Rs 115.5. As prices rise, purchasing power declines, forcing people to buy less or spend more for the same, leading to lower living standards or reduced savings unless incomes rise with inflation.

**Impact on Consumers:** Inflation erodes consumers' purchasing power, raising prices and lowering living standards. In India, rising costs of essentials like fuel and cooking gas have heavily impacted households, especially in urban areas, squeezing household budgets and forcing many to cut back on expenses.

**Impact on Businesses:** Inflation can have both positive and negative effects on businesses. Moderate inflation can boost profits by allowing price increases, but higher inflation increases production costs, squeezes margins, and raises borrowing costs. Different sectors, such as manufacturing, real estate, and agriculture, are affected in various ways, and businesses must carefully monitor inflation for informed decisions.

**Impact on Investors:** Inflation erodes the real returns on investments, affecting stock performance and overall investment returns. As inflation decreases purchasing power, investors may face diminished investment value and returns.

**Impact on the Economy:** Inflation significantly impacts India's economy by raising the cost of living, reducing investment, and causing financial instability. It also harms international trade and reduces consumer purchasing power, leading to lower consumption as prices rise.

## **9. Policy Recommendations**

**Inflation Targeting:** The Reserve Bank of India (RBI) should continue its inflation-targeting framework. A reasonable target for India could be to keep inflation around 4-5%. Clear communication of this target is crucial to anchor inflation expectations.

**Use of Interest Rates:** RBI should use its policy interest rates (like the repo rate) effectively. Raising interest rates can help reduce inflationary pressures by making borrowing more expensive, thereby reducing consumer spending and investment.

**Exchange Rate Management:** A stable exchange rate can help control inflation by reducing import price volatility. RBI should intervene in currency markets when necessary to prevent sharp depreciation or appreciation of the rupee.

**Liquidity Management:** Careful management of liquidity in the banking system is vital. Excess liquidity can lead to inflation. RBI should use tools like the Cash Reserve Ratio (CRR) and the Statutory Liquidity Ratio (SLR) to manage liquidity effectively.

**Supply-Side Policies:** Collaborate with the government to implement supply-side policies. This includes improving infrastructure, reducing supply chain bottlenecks, and ensuring a smooth distribution system for essential goods.

**Financial Inclusion:** Expanding financial inclusion can help channel savings into the formal banking system, reducing the demand for physical assets like gold, which can contribute to inflation.

**Fiscal Discipline:** Coordination with the government to maintain fiscal discipline is crucial. High fiscal deficits can put pressure on inflation, as the government resorts to borrowing from the central bank.

**Inflation Expectation Management:** RBI should work on managing inflation expectations through effective communication and transparency. When people expect lower inflation, it can become a self-fulfilling prophecy.

**Data Monitoring:** Continuously monitor key economic indicators like Consumer Price Index (CPI), Wholesale Price Index (WPI), and core inflation to gauge the inflationary pressures accurately.

**Global Factors:** Consider global economic conditions and their impact on India's inflation. Changes in global commodity prices can affect domestic inflation.

## **10. CONCLUSION:**

India's monetary policy, led by the Reserve Bank of India (RBI), plays a crucial role in controlling inflation through tools like interest rate adjustments, open market operations, cash reserve ratio (CRR) changes, and exchange rate management. Its effectiveness depends on factors such as inflationary pressures, global economic conditions, and domestic fiscal policies. While the RBI has often succeeded in curbing inflation, managing it requires a careful balance and adaptation to changing economic conditions. Coordination with other policies and structural reforms is essential for sustained success in inflation control.

## References:

- Priyanshi Gupta and Anurag Goyal (2015); *Impact of Oil Price Fluctuations on Indian Economy (2015); OPEC Energy Review*, Vol. 39(2), 141-161
- Rao N, Reddy C, Basha M and Srinivasulu P; *A Study on Inflation in India (2013); International Research Journal of Social Sciences*; Vol. 2(12), 51-55
- Eichengreen, B, Gupta, P and Choudhary, R; *Inflation Targeting in India: An Interim Assessment (2020); World Bank, Washington, DC.*
- Patra D M, Khundrakpam J K and George A T; *Post-Global Crisis Inflation Dynamics in India: What has Changed? (2014) ; India Policy Forum 2013-14*
- Zakaria M, Khiam S and Mahmood H; *Influence of oil prices on inflation in South Asia: Some new evidence (2021); Resources Policy*
- Abhiman Das, Kajal Lahiri and Yongchen Zhao (2019); *Inflation expectations in India: Learning from household tendency surveys; International Journal of Forecasting*
- Patra M, Joice J and Asish T (2023); *Recent Regime Reversal in Inflation: The Indian Experience; RBI Bulletin*
- Nazeeruddin Mohammed (2022); *The Russia-Ukraine War Crisis - It's Impact on Indian Economy; International Journal of Research and Analytical Reviews (IJRAR) 2022*
- Jorda, Ó and Nechio, F (2020); *Inflation globally; Santiago, Chile by the Central Bank of Chile; 269-316*
- Bhat, A.S. and Laskar, M.,(2016); *Interest Rate, Inflation Rate and Gross Domestic Product Of India*
- <https://economictimes.indiatimes.com/definition/inflation>
- [economy#:~:text=Rising%20inflation%20reduces%20purchasing%20power,affecting%20various%20types](https://www.imf.org/en/Publications/WEO)
- <https://www.imf.org/en/Publications/WEO>
- <https://planahead.in/economic-impact-of-covid-19-impact-on-inflation/>
- <https://www.drishtiias.com/daily-updates/daily-news-analysis/inflation-and-current-outlook-of-indian-economy>
- [https://rbi.org.in/scripts/FS\\_Overview.aspx?fn=2752](https://rbi.org.in/scripts/FS_Overview.aspx?fn=2752)
- <https://thewire.in/economy/a-decline-in-inflation-is-no-comfort-for-the-majority>
- <https://tavaga.com/blog/effects-of-inflation-on-indian-economy/>
- <https://www.financialexpress.com/business/>
- <https://planahead.in/economic-impact-of-covid-19-impact-on-inflation/>
- <https://taxguru.in/finance/economic-impact-russia-ukraine-war-india.html>
- <https://data.worldbank.org/indicator/FR.INR.RINR?locations=US>
- <https://www.thehindubusinessline.com/money-and-banking/tight-monetary-policy-needs-to-continue-rangarajan/article20113477.ece1>
- <https://www.rbi.org.in/commonman/english/Scripts/speeches.aspx?Id=3161>