

IOT Based Tactic for AC Power Toughness Control

¹Mr.Jitendra Kumar Srivastava

¹Assistant Professor

Department of Electrical Engineering

B.N.College of Engineering & Technology,Lucknow,India

²Shivam Kumar Prajapati

³Vivek Patel

⁴Prince Kumar Mishra

^{2,3,4}UG Scholar

Department of Electrical Engineering

B.N.College of Engineering & Technology,Lucknow,India

ABSTRACT:

IOT has come a part of the ultramodern world the significance and utilization are adding with each passing day. This approach is to design an effective and real- time wireless networks to cover power consumption of electrical appliances. A detector is set at the mound to ascertain current, a circuit is employed to voltage and with these two power can be reckoned. Control rates are put down in pall database. A web easing and space is made to get the orders from android operation and shoot them at cargo, This design permit to get the power values and control widgets from anyplace on the earth.

Keywords:AC Power Supply, Silicon Control Rectifier, Relay, NODE MCU 8266, Temperature and Humidity Sensor, Servo Motor.

I.INTRODUCTION

Internet is a connection of computers each over the world. Internet links billion of bias worldwide and is used to shoot, admit data each over the world. Internet has vast uses and operations in numerous fields and sphere et.al[1]. One of the important operations of the internet is IOT sensible Energy Grid is rested on mega family regulator that controls the varied conditioning of the system. The system communicates over net by victimization Wi- Fi technology et.al[2]. A bulb is employed during this design to demonstrate as a sound customer associated a bulb to demonstrate-

an invalid customer. The foremost factor that this design facilitates the reconnection of string to active grid.

The observance of the beacon cargo system presents the exertion of different parameters specifically power issue, offer voltage, current, frequency, real powers, reactive power, apparent power. Therefore, compared to alternative typical ways this fashion has fresh variety of fields that allows alarm, alert dispatches and fast dominant.

II.WIRELESS SENSOR NETWORK

WSN a ultramodern information technology integrated with detector technology, automatic control technology, data transmission network, storehouse, processing and analysis technology is a distributed system.et.al[3].WSN is low- cost, low power consuming, simple to emplace, without on-point conservation, etc compared to traditional monitoring ways. WSN in extensively used in IOT to simplify and break the complex problems of data transfer and storehouse.

III.DESIGN AND IMPLEMENTATION

The system design is made in the form of a Layout of Ac Hardware System that describes the relationship between input/ affair and the regulator and represents the work of the system for the process of controlling the work of air exertion outfit grounded on the Internet of Things (IOT) et.al

[5].The used tactic design in the form of a Layout of Ac Hardware System.

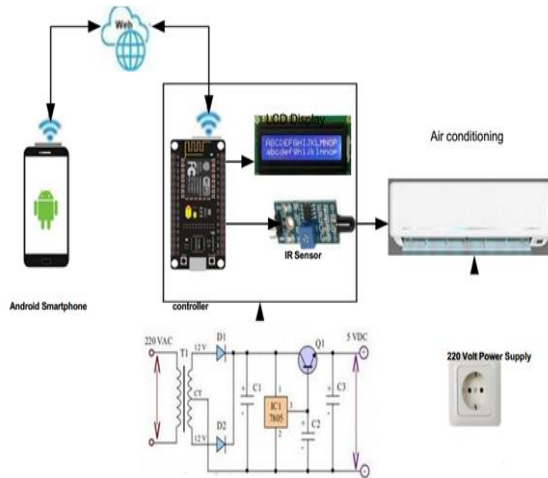


Fig 1: Design and Layout for Power Toughness Control Using IOT Tactic

- Android smartphone, serves as a medium for controlling the work of air exertion outfit through an bedded Android operation.
- The nodeMCU ESP 8266 regulator functions as a data processing center for controlling the work of air exertion outfit.
- The web garçon functions as an central medium for communication between smartphone bias and regulators for the work control process of air exertion outfit.
- Display screen, a display medium, to display information about the process of controlling air exertion outfit.
- IR(InfraRed) detector, functions as a medium for transferring data from the regulator to the air exertion outfit for controlling the work of the air exertion outfit.
- DC power force, serves as a medium for supplying electricity to outfit regulators, IR detectors and TV defenses.

IV.SYSTEM ALGORITHM

Algorithm(inflow map) for regulator requirements, aims to describe the order and function of

the work control system of air exertion outfit, to control the work of air exertion outfit, in relation to on/ off, setting work mode and temperature regulation. The description of the algorithm is as follows when the system is first actuated, the regulator will perform the system setup and synchronization process, and will connect to the web garçon. After the connection process with the web garçon is complete, the regulator will also read the data entered from the web garçon. The data that the regulator receives from the web garçon is related to the on/ off process, the operation mode setting process or the temperature setting process of the air conditioning outfit. For illustration, if the data entered is data to spark the air conditioner, the regulator will reuse the data, also the regulator will shoot data to spark the air conditioner via the IR detector and the regulator will display information via the TV display that the AC is active. After the process of cranking the air conditioner and the information process via the TV display is complete, the regulator will read the data from the web garçon.

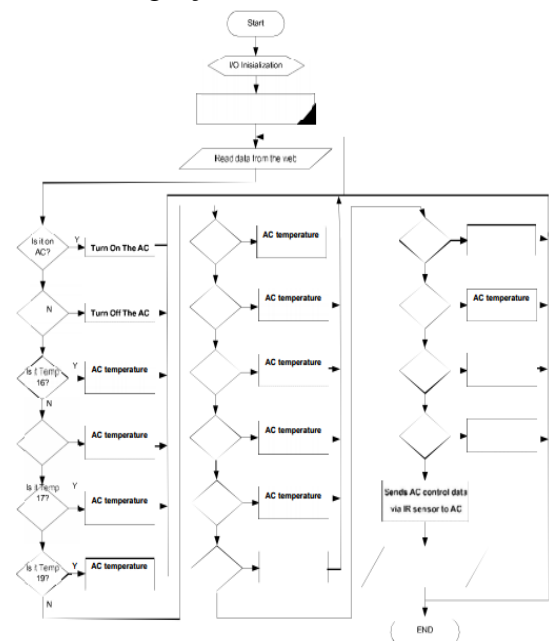


Fig2: System Algorithm

V.PROTOTYPE HARDWARE DESIGN WORK




Fig3:Prototype hardware design for AC Power Strength control tactic using IOT

VI.SIMULATION WORK

System simulation aims to pretend the work of the system created, whether it's in agreement with the design results or not. System simulation is carried out through the Proteus program. In this simulation program through proteus, simulations are carried out on the work of the system, in terms of the process of controlling the work of air exertion outfit, which includes on/ off air exertion, setting the operating mode and setting the working temperature of the air exertion outfit. The system simulation is shown in System simulation aims to pretend the work of the system created, whether it's in agreement with the design results or not. System simulation is carried out through the Proteus program.

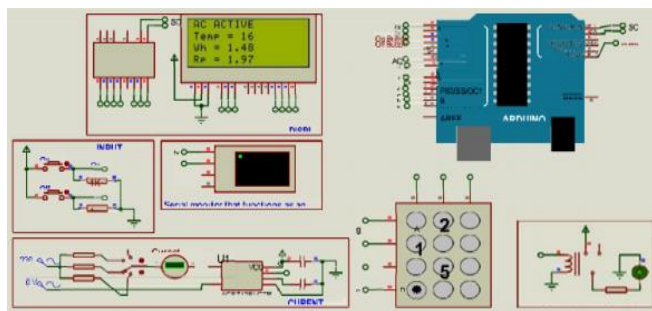


Fig 4: System Simulation

VII.TESTING



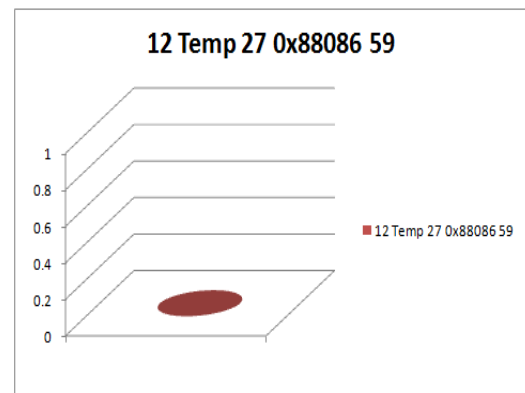
Fig 5(a): Activating the Air conditioner



Fig 5(b): Testing the System Activity for the air Conditioner

VIII.RESULT

The results that the system created can carry out the process of control- ling the work of AC outfit ever via an Android Smartphone device, for the on/ off process, setting the operating mode and setting the temperature of the AC accoutrements.



VII(Table-I):Testing Data for the temperature setting process of Air Conditioning equipment

The system is needed these days for each electrical system. The system has the precise advantage less conservation, simple and fast dominant and penetrating of knowledge ever.

IX.CONCLUSION

A smart power monitoring and control system has been designed and developed towards the perpetration of an intelligent structure. This system observes and controls the power consumption of home appliances ever by using wireless network and also cover the cargo from High voltages. The entire system is designed on an bedded platform which is easy to design and consume lower power and provides at low cost with movable size. Therefore, the nonstop monitoring of the electrical appliances can be observed through a website as well as android app.

X.REFERENCES

- [1]Wikipedia, The Free Encyclopedia, s.v. "Internet of things," (accessed February 23, 2017), https://en.wikipedia.org/wiki/Internet_of_things.
- [2] E. Laftchiev and D. Nikovski, "An IOT system to estimate personal thermal comfort," in 2016 IEEE 3rd World Forum on Internet of Things, WF-IOT 2016,2017,pp. 672-677.
- [3]L. Li, H. Xiaoguang, C. Ke, H. Ketai, "The applications of WiFi-based wireless sensor network in Internet of things and smart grid", Proc. 6th IEEE Conf. Ind. Electron. Appl. (ICIEA), pp. 789-793, 2011.
- [4]Yadhiri Yamini Manogna and Aruna Jyothi Chamanthula, "IOT Based Power Management and Control over WSN using a. Raspberry Pi", International Journal of Scientific Engineering and Technology Research Volume.04, IssueNo.48, b. November-2015, Pages: 10445-10448.
- [5] H. Zhao, Hengyang Zhao;Zhongdong Qi; Shujuan Wang; Kambiz Vafai; Hai Wang; Haibao Chen Sheldon X.-D. Tan, "Learningbased occupancy behavior detection for smart buildings", ISCAS, (2016).
- [6] E. Laftchiev and D. Nikovski, "An IOT system to estimate personal thermal comfort," in 2016 IEEE 3rd World Forum on Internet of Things, WF-IOT 2016,2017,pp. 672-677.
- [7]"United States Environmental Protection Agency | US EPA." [Online]. Available: <https://www.epa.gov/>. [Accessed: 26-Feb-2019]
- [8]G.Radhakrishnan^aV.Gopalakrishnan^bApplications of internet of things (IOT) to improve the stability of a grid connected power system using interline power flow controller. Microprocessors and MicrosystemsVolume 76, July 2020, 103038.
- [9]Rakib, M.A.A., Rahman, M.M., Rahman, M.A., Chakraborty, S., Shawon, M.M.A.S. and Abbas, F.I. 2021. IoT based Controlling of Power Grid. European Journal of Engineering and Technology Research. 6, 6 (Sep. 2021), 54–57.
- [10]AnandSingh Rajawat¹ Kanishk Barhanpurkar² Rabindra NathShaw³ AnkushGhosh⁴ IoT in renewable energy generation for conservation of energy using artificial intelligence.Applications of AI and IOT in Renewable Energy2022, Pages 89-105