

Leveraging Machine Learning for Enhanced Video Quality in E-Learning

Impana TS¹

¹*PG* Scholar, Computer Science and Engineering Department, Dayananda Sagar College of Engineering

Abstract - In the rapidly evolving landscape of online education, video content has become an indispensable tool for effective knowledge dissemination. However, ensuring highquality video content remains a challenge due to various factors such as bandwidth limitations, device diversity, and encoding constraints. This paper proposes a Multi-Frame Super- Resolution approach to address this challenge by leveraging machine learning techniques to enhance video e-learning environments.Traditional video quality in enhancement techniques often rely on predefined filters or manual adjustments, which can lead to inconsistent results and significant time investments. In contrast, the proposed approach utilizes machine learning algorithms to automatically analyze and improve video quality. By training on a diverse dataset of e- learning videos, the model learns to identify and correct common issues such as compression artifacts, low resolution, and visual noise. The proposed machine learning- based approach offers a scalable and automated solution to enhance video quality in e-learning without requiring manual intervention for each video. As online education continues to grow, the integration of such technology holds the potential to elevate the overall quality of e-learning experiences and improve knowledge retention.

Key Words: E-learning, video quality enhancement, machine learning, convolutional neural networks, objective metrics.

1.INTRODUCTION

Video content is critical in providing complicated concepts, practical demonstrations, and compelling instructional material in the context of e-learning. However, ensuring consistent and high-quality video streaming to a diverse audience poses significant challenges due to varying network conditions, device capabilities, and user preferences. As a result, the application of machine learning techniques has emerged as a viable strategy for addressing these challenges and improving the entire e-learning experience.[7]. Video compression and optimisation are two significant areas where machine learning can be used. Traditional video compression algorithms often sacrifice some level of video quality to reduce file size and ensure smooth streaming.

A. Overview of Video quality enhancment

Machine learning-based video compression approaches, such as deep learning-based codecs, can, on the other hand, achieve improved compression efficiency while maintaining superior video quality.

These techniques leverage neural networks to analyze identify video frames, patterns, and optimize compression parameters, resulting inenhanced video quality compared to conventional methods[3].Moreover, machine learning algorithms can be utilized for realtime adaptive streaming in e-learning platforms. By continuously monitoring the user's network conditions, such as available bandwidth and latency, machine learning models can dynamically adjust the video resolution and bit rate to deliver the best possible quality within the constraints of the user's networkconnection[4]. This adaptability ensures a seamless viewing experience and minimizes buffering or playback interruptions, even for learners with limited internet access. Another critical aspect is video denoising and enhancement[6]. Noisy or low-quality videos can hinder comprehension and engagement. Machine learning models can be trained to

identify and remove noise from videos, resulting in clearer visuals and improved understanding of thecontent. Personalization is also becoming increasingly significant in e-learning platforms. Machine

learning algorithms can offer personalised video material based on user preferences, learning styles, and past interactions[7]. By tailoring the video content to suit individual learners, the platform can enhance student engagement and knowledge retention. Lastly, sentiment analysis and user feedback analysis through machine learning can provide valuable insights into the perceived video quality and user satisfaction. Platforms can use this feedback to continuously improve and optimize the video content and delivery mechanisms[1].

Machine learning integration in e-learning for video quality enhancement has the potential to transform the educational landscape.Using sophisticated algorithms, elearning platforms can ensure that video content is not only visually beautiful but also optimised for a seamless and personalised learning experience, encouraging effective and joyful learning outcomes for students all over the world.

B. Scope of Video quality enhancment in e-learning

The use of an ML-based video quality enhancement system is broad and transformational. Using machine learning to improve video quality in e-learning has the

potential to completely transform the way educational content is presented and perceived. The scope encompasses a range of applications, including video compression and optimization for efficient streaming, real-time adaptive streaming for seamless playback, video denoising and enhancement for clearer visuals, and personalized content recommendation based on user behavior and preferences. Additionally, sentiment analysis and user feedback analysis can aid in quality improvement, while automated video-based assessments and accessibility features promote inclusivity.Integration with VR and AR technologies can further enrich the learning experience. As e-learning platforms continue to improve their machine learning algorithms, the potential for innovation and transformation in video-based education grows.

Motivation:

The motivation behind leveraging machine learning for enhanced video quality in e- learning arises from the growing demand for high-quality and engaging educational content delivered through digital platforms. Traditional text-based learning is being supplemented, if not replaced, by video-based instruction due to its ability to convey complex concepts effectively and cater to diverse learning styles. However, ensuring optimal video quality poses challenges, especially in bandwidthconstrained environments or for users with varying internet connectivity. By harnessing machine learning algorithms, it becomes feasible to enhance video quality,

reduce buffering, and adapt video streams dynamically based on users' network conditions, thereby providing a seamless and immersive learning experience. Moreover, the ability to analyze user engagement, preferences, and feedback through machine learning empowers e-learning platforms to tailor content to individual needs, making learning more personalized and effective. The potential to transform e-learning into a more interactive, efficient, and accessible medium drives the motivation to explore and innovate in this domain.

C. Organisation of Paper

In section (2) takes a more in-depth with a survey on existingliterature available.

Section (3) looks at the architecture of the proposed solution with an overview of the system design.

Section (4) dives into the Implementation of the solution Section (5) describes results and discussion

Section (6) summarizes our findings and conclusion

2. RELATED WORKS

The demand for high-quality video content in online platforms, particularly in the context of e-learning, has surged. However, delivering consistent and optimal video quality to a diverse audience with varying network conditions and device capabilities remains a challenging task[7]. To address this, researchers and developers for adaptive video streaming have resorted to deep learning-based prediction models[11].

A deep learning-based adaptive video streaming prediction model influences a variety of input features to make optimal video quality judgements, improving the entire viewing experience for users[3]. These input features encompass critical factors, such as the available network bandwidth, the type of device used for streaming, specific video content characteristics (e.g., resolution, frame rate, and encoding format), the buffer status indicating the content already buffered, and historical data regarding the viewer's past interactions, video quality preferences, and behavioral patterns[2].



To exploit the potential of deep learning, the model incorporates advanced algorithms capable of managing sequential and temporal data, such as Convolutional Neural Networks (CNNs), Recurrent Neural Networks (RNNs), or Long Short-Term Memory (LSTM) networks[2]. The model's training phase is pivotal, involving the use of a substantial dataset comprising historical user interactions and corresponding optimal video quality decisions made during previous streaming sessions[1].

During the training process, the deep learning model learns to discern meaningful patterns and relationships among the input features and their influence on the viewer's video quality preferences[4].By minimizing prediction errors, the model fine-tunes itself to optimize video quality choices according to varying network conditions and user behaviors[5].

In real-time streaming, the prediction model continuously monitors changing network conditions and user interactions, making dynamic adjustments to the video quality to provide the most optimal viewing experience possible[10]. This approach yields numerous benefits, including an improved Quality of Experience (QoE) with smoother playback, reduced buffering, and fewer interruptions. Additionally, bandwidth utilization is optimized as the model dynamically adapts video quality based on available resources. Furthermore, over time, the model can personalize video quality choices for individual viewers, catering to their unique preferences[8].

Despite the advantages, adopting this advanced model poses obstacles in data collecting, maintaining the complexity of deep learning algorithms, and assuring real-time predictions during streaming sessions. Furthermore, protecting the privacy and security of user data is a significant matter that must be addressed with care[8][9]. Nevertheless, the application of deep learning- based prediction models has significantly advanced adaptive video streaming platforms, elevating viewer satisfaction, engagement, and overall user experience[2]. Further advancements in these systems are expected as technology advances, making video streaming more seamless and entertaining for users globally.

A. Research Gaps

learning materials to maximize their effectiveness. Real-time optimization of video quality during playback is another challenge, demanding reduced latency and quicker adjustments to varying network conditions for a seamless viewing experience. Integrating user interaction modeling into the enhancement process can lead to personalized video quality decisions based on individual preferences and engagement patterns. Additionally, optimizing video quality in low- bandwidth environments is vital for widening access to e-learning content globally. Ensuring generalizability across various platforms, content types, and user demographics and exploring transfer learning techniques are essential for broad application. Moreover, addressing scalability and resource efficiency concerns in deep learning models while upholding performance levels is crucial. User experience and engagement studies are needed to gain insights into the effectiveness of enhancement algorithms on learners' learning outcomes. Lastly, retentionand integrating multimedia elements seamlessly with video content can further enrich the e-learning experience. Addressing these research gaps will considerably improve the accessibility and efficacy of e-learning platforms, providing learners around the world with high-quality educational content.

3. SYSTEM DESIGN

In this section, we discuss the method and approch used to predict how network resources, such as bandwidth, frequency should be allocated to different users.

The Proposed solution is explained in this section, A contains about quality-driven video optimization B about the real time video analysis C about content-aware video enhancement D about Continuous Model Improvement.The proposed system aims to build upon the existing efforts of leveraging machine learning for enhanced video quality in e- learning by introducing advanced technologies and methodologies to further elevate the video learning experience. The key focus areas of the proposed system include:

A. Quality-driven Video Optimization

Enhancing video quality in e-learning through the application of machine learning has demonstrated promising advancements, yet several research gaps remain to be addressed. One critical area is the development of tailored quality assessment metrics that account for the unique requirements of educational content, encompassing both technical video quality and the legibility of educational elements. Algorithms should be adapted specifically for e-

In the context of quality-driven video optimization, state-ofthe-art machine learning algorithms are employed to enhance video compression, encoding, and transcoding processes, leading to higher video quality while ensuring efficient bandwidth utilization. The inputs to the machine learning model comprise the raw video data or frames, which can be



sourced from video files, video streams, or individual frames. Additionally, essential information about the video, including its resolution, frame rate, and encoding format, is provided as input to the model.Another factor taken into consideration is the available internet bandwidth or network conditions, which serves as a significant input to the model.Based on this input data, the machine learning model generates a outputs. it provides optimized compression parameters, such as bitrate, codec settings, and compression quality. These parameters enable the effective compression of video content while maintaining high-quality visuals and minimizing artifacts, ensuring an improved viewing experience.Regardless of their network conditions, these students receive clear, and visually appealing videos.

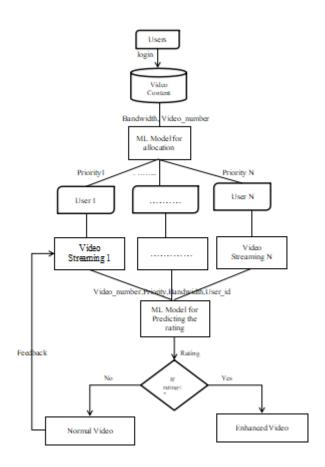


Fig -1: System Architecture of Proposed Method

B. Real-Time Video Analytics

Introducing real-time video analytics powered by machine learning is a transformative approach that revolutionizes video streaming by continuously monitoring various factors, such as video performance, user engagement, and network conditions. This data-driven strategy, which employs machine learning

algorithms, enables rapid and dynamic changes in video delivery, resolution, and bit rates in real-time, assuring a

seamless and uninterrupted viewing experience for viewers. The process starts with the deployment of OpenCV that collect and analyze data during the video streaming process. This track metrics such as video buffering, start-up time, playback quality and network conditions, such as available bandwidth and latency, are continuously monitored.By continuously monitoring video performance, and network conditions, video platforms can make data-driven decisions to optimize the video delivery process. Here are some potential quantitative results of using real-time video analytics -

• Reduced Buffering: With real-time video analytics, video platforms can dynamically adjust the video bit rate based on the viewer's internet connection and network conditions.

• Improved Video Quality: By optimizing video delivery and compression parameters in real-time, the video quality can be enhanced without sacrificing efficient bandwidth usage.

• Adaptive Bitrate Streaming: Using machine learning algorithms, video platforms can implement adaptive bitrate streaming, where the video quality automatically adjusts based on the viewer's network conditions.

• User Personalization: Machine learning algorithms can analyze user preferences and viewing history to deliver personalized video content and recommendations.

Algorithm 1: Algorithm To Process Frame

Step 1. Set value of gamma (gamma = 2.0 in this case)

for gamma correction.

Step 2. Perform gamma correction on the input frame:

- Normalize the pixel values of the frame to the range [0, 1].

-Apply the gamma correction formula:

gamma corrected frame(GCF) =(frame / 255.0) ^ gamma

- Scale the gamma corrected frame back to the range

[0, 255] by multiplying with 255.

- Step 3. Convert the gamma corrected frame to unsigned 8-bit integers (uint8) to represent the enhanced frame.
- Step 4. Calculate the mean squared error (MSE) between the original frame and the enhanced frame to measure noise removal:



Volume: 07 Issue: 08 | August - 2023

- Convert both frames to floating-point forma .
- Compute the squared difference between each
 - corresponding pixel value of the frames.
- Take the mean of the squared differences to calculate
- the MSE:

origina lMSR =mean((frame - enhanced_frame) ^ 2))

Step 5. Calculate the noise removal as the ratio of MSE

between the original frame and the enhanced frame to the mean squared value of the original frame:

-noise_removal=originalMSR / mean((frame) ^ 2)

Step 6. Return the enhanced_frame and noise_removal as

the results of the image enhancement and noise removal process.

C. Content-Aware Video Enhancement

Content-**a**ware video enhancement is a cutting-edge technique that leverages machine learning and computer vision algorithms to automatically detect and enhance specific elements within a video, such as diagrams, equations, and simulations. The primary goal of this approach is to optimize the visibility and understanding of these critical educational components, ultimately leading to a more immersive and effective learning experience for students.

The process begins with the application of DeepLab that can identify and segment different types of content within the video. Large datasets are used to train these algorithms to recognise specific patterns and attributes of diagrams, equations, and simulations.

D. Continuous Model Improvement

Establishing a feedback loop to collect learner feedback and engagement metrics, which will be used to fine-tune machine learning models continuously. This iterative approach will ensure that the system adjusts and grows to meet learners' changing needs and preferencess.As learners interact with the system, their actions and behaviors are continuously monitored, and feedback is collected. This feedback could be in the form of ratings.The collected feedback is used to finetune the machine learning model. The new data is incorporated into the existing dataset, and the model is retrained using this updated dataset.

1) Data collection and preprocessing: Gather a diverse dataset of videos with varying quality levels, resolutions, and content.

2) Video quality analysis:Use machine learning techniques to analyse films automatically and discover common quality concerns such as poor resolution, compression artefacts, noise, blurring, and distortions.

3) Training and validation:Divide the dataset into training and validation sets. Train machine learning models using supervised or unsupervised learningtechniques, depending on the availability of labeled data.

4) Video quality enhancement: Apply the trained models to the target videos for quality enhancement. Implement algorithms for tasks such as image super-resolution, denoising, deblurring, and artifact removal based on the specific requirements of the videos.

5) Integration and deployment:Integrate the video quality enhancement system into existing educational platforms or video delivery systems. Ensure seamless integration and compatibility to enable educators and content creators to easily apply the enhancement algorithms to their educational videos.

4. PROPOSED METHODOLOGY

A. ML Model 1 - Video Allocation:

The fig-2 provides a high-level overview of the ML Model 1 - Video Allocation process.

1) Input Data:User Bandwidth,Video Information (e.g., duration, resolution).

2) Feature Extraction:Extract relevant features from the input data. These features could include:

- User Bandwidth -Convert the user bandwidth into a numerical value that the model can use. This can use the actual bandwidth value in Mbps or kbps.
- Video Duration-Convert the duration of the video into a numerical value. This could be the total number of seconds or minutes.
- Video Resolution-Represent the video resolution using a numerical value. This can use the total number of pixels (width x height).

Example : data points (user bandwidth, video duration, video resolution)

User Bandwidth: 10 Mbps

Video Duration: 180 seconds

Video Resolution: 1920 x 1080 pixels

Extracted Features:



Volume: 07 Issue: 08 | August - 2023

SIIF Rating: 8.176

ISSN: 2582-3930

- Numerical User Bandwidth: 10
- Numerical Video Duration: 180
- Numerical Video Resolution: 2073600 (1920 * 1080)

the number 2073600 represents the total number of pixels in a video frame with a resolution of 1920 x 1080 pixels. These extracted features can then be used as input for machine learning model to predict the priority of each video request.

3) Machine Learning Model: This is the core predictive model responsible for allocating priorities to video requests.It takes the extracted features as input.Trained to predict the priority level for each video request.

4) Criteria for prediction:

1. If the bandwidth is less than or equal to 30 , duration of 1-6 mins and Resolution with low:In this case, the ML model assigns the priority value 3 to the priority variable. This suggests that the lower bandwidth indicates a less favorable condition, possibly indicating limited network resources. As a result, the video request associated with this bandwidth might have the lowest priority for allocation.

2. If the bandwidth is greater than 30, and it's also less than or equal to 60, duration of 1-6 mins and Resolution with high:Here, the ML Model assigns the priority value 2 to the priority variable. This suggests that the bandwidth is in a moderate range, indicating better network conditions compared to the first case. Videos requested with this bandwidth might have a medium priority for allocation.

3. If the bandwidth is greater than 60, duration of 1-6 mins and Resolution with high:In this scenario, the ML Model assigns the priority value 1 to the priority variable. This indicates the highest bandwidth range, suggesting that the user has sufficient network resources available. As a result, video requests associated with this bandwidth would likely receive the highest priority for allocation.

5) Priority Assignment: Based on the predictions from ML Model 1, assign priority levels to video requests. Higher predicted priority values correspond to higher priority levels.

6) Optimization & Allocation: Allocate videos to users based on their assigned priority levels.Higher-priority videos are served to users with better resource availability (bandwidth, etc.).

7) Output: Allocated Video Requests and Priority Level Information

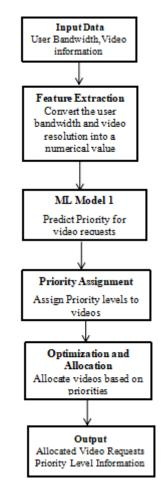


Fig -2: Block Diagram for ML Modal for Allocation

B. ML Model 2-Quality Adaptation:

The fig-3 provides a high-level overview of the ML Model 2 - Quality Adaptation process.

1) Input Data: Bandwidth, Priority (from ML Model 1), User ID.Video ID.

2) Feature Extraction: Extract relevant features from the input data, including:

- Bandwidth-Convert the user bandwidth into a numerical value that the model can use. This can use the actual bandwidth value in Mbps or kbps.
- Priority-In the context of this system "Priority" refers to the relative importance to different video requests based on factors such as user bandwidth and video.
- User- (e.g. preferences)
- Video-specific features (e.g., duration, resolution, genre).

3) Machine Learning Model: ML Model 2Takes the extracted features as input.Predicts the expected user rating for the video content. The model is trained to predict user ratings based on features.



4)Criteria for prediction:

1. If the bandwidth of High ,Priority is 3 , user 1, video 2 predicted rating is above 3.

2. If the bandwidth of High ,Priority is 4 , user 2, video 1 predicted rating is above 3.

3. If the bandwidth of High ,Priority is 3 , user 1, video 2 predicted rating is above 3.

4. If the bandwidth of Low ,Priority is 2, user 1, video 2 predicted rating is below 3.

5. If the bandwidth of Low ,Priority is 2, user 1, video 2 predicted rating is below 3.

6. If the bandwidth of Low ,Priority is 2, user 2, video 2 predicted rating is below 3.

5)Rating Prediction:Predict the expected user rating for the video using ML Model 2's predictions.

6)Quality Adaptation:Dynamically adjust the video quality based on the predicted rating and available bandwidth.Lower predicted ratings may lead to higher video quality settings.

7)Output: Adapted Video Quality.

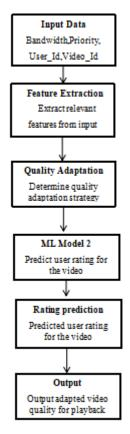


Fig-3 Block Diagram for ML Modal for user rating

5.IMPLEMENTATION

This project aims to elevate the quality of educational videos through the application of machine learning methodologies,

thereby enriching students' learning experiences with superior content. By employing these techniques, we aspire to ensure equitable access to high-quality educational videos, catering to diverse student needs, including those with visual impairments or learning difficulties. This endeavor also encompasses a pragmatic evaluation of the feasibility and implementation aspects inherent in deploying video quality enhancement solutions within the dynamic landscape of the education sector.

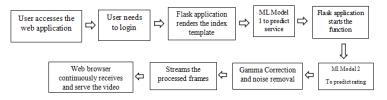


Fig-4 Workflow of Proposed Model

The Web Application: When a user accesses the web application, the process begins with the user opening their web browser and entering the URL of the application or clicking on a link that leads to it. The browser then sends a request to the Domain Name System (DNS) to convert the domain name in the URL into an IP address of the web server hosting the application. With the obtained IP address, the browser sends an HTTP (Hypertext Transfer Protocol) request to the web server, which receives and processes the request to identify the specific web application requested based on the URL.

Flask Application: Flask is a web framework in Python that allows us to create web applications easily. It handles HTTP requests and responses, making it ideal for serving web pages and streaming content, such as video frames.OpenCV: OpenCV is an open-source computer vision and machine learning software library. It is widely used for various tasks, including image and video processing.Video Capture using OpenCV: To read frames from a video file, OpenCV provides the VideoCapture class. This class allows us to open a video file and read individual frames one by one.

Streaming Video: When serving video content over the web, we use streaming to avoid loading the entire video into memory before showing it to the user. Instead, we send video frames to the user in small chunks, allowing smooth playback without buffering delays.

Flask Endpoint for Video Stream: In a Flask application, define routes that handle specific HTTP requests. We create a Flask endpoint that generates frames from the video file and sends them as a stream to the client.

ML Model 1: This model is used when the multiple users access the video at a time with different bandwidth and different device in that case there is confussion to serve the video content this leads to network traffic to overcome this issue the model is used to predict for whom needs to serve the content first.

Streams the Video: Video Capture and Processing: Use OpenCV's VideoCapture class to open the video file and read frames one by one. For each frame, apply the debluring



SIIF Rating: 8.176

ISSN: 2582-3930

technique to enhance, annotate, or analyze the frame's content.Streaming the Processed Frames: Set up a Flask endpoint to stream the processed frames to the user. Use the Flask Response object to send the processed frames as a stream with the MIME type "multipart/x-mixed-replace."

ML Model 2: This model is used to predict the user rating for the video based on the predicted rating the video quality will enhance and serve to the user.

Real-Time Optimization: Optimize the processing tasks to achieve real-time performance. Depending on the complexity of the processing, consider using multi-threading.

User side Rendering: On the user-side, use JavaScript to render the received frames and display the video stream in a web browser.

User Receives Frames Continuously: The user's browser receives the frames one by one as they are sent by the server. It decodes each frame and updates the displayed image on the web page. This continuous update gives the impression of video playback in real-time or near-real-time.

Feed back: After user compliting the video streaming user gives the feedback of the video quality or streaming experince this will give it as a input to the ML Model 2 for more enhancement.

6. RESULTS AND DISCUSSION

In response to the evolving challenges of maintaining highquality video content in the domain of online education, a pioneering approach was developed to address these complexities. This section presents the proposed approach that leverages machine learning techniques to enhance video quality within e-learning environments. Following the conceptualization and comprehensive evaluation was conducted to assess its performance and effectiveness.



Fig-5 User Interface page

User interface page which Navigating Video Selection and Playback. The user interface page is the central hub that empowers users to explore and engage with a diverse array of videos.

Machine Learning Model 1: Intelligent Video Allocation The first model is dedicated to tackling the intricate task of video allocation. It employs ML algorithm to determine the order in which users are served based on dynamic factors such as network bandwidth and user preferences.



Fig-6 ML Model for allocation

Seamless Video Playback: Upon selecting a video of interest, user interface seamlessly transitions into the the videoplaybackmode.



Fig -7 Seamless Video Playback

Machine Learning Model 2: Automated Video Quality Enhancement. The second model focuses on a critical aspect of video content-quality enhancement. Leveraging the power of machine learning, this model predicts video ratings and identifies instances where enhancements in video quality are warranted. Utilizing a Linear Regression approach, the model assesses features such as Video ID, Priority, Bandwidth, and User ID to predict ratings. This predictive capability empowers content providers to automatically enhance video quality where necessary, delivering a refined viewing experience.

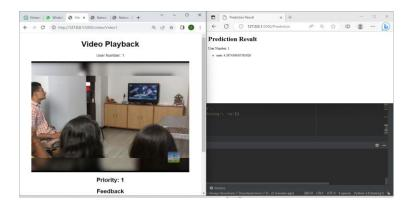


Fig -8 ML model to Predict rating

A New Era of Viewing the Enhanced video streaming signifies a revolution in the way content is delivered and consumed. By merging cutting-edge technology with artistic creativity, this concept aims to transport viewers to a domain where every pixel, every second, and every emotion is



ISSN: 2582-3930

meticulously crafted to create an unforgettable and transformative experience. Enhanced video streaming is more than just watching; it's an odyssey of visual delight and emotional resonance, shaping the future of entertainment and communication.



Fig -9 Comparison between enhanced video with original video

The Result: A Personalized and Engaging Viewing Experience. The amalgamation of these models culminates in a comprehensive strategy that not only adapts video content to individual users but also optimizes video quality according to their preferences. This approach ensures that users receive content most relevant to them, all the while enjoying the highest video quality possible. Ultimately, this project fosters a deeper connection between viewers and the content they consume, resulting in a more immersive, engaging, and gratifying viewing experience.

7. CONCLUSIONS

In conclusion, video quality enhancement using machine learning techniques holds great potential in revolutionizing the education sector. By addressing the challenges associated with video quality, such as low resolution, compression artifacts, noise, and other distortions, educators can provide students enhanced learning experiences, with improved comprehension, and increased accessibility to educational content Through the integration of advanced machine learning algorithms, such as image super-resolution, denoising, deblurring, and artifact removal techniques, video quality can be significantly improved. The application of video quality enhancement techniques in the education sector offers numerous benefits High-quality videos can enhance visual clarity, reduce distractions, and improve the overall understanding of educational content. The integration of machine learning in decision-making facilitates the intelligent allocation of network resources, adapting resource distribution in response to live bandwidth availability and user requirements. This dynamic approach to resource allocation mitigates network congestion, guaranteeing seamless content delivery and an enhanced user experience.

REFERENCES

[1] D. Luo, M. Ye, S. Li, C. Zhu and X. Li, "Spatio-Temporal Detail Information Retrieval for Compressed Video Quality Enhancement,"inIEEETransactionsonMultimedia,2022,doi:10 .1109/TMM.2022. 3214775.

[2] A. Lekharu, K. Y. Moulii, A. Sur and A. Sarkar, "Deep Learning based Prediction Model for Adaptive Video Streaming,"2020International Conference on COMmunication Systems & NETworkS (COMSNETS), Bengaluru, India, 2020, pp. 152-159, doi:10.1109/COMSNETS48256.2020.902738 3.

[3] R. Ul Mustafa, D. Moura and C. E.Rothenberg, "Machine Learning Approach to Estimate Video QoE of Encrypted DASH Traffic in 5G Networks," 2021 IEEE Statistical Signal Processing Workshop (SSP), Rio de Janeiro, Brazil, 2021, pp. 586-589, doi: 10.1109/SSP49050.2021.9513804.

[4] Rozenwald MB, Galitsyna AA, Sapunov GV, Khrameeva EE, Gelfand MS. A machine learning framework for the prediction of chromatin folding in Drosophila using epigenetic features. PeerJ Comput Sci. 2020;6:307.

[5] International Journal of Innovative Computing, Information and Control ICIC International) c 2018 ISSN 1349-4198 Volume 14, Number 5, October 2018.

[6] Duin Baek, Mallesham Dasari, Samir R. Das, and Jihoon Ryoo[†] Stony BrookUniversity, SUNYKorea{dback, mdasari, sa mir,jiryoo}@cs.stonybrook.edu.

[7] Antonio J. G. Busson, Paulo R. C.Mendes, Daniel de S. Moraes, Alvaro M. da Veiga, Alan L. V. Guedes, and Sergio ColcherTeleMidia Lab Department of InformaticsPontififical Catholic University of Rio de Janeiro {busson, daniel, paulo.mendes,alvaro,alan } @telemidia.puc-rio.br, colcher@inf.puc-rio.

[8] Maria Torres Vega, Member, IEEE, Cristian Perra, Senior Member, IEEE, Filip De Turck, Senior Member, IEEE, and Antonio Liotta, Senior Member, IEEE.

[9] Oren Rippel, Sanjay Nair, Carissa Lew, Steve Branson, Alexander G. Anderson, Lubomir Bourdev WaveOne, Inc. {oren, sanjay, carissa, steve, alex, lubomir}@wave.

[10] MM '21: Proceedings of the 29th ACM International Conference on MultimediaOctober 2021Pages 1221-1229https://doi.org/10.1145/3474085.3475 683.

[11] C. T. Nguyen et al., "A Comprehensive Survey of Enabling and Emerging Technologies for Social Distancing-Part I: Fundamentals and Enabling Technologies," in IEEE 153479-153507, Access, vol. 8, pp. 2020, doi: 10.1109/ACCESS.2020.3018140.

[12] H. Liu and G. Li, "Overlapping Community Detection Method Based on Network Representation Learning and Density Peaks," in IEEE Access, vol. 8, pp. 226506-226514, 2020, doi: 10.1109/ACCESS.2020.3041472.

[13] L. Bertoni, S. Kreiss and A. Alahi, "Perceiving Humans: From Monocular 3D Localization to Social Distancing,"



in IEEE Transactions on Intelligent Transportation Systems, vol. 23, no. 7, pp. 7401-7418, July 2022, doi: 10.1109/TITS.2021.3069376.

[14] M. Cristani, A. D. Bue, V. Murino, F. Setti and A. Vinciarelli, "The Visual Social Distancing Problem," in IEEE Access, vol. 8, pp. 126876-126886, 2020, doi: 10.1109/ACCESS.2020.3008370.

[15] Z. Chen et al., "Autonomous Social Distancing in Urban Environments Using a Quadruped Robot," in IEEE Access, vol.9,pp.83928403,2021,doi:10.1109/ACCESS.2021.3049426.