

LIVER FAILURE PREDICTION USING MACHINE LEARNING APPROACH

Dr.D. Pramodh Krishna

Professor, Department of Computer Science and Engineering,

Narayana Engineering College, Gudur.

G. L. V. S. Likhitha , M. Susmitha , M. Latha Madhuri , D. Jayasri

UG Student, Department of Computer Science and Engineering,

Narayana Engineering College, Gudur.

Abstract – The occupation of liver is to channel blood that goes through the body, changing over prescriptions and enhancements held through the gastrointestinal framework into arranged to-use manufactured substances. The huge abilities like wiping out harms and other substance aftereffects from the blood is performed by liver and setting them up for release. Liver dissatisfaction that beginnings in the cells of liver. Nowadays AI is applied to clinical consideration system where there is a chance of early assumption for diseases. The essential conviction of Artificial understanding is data. To build a Machine Learning model dataset is accumulated. Pre-dealing with techniques are applied and completed. The data is imagined for better understanding of the features and considering that a gathering model is worked by using AI computation and assessment of estimations are finished taking into account their show estimations, for instance, precision, F1 score survey, etc. The proposed system is to create an AI model considering the previous data of liver frustration like the features and target section is recognized first using our space data associated with clinical benefits. Then, dataset is seen for better perception of features. The computation is applied on the pre-arranged data to get better perception of the features and a request model is created considering their learning and execution is assessed using their display estimations. Finally gives the outcome as what is the period of the live disillusionment and the kind of the liver ailment.

Keywords – Liver Disease prediction, Machine learning, SVM, Naïve Bayes.

I. INTRODUCTION

Nowadays Liver Disease is the fundamental wellspring of the overall downfall. Liver is the magnificent member in body and executes different abilities associated with conveying basic proteins, carbs processing, and detoxification of waste. Sicknesses that may be affecting the liver integrate hepatitis, oily liver, kicking the bucket, exhaustion, jaundice. This contamination is achieved by an assortment of parts that impacts the liver. For example, weight, an unseen hepatitis pollution, and alcohol misuse. Liver sickness impacts a colossal number of everyone and recognizing at a basic stage is major for better dealing with. So there is areas of strength for a for a useful, definite, and valuable framework to expect the consequence of liver sickness. It will be indispensable for avoiding any and all risks and fitting treatment. Expecting the sickness in Early stage is a big deal to save various human life. Estimate ought to be conceivable by using AI method. Liver is the inside organ of the human body. It expects a important part in move of blood all through our body. Different liver disorders are match by jaundice achieved by extended levels of bilirubin in body. Bilirubin is the delayed consequence of destruction of hemoglobin of dead red platelets which are commonly taken out by the liver and released through bile. In liver hepatitis, disturbance of the liver, is achieved by different contaminations, yet

furthermore a couple of noxious substances, resistant framework diseases and obtained conditions.

The levels of the most manufactured substances in our blood are coordinated by the liver. Helps in absorption of the alcohol, sedates and destroys the harmful substances. Liver can be polluted by parasites, diseases and finishing alcohol, which cause disturbance and diminish its ability . It might conceivably stay aware of the standard capacity, regardless, when a piece of it is hurt. In any case, it is basic to recognize the liver disease earlywhich can grow in the patient body . Ace specialists are normal for various evaluation tests to perceiving the liver ailment, yet it can't ensure the right assurance.

II. LITERATURE REVIEW

Jackins et al,[1] has proposed the chance of disease figure. Man-made mental capacity has been utilized with Naive Bayes depiction and irregular woods course of action assessment to sort different affliction datasets like liver infection, and risky improvement to check whether the patient is impacted by that illness. A show evaluation of the information for the two still hanging out there and looked at. Vijayarani S et al, [2] has shown the prudent evaluation of liver issue utilizing different solicitation calculations. In this review, we have used Naïve Bayes and Support Vector Machine (SVM) calculations for suspicion. These calculations were studied considering

execution restricts that unite gathering accuracy measures and execution time measures.

Shambel Kefelegn et al, [3] has predicts and explores liver difficulty to convey better execution accuracy by looking at changed information mining plan assessments like Naïve Bayes, Support vector machine calculation. K-overlay cross-support used to information assigning considering test set. This test set is utilized to examine the model and arranging set used to set up the model.

Golmei Shaheamlung et al, [4] has proposed a Machine Learning model to look at Chronic liver sickness by putting in a blend of three classifiers, Logistic lose the faith, Random woodland, and KNN assessment. The overall level of liver problem passings is 3.5% on the planet.

Nazmun Nahar, Ferdous Ara [5], [6] This appraisal work investigates the early figure of liver hardship utilizing different choice tree frameworks. The liver sickness data which is selected for this study is including properties like bilirubin, direct bilirubin, age, bearing, complete proteins, egg whites and globulin degree. The fundamental avocation behind this work is to gain proficiency with the demonstration of different choice tree methodologies and look at their show.

Rakhi Ray [7] the delayed consequences are open prior to something happens to somebody like stroke. Expecting the optional impacts are known, anybody can stay away from any pointless gamble, and the

unforeseen bet of serious impact can be confined or endeavor to can be stayed away from. Since there are tremendous extent of information related with the clinical frameworks, an effective philosophy to find the proper information from the instructive assortment is required. Information mining is one the most proper arrangements subsequently.

Vinayak Singh; Mahendra Kumar Gourisaria; Himansu Das [8] objective of this paper is for the affirmation of liver infection at awesome entryway and supporting the prepared experts and drawing in the rising number of cases. In this paper, we did different AI techniques like decided apostatize, KNN, XG-Boost, SVM, Gaussian NB, Random backwoods region, Decision tree, Gradient Boosting, CatBoost, AdaBoost, and LightGBM on picked highlights from the dataset for expecting liver disorder and it was tracked down that Random Forest performed best among all the methodology and acquired high accuracy and performed wonderfully in every metric assessment.

Over-fitting of single choice tree issue is overwhelmed by applying the Random backwoods region assessment [5]. Unpredictable woods assessment equips better figure accuracy separated and the Naïve Bayes calculation. Also, it has been applied not very many model test information of the three diseases to those portrayed models to show whether the patient information in model test are experiencing that difficulty or not [6],[10]. Each layer

has a couple neurons, and the neuron in a singular layer are connected with the neurons in the nearby layer with its own association loads.

[11]. SVM is the supervised learning model, which can perform well even with the more unassuming information tests

[12]. For the future, the execution of the gathering calculation is performed with blend classifier method for division of information.

III. PROPOSED WORK

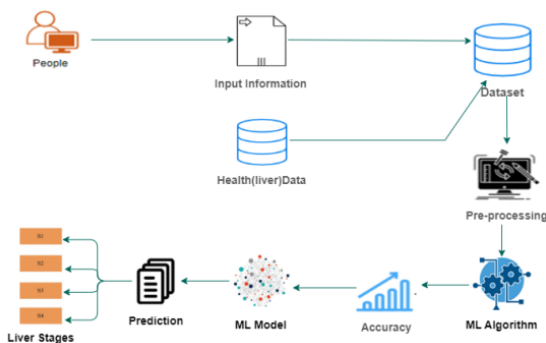


Fig. 1: Architecture

The various stages and cycle of the framework is portrayed in the above figure. At first the information gathered was exposed to the preprocessing strategy. The crude information is then separated to eliminate the invalid qualities. The handled information is then exposed to the arrangement model. Irregular woodland is utilized as the order model and exactness is the fundamental boundary that is considered for the effectiveness of the calculation lastly arranges are investigated.

Data Collection

The dataset is gathered from the Kaggle site. The dataset contains information of the patient follows:

Status, Sex, Ascites, Hepatomegaly, Spiders, Edema, Bilirubin, Cholesterol, Albumin, Copper, Platelets, Alk_Phos, SGOT, Prothrombin, Stage, Tryglicerides, Drug, Age.

Data Preprocessing

Pre-handling alludes to the change applied to the information prior to taking care of it to the calculation. Information Pre-handling is a procedure, which changes over the simple information into a spotless informational index. All in all, at whatever point the information is accumulated from various sources it is gathered in primitive organization which is not possible for examining. To accomplish improved results from the applied model in Machine Learning technique, the information must be in a legitimate way. Some predefined Machine Learning models like Random Forest calculation needs data in a predetermined organization since it doesn't uphold invalid qualities. Hence, to execute irregular timberland calculation invalid qualities from the first crude dataset must be made due. Furthermore, another perspective is that informational index must be designed such that more than one Machine Learning calculations are executed in dataset.

Data Analysis of Visualization

Data visualization is an important skill in machine learning. Statistics verily focus on quantitative descriptions and estimations of data. Information

perception gives a significant set-up of devices for getting a subjective comprehension of the dataset. This can be helpful when exploring and getting to know a dataset and can help with identifying dishonest data, outliers, patterns and many more. With a domain knowledge, data visualization can be used to demonstrate key relationships in plotting and charts that are more innate and stakeholders than measures of association or significance.

Creating A Machine Learning Model

This module initiates the process of model building and testing. It is vital to look at the exhibition of various different AI calculations reliably and it will find to make a test bridge to analyze numerous different calculations in Python with scikit-learn. It can involve this test saddle as a layout on own AI issues and add more and various calculations to look at. Each model will have different performance characteristics[7][8].

Using resampling techniques like cross approval, gives a measure for how exact each model might be on concealed information. It should have the choice to utilize these appraisals to pick a couple of best models from the set-up of models made[9][10]. When have a new dataset, it is smart to picture the information involving various methods to check out at the information according to alternate points of view. A similar thought applies to show choice.

Deployment Using Flask

Flask is a miniature web system written in Python. It is designated a smaller than expected structure since it doesn't require explicit instruments or libraries for sending. It has no information base meeting layer, structure underwriting, or whatever various parts where prior unapproachable libraries give run of the mill limits. In any case, Flask maintains expansions that can add application features like they were completed in Flask itself.

Implementation Algorithms

Logistic Regression

It is a certain procedure utilized for isolating an edifying variety where there are something like one free factors that pick a result. The result is surveyed with a dichotomous variable (where there are just two likely results). The objective of decided break faith is to track down the best fitting model to portray the relationship between the dichotomous quality of interest (subordinate variable = reaction or result variable) and a ton of free (marker or predictable) factors. Decided break faith is a machine learning demand calculation that used to predict the chance of a stable subordinate variable. In settled lose the confidence, the dependent variable is an identical variable contain data coded as 1 or 0.

Naïve Bayes

The Bayes Algorithm is one of the popular game plan AI estimations that helps with gathering the data considering the contingent probability values

computation. It executes the Bayes speculation for the estimation and used class levels tended to as part values of markers for portrayal. Guileless Bayes Algorithm is a speedy estimation for portrayal issues. This estimation is great for consistent assumption, multi-class gauge, proposition system, message request, and assessment examination use cases. Unsuspecting Bayes Algorithm can be developed using Gaussian, Multinomial and Bernoulli course. This computation is adaptable and easy to execute for a huge educational assortment.

Support Vector Machine

Given adeal of arranging models, each set to the side as having a spot with both of two portrayals, a SVM preparing calculation makes a model that dispatches new guides for one class , making it a non-probabilistic twofold direct classifier. The objective of applying SVMs is to find the best line in two angles or the best hyperplane in various perspectives to help us with disengaging our space into classes. The hyperplane (line) is cut out through the best time, i.e., the most outrageous distance between information of interest of the two classes.

Random Forest

Conflicting Forest is an outstanding AI evaluation that has a spot with the arranged learning system. It might be used for both Classification and Regression issues in ML. It relies on pack understanding, which is a course of joining various classifiers to manage an extraordinary issue and to deal with the introduction

of the model. Instead of relying on one decision tree, the unusual woods considering the estimate from each tree and taking the larger part votes of notions, and predicts the last outcome. The unmistakable number of trees in the forest prompts higher precision and thwarts the issue of overfitting.

IV. RESULTS

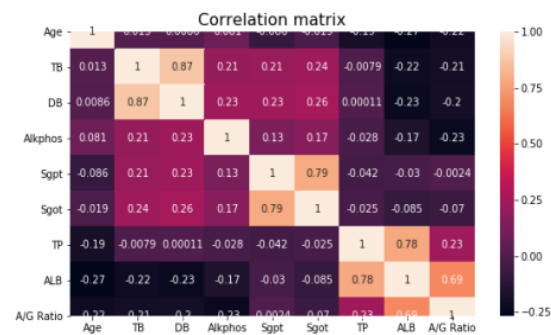


Fig. 2: The legend colors show the correlation coefficients

In the above figure, we truly take a gander at association of changed features in the dataset. In this cycle we perceive the circumstances among features and take out conditions for gainfully train the model.

	Prediction_of_Disease	Prediction_of_Healthy
is_Liver_Disease	141	0
No_Liver_Disease	0	34

Fig. 3: Confusion matrix

In the above figure, we construct confusion matrix in which we identify the true predictions and false predictions.

Accuracy calculation

The prediction accuracy is calculated using the formula.

$$\text{Accuracy} = (\text{AP} + \text{AN}) / (\text{M} + \text{N})$$

where, $\text{M} = \text{AP} + \text{AN}$ and $\text{N} = \text{ALP} + \text{AN}$.

Or $\text{AP} + \text{AN}$ (TOTAL).

Precision (positive predictive value)

Precision is a classification technique which is used to find items that are incorrectly labeled. The best accuracy is 1.0, while the most poor one is 0.0.

Review Sensitivity (SN) is determined utilizing the quantity of right sure pre-word usage esteem partitioned by the absolute number of positive expectations. It is likewise called as review (REC) or genuine positive rate (TPR). The best worth is 1.0 and the most awful worth is 0.0.

F1-score

F1-score is a weighted average of recall and calculated precision value.

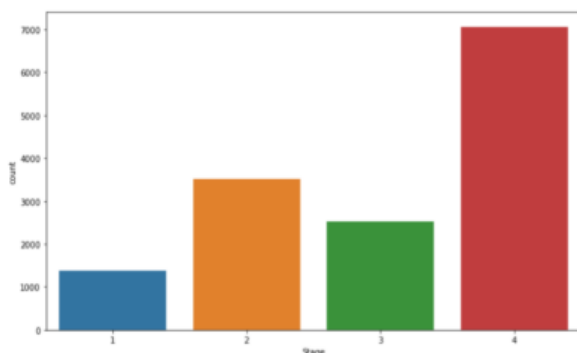


Fig. 4: Liver Stage Analysis

In the above diagram, shows different stages of liver analysis.

V. CONCLUSION

Illnesses connected with liver and heart are turning out to be increasingly more typical with time. With persistent mechanical headways, these are simply going to increment later on. Despite the fact that individuals are turning out to be more aware of wellbeing these days and are joining yoga classes, dance classes, still the inactive way of life and extravagances that are ceaselessly being presented and improved, the issue is going to keep going long. Thus, in such a situation, this application will be very useful to the general public. The utilization of Machine Learning calculation empowered the early location of liver sickness. With the dataset utilized for this venture, gives 100 % precision for Random Forest model, and however it very well may be hard to get such exactnesses with extremely enormous datasets. This application can assist with finding the Stages of Liver infection in light of the patient wellbeing.

REFERENCES

- [1] Jackins, V., Vimal, S., Kaliappan, M., Mi Young Lee. 'AI-based smart prediction of clinical disease using random forest classifier and Naive Bayes', J Supercomput 77, pp. 5198–5219. Springer, Singapore, 2021.
- [2] Dr. S. Vijayarani, Mr.S.Dhayanand, 'Liver Disease Prediction using SVM and Naïve Bayes Algorithms', International Journal of

- Science, Engineering and Technology Research (IJSETR), Vol. 4, No.4 pp. 816-820, 2015.
- [3] Kefelegn, Shmbel & Kamat, Pooja, 'Prediction and analysis of liver disorder diseases by using data mining technique: Survey', International Journal of Pure and Applied Mathematics. 118. Pp.765-770, 2018.
- [4] Harshpreet Kaur, Golmei Shaheamlung, 'The Diagnosis of Chronic Liver Disease using Machine Learning Techniques', IT in industry, Vol. 9, No.2, pp. 554-565, 2021.
- [5] Nazmun Nahar, Ferdous Ara, 'Liver Disease Prediction using different decision tree techniques', International Journal of Data Mining & Knowledge Management Process (IJDMP), Vol. 8, No.2, pp. 1-9, 2018.
- [6] Tapas Ranjan Baitharu, Subhendu Kumar Pani, 'Analysis of Data Mining Techniques For Healthcare Decision Support System Using Liver Disorder Dataset', International Conference on Computational Modeling and Security, India, pp. 862-870, 2016.
- [7] V. Sucharita, S. Jyothi, P.V. Rao, "Comparison of machine learning algorithms for classification of Penaeid prawn species 2016 3rd International Conference on Computing for sustainable global development pages, 1610-1613.
- [8]. S. Jyothi, V. Sucharita, D.M. Mamatha " Survey on Computer Vision and Image Analysis based Techniques in Aquaculture", CIIT International Journal of Digital Image Processing, 2013
- [9] V. Sucharita, S. Jyothi, D.M. Mamatha A Comparative Study on Various Edge Detection Techniques used for the Identification of Penaeid Prawn Species, International Journal of Computer Applications (0975 – 8887) Volume 78 – No.6, September 2013
- [10] Sucharita, V., Venkateswara Rao, P., Bhattacharyya, D., Kim, T.-H. Classification of penaeid prawn species using radial basis probabilistic neural networks and support vector machines International Journal of Bio-Science and Bio-Technology, 2016, 8(1), pp. 255–262
- prediction of cancer using ANFIS. In: IEEE Computing and Communicating Technologies, 2014, pp 188–190
- [11] Robinson YH, Vimal S, Khari M, Hernández FCL, Crespo RG (2020) Tree-based convolutional neural networks for object classification in segmented satellite images. Int J High Perform Comput Appl. <https://doi.org/10.1177/1094342020945026>