# Lost and Found Web Application for College Students

Rhythm Choudhary<sup>1</sup>, Sarthak Garg<sup>2</sup>

<sup>1</sup>Assistant Professor, Maharaja Surajmal Institute, New Delhi, India <sup>2</sup>Student, Maharaja Surajmal Institute, New Delhi, India <sup>1</sup>rhythmchoudhary@msijanakpuri.com <sup>2</sup> sarthakgarg1122@gmail.com

#### **Abstract:**

**Introduction:** Managing lost and found items effectively is crucial for organizational efficiency and user satisfaction. Traditional methods often lack organization and accessibility, necessitating a modern solution that leverages contemporary web technologies.

**Objective:** This study aims to develop a feature-rich online application for streamlined management of lost and found items. Key objectives include implementing robust item management functionalities, ensuring secure user authentication, and providing a user-friendly interface for efficient communication and item recovery.

**Methodology:** The project utilized a combination of technologies including XAMPP for local server setup, HTML, PHP, MySQL for database management, CSS for styling, JavaScript and jQuery for interactivity, and Bootstrap framework for responsive design. Development involved iterative refinement based on usability testing and feedback from users to enhance functionality and user experience.

**Results:** The developed web application offers comprehensive item management capabilities such as adding, listing, editing, and removing items, supported by a dashboard for activity tracking and notifications. User authentication ensures secure access, while messaging features facilitate efficient communication. Evaluation through user testing demonstrated improved accessibility and efficiency in the management and recovery of lost items.

Conclusion: The Lost and Found Web Application provides a reliable, efficient, and user-friendly solution for managing lost items across various environments. By leveraging modern web technologies and rigorous testing methodologies, the application enhances organizational efficiency and user satisfaction. Future enhancements could include further scalability and integration with advanced technologies to meet evolving needs and challenges in lost item management.

Keywords: XAMPP, CSS, PHP, MySQL, ¡Query, Bootstrap, Lost and Found Web Application

# 1. INTRODUCTION

Lost item management is a persistent challenge encountered across diverse sectors, spanning public spaces, educational institutions, and corporate environments. Traditional approaches to handling lost items frequently fall short, resulting in inefficiencies that prolong the retrieval process, escalate operational expenses, and ultimately diminish user satisfaction. This complexity is compounded by the sheer diversity and volume of lost items, necessitating effective systems to facilitate timely and precise communication among stakeholders. In addition to administrative features for managing categories, users, and messages, administrators will have access to a user-friendly dashboard that offers insights into recent actions. Page management tools will also be available for altering important content pages. An easy-to-use public interface that makes it possible for users to browse, report lost things, and submit found items for inspection will be beneficial. In order to improve the overall user

ISSN: 2582-3930

experience and meet the needs of administrators and users in a variety of operational scenarios, the application places a high priority on usability and accessibility. The finished product is a web interface that assists college students in finding misplaced objects on campus. Students can post information about lost and discovered things via the web portal. The distinct user interfaces for lost and found objects are among the web interface's primary characteristics. The client side server is connected to a MySQL database.

#### 1.1 Recognition of the need for Modern Solutions

In response to these challenges, there is a growing recognition of the need for modern, technology-driven solutions that can streamline lost item management processes and improve retrieval rates [1]. Leveraging advancements in web technologies, data management, and user interface design, a comprehensive lost and found web application has been developed to address these pressing needs.

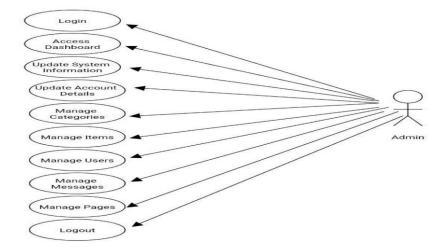


Figure 1: Home Page of Lost and Found Web Application

#### 1.2 Deep Dive into the Lost and Found Web App

This paper aims to provide a detailed exploration of the design and development of this sophisticated web application, offering insights into its architecture, functionalities, and technological underpinnings [2]. By examining the various components and features of the application, as well as its potential implications for lost item management practices, this paper seeks to demonstrate the transformative potential of technology in addressing real world logistical challenges.

# 1.2.1 Use Case Diagrams



**Fig 2:** Admin Use Case Diagram

Admins in the Lost and Found Web Application manage critical aspects as shown in figure 2 to ensure efficient item management and user interaction. Admin oversee categories, items, users, messages, and content pages through a centralized dashboard. Admins can add, view, update, and delete categories and items, ensuring accurate categorization and information integrity. They also handle user management tasks, including adding users, updating details, and managing messages for effective communication. Admins play a pivotal role in maintaining the application's functionality and data integrity, ensuring a seamless experience for all users.

SIIF Rating: 8.448

ISSN: 2582-3930

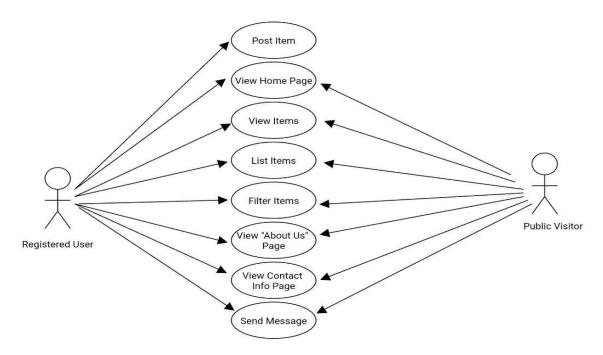


Fig 3: User Interaction Use Case Diagram

Volume: 08 Issue: 10 | Oct - 2024

In the Lost and Found Web Application, both registered users and public visitors work together to reunite lost items with their owners. Registered users post found items for approval, ensuring accurate database entries as shown in figure 3. Users and visitors can access detailed item listings and filter results by categories like keys or watches, facilitating efficient item identification. This collaborative effort promotes community engagement and supports the application's mission of restoring lost items to their rightful owners.

#### 1.3 Comprehensive Analysis of Application Design and Components

Through a comprehensive analysis of the application's design principles and implementation strategies, this study aims to contribute to the ongoing discourse on the role of technology in enhancing operational efficiency, improving user experience, and fostering collaboration in lost item management processes. In the subsequent sections, we will delve into the intricacies of the system architecture, security features, dashboard interface, category and item management functionalities, user management tools, message handling mechanisms, public interface design, and the technological underpinnings that enable the seamless operation of the lost and found web application.

#### 1.4 Benefits and Challenges of Lost and Found Web Application

Implementing a Lost and Found Web Application brings numerous benefits and challenges that impact its effectiveness in managing lost items [3]. This section examines the key advantages and disadvantages of such an application, shedding light on its potential to streamline operations while addressing potential hurdles.

Advantages:

- **Efficient Item Management:** Centralized management of items, categories, and user interactions enhances organizational efficiency.
- **Enhanced User Experience:** Intuitive interfaces and features like categorized lists and detailed item views improve user satisfaction and engagement.
- **Community Engagement:** Public posting of found items encourages community involvement, increasing the chances of reuniting items with their owners.
- Scalability and Flexibility: Built with robust technologies, the application supports scalability and adaptation to evolving needs and technological advancements.
- **Improved Communication:** Features like messaging and contact information pages facilitate direct and effective communication between users.

#### Disadvantages:

- **Complex Administration:** Managing multiple features such as categories, items, and users may lead to administrative complexity and potential errors.
- Learning Curve: Users unfamiliar with the interface or technology stack may require time to adapt, impacting initial usability.
- **Maintenance Requirements:** Regular updates and maintenance are essential to ensure security, performance, and compatibility with evolving technologies.
- **Privacy and Security Concerns:** Safeguarding user data and preventing unauthorized access require robust security measures.
- **Dependency on Internet Connectivity:** Reliance on internet access may limit usability in areas with poor or unreliable internet connections.

This analysis highlights the dual nature of implementing a Lost and Found Web Application, showcasing its potential to improve efficiency and user engagement while addressing challenges that need careful consideration and management.

#### 2. Security

### 2.1 Meticulously Designed Security

The security features of the lost and found web application are meticulously designed to ensure the confidentiality, integrity, and availability of data, as well as to protect against a wide range of security threats and vulnerabilities.

#### 2.2 Robust User Authentication Mechanisms

User authentication is a critical aspect of the security features, ensuring that only authorized individuals have access to the application's functionalities and sensitive data. The application implements robust authentication mechanisms, including username-password authentication.

#### 2.3 Enforcement of Strong Password Policies

Strong password policies, such as minimum length requirements and complexity rules, are enforced to mitigate the risk of unauthorized access through brute-force attacks or password guessing.

#### 2.4 Comprehensive Security Implementation

By implementing a robust security encompassing authentication mechanisms, authorization controls, data encryption, session management, security monitoring, and vulnerability management practices, the lost and found web application mitigates security risks and ensures the confidentiality, integrity, and availability of data, thereby fostering trust, confidence, and compliance with regulatory requirements.

#### 3. Dashboard Interface

#### 3.1 Dashboard Interface Overview

The dashboard interface of the lost and found web app acts as a central hub for users, offering real-time insights, notifications, and access to essential features. It's designed for usability and efficiency, providing a comprehensive overview of lost item activities for informed decision-making.

#### 3.2 Dynamic Data Visualization and Role-Based Access Controls

Dynamic data visualization techniques are used to display key metrics, trends, and insights related to lost item management, such as the number of reported items, items by category, and retrieval statistics. Role-based access controls tailor the dashboard to each user's role, responsibilities, and permissions within the application. This ensures that users see relevant information and functionalities based on their access levels. Personalization options allow users to customize their dashboard layouts, widgets, and preferences.

#### 3.3 Mobile Responsiveness and Accessibility

The dashboard is designed with mobile responsiveness and accessibility in mind, ensuring seamless interaction across devices. Responsive design principles and touch-friendly interfaces optimize user experience, allowing users to access critical information and perform tasks on the go.

#### 3.4 Real-Time Updates and Collaboration

The dashboard keeps users informed with real-time updates and notifications on lost item activities. It also fosters collaboration through messaging features, enabling seamless communication within the application. This centralized hub empowers users to efficiently monitor and manage lost item incidents, enhancing operational efficiency and user satisfaction.

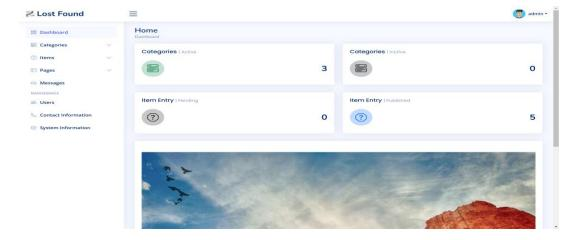


Figure 4: Dashboard Interface for Lost and Found Web Application

ISSN: 2582-3930

#### 4. **Category and Item Management**

#### 4.1 Effective Category and Item Management Overview

Effective categorization and management of lost items are crucial for the lost and found web app's functionality, enabling users to organize and retrieve items efficiently. This module offers features for creating, listing, updating, and removing lost items, ensuring streamlined processes and optimal resource usage.

#### 4.2 Hierarchical Category Structure and User-Reported Lost Items

Admins can create and manage a hierarchical category structure to classify lost items effectively, defining parent and child categories and customizing properties to fit organizational needs. Users report lost items via a detailed registration form, providing item descriptions, categories, locations, loss dates, and contact details. The form features user-friendly interfaces, validation checks, and error handling to ensure data accuracy and completeness. Submitted items are automatically listed for viewing and management.

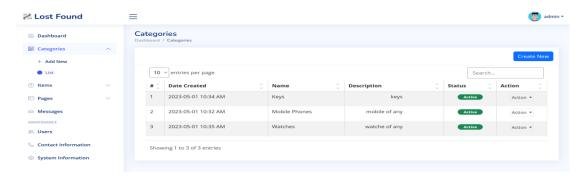


Figure 5: Category Management Interface for Lost and Found Web Application

### 4.3 Access, Update, and Search Functionality

Users access detailed information about reported items, including descriptions, categories, statuses, locations, loss dates, and contact info. They can update details like status changes or retrieval updates through intuitive interfaces, with real-time updates and notifications keeping stakeholders informed. Robust search and filtering enable quick location of specific lost items based on various criteria such as descriptions, categories, locations, or loss dates.

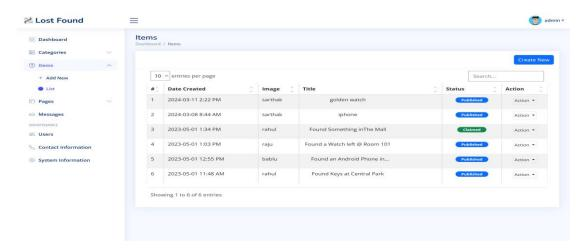


Figure 6: Item Management Interface for Lost and Found Web Application

© 2024, IJSREM DOI: 10.55041/IJSREM37749 | www.ijsrem.com Page 6

Volume: 08 Issue: 10 | Oct - 2024

ISSN: 2582-3930

This streamlines matching found items with reported lost items, facilitating timely retrieval. Admins review found items, compare them, and communicate with owners for retrieval. Upon successful retrieval or resolution, admins can remove or archive items, maintaining database integrity and ensuring a seamless item management process. With comprehensive category and item management functionalities, the lost and found web app empowers users to streamline reporting, classification, tracking, and retrieval processes. Intuitive interfaces, robust search, and automated workflows enhance collaboration and communication among stakeholders, improving efficiency and effectiveness [4].

# 5. User Management

#### 5.1 Role-Based Access Control (RBAC) and User Profile Management

RBAC assigns roles and permissions according to organizational hierarchy. Administrators can customize permissions for roles like administrator, moderator, and regular user, restricting access to authorized personnel. Users can update personal information, contact details, and preferences. Profile management interfaces allow modifications like password changes and email updates, with validation and logging for data integrity.

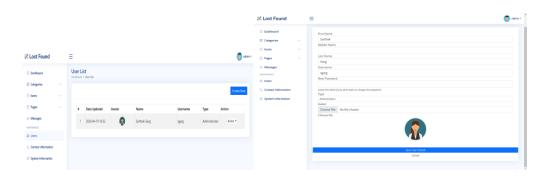


Figure 7: (a) User List Interface and (b) User Profile Management Interface

#### 5.2 User Directory, Listing and Deletion

Administrators access a user directory displaying registered users, roles, contact info, and activity logs. Filtering and sorting options facilitate efficient user management and communication. Administrators can delete accounts for inactivity, non-compliance, or termination. Deletion actions are logged for data integrity and regulatory compliance.

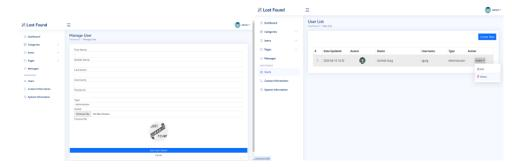


Figure 8: (a) User Directory and Listing Interface and (b) Account Deletion Interface

ISSN: 2582-3930

# 5.3 Ensuring Secure Access and Efficient Administration

By implementing robust user management functionalities, the lost and found web app ensures secure access, streamlined collaboration, and efficient administration of user accounts. Role-based access controls, user profile management, activity monitoring, and account management tools empower administrators to maintain data confidentiality and foster a secure environment [5].

#### **6. Message Handling**

# 6.1 Message Handling Overview and Message Inbox Management

Efficient communication is vital for the lost and found web app, enabling seamless interaction between users and administrators. The message handling module streamlines information exchange and query resolution. Users can submit inquiries, provide additional details on lost or found items, and seek assistance [7,8]. Administrators manage incoming messages, respond promptly, and coordinate retrieval effectively. The module includes features like a centralized dashboard for administrators, message filtering, automated notifications, threaded conversations, and integration with other modules. Overall, it enhances user experience and contributes to successful item recovery.

Users are granted access to a centralized inbox seamlessly integrated into their dashboard interface. This feature empowers users to efficiently manage both incoming and outgoing messages related to lost and found items. Messages are intelligently organized chronologically, ensuring a clear and structured communication flow. Additionally, users benefit from sorting and filtering options within the messaging system, enhancing their ability to navigate through correspondence effectively and locate relevant information with ease.



Figure 9: (a) Message submission interface and (b) Message Inbox Management Interface

#### 6.2 Message Read Functionality

In addition to viewing message details and status within the interface, users have the capability to access read receipts, enabling them to track the recipients' engagement. This feature enhances communication transparency and accountability.

DOI: 10.55041/IJSREM37749 © 2024, IJSREM Page 8 | www.ijsrem.com



**SJIF Rating: 8.448** ISSN: 2582-3930

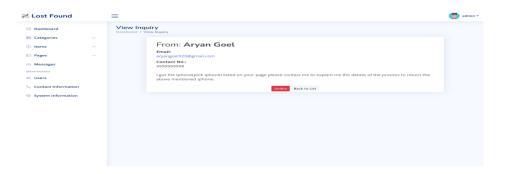


Figure 10: Message Read Interface for Lost and Found Web Application

#### 7. Public Interface

#### 7.1 Streamlined Item Management and Navigation

The public interface of the lost and found web app serves as a user-friendly gateway, facilitating effortless browsing and interaction with published lost and found items. Visitors can efficiently explore a curated collection of items, navigating categories and applying filters to streamline their search process. Whether searching by item type, location, or date of loss, the interface ensures a seamless and intuitive browsing experience.

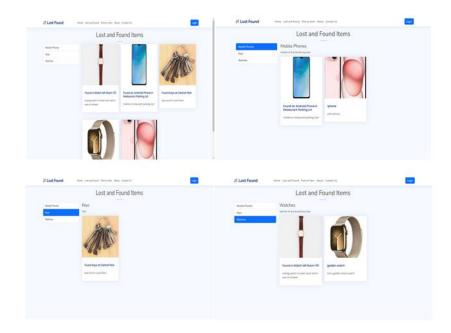


Figure 11: Public Interfaces Categories for Lost and Found Web Application

#### 7.2 Efficient Item Submission and Publication Workflow

Visitors are empowered to contribute to the lost and found ecosystem by submitting found items through dedicated forms. These submissions undergo meticulous review and approval by administrators to uphold accuracy and compliance standards. Once approved, items are promptly published to the public interface, complete with detailed descriptions and images. This streamlined workflow ensures that valuable lost items are promptly showcased to facilitate their recovery and reunification with their rightful owners.





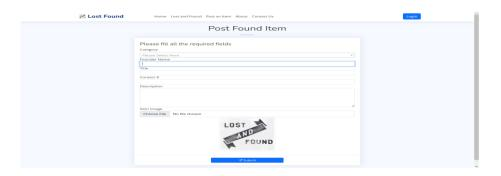


Figure 12: Item Submission Interface for Lost and Found Web Application

#### 7.3 Engagement and Supportive Resources for Community Collaboration

Beyond item browsing and submission, the public interface offers visitors access to informational pages and resources that enhance their engagement and support. Pages such as "About Us" provide context and guidance, while contact information facilitates direct communication with administrators for assistance. Additionally, interactive features like messaging foster community collaboration, enabling visitors to provide feedback and contribute to ongoing retrieval efforts. Combined with its accessibility and responsive design, the interface promotes transparency and accessibility, ultimately contributing to the success of item recovery and reunification endeavors.

# 8. Technological Underpinnings

#### 8.1 Technological Underpinnings Overview

The lost and found web app utilizes cutting-edge technologies to deliver a robust solution for item management and recovery [9]. From server setup to user interface design, each component ensures performance and reliability.

# 8.2 Server Setup and Coding Environment

The implementation begins with the establishment of a robust server setup using XAMPP, which provides a local development environment with Apache, MySQL, PHP, and Perl. This streamlined setup simplifies both initial configuration and ongoing maintenance. Alongside, developers utilize Visual Studio Code (VS Code), a lightweight yet feature-rich code editor, to streamline coding tasks across multiple languages including HTML, CSS, JavaScript, PHP, and SQL. This cohesive environment enhances developer productivity and facilitates efficient code management [6,10-15].



Figure 13: VS Code for Lost and Found Web Application

ISSN: 2582-3930

#### 8.3 Efficient Database Management & Styling and Interactivity and Responsive Design

MySQL serves as the backbone for data storage within the application, offering efficient handling of SQL queries, transactions, and indexing. This ensures reliable data management and retrieval, essential for the seamless functioning of the lost and found system. Meanwhile, CSS, complemented by Bootstrap frameworks, plays a pivotal role in crafting the user interface. Through its flexible and consistent styling capabilities, CSS ensures that the application boasts a visually appealing and responsive design, thereby enhancing user engagement and satisfaction [16-19].

JavaScript and jOuery are employed to introduce interactivity and enhance user experience. These client-side scripting technologies enable features such as enhanced user interactions and asynchronous data loading, contributing to improved usability and responsiveness. Furthermore, the application adopts a responsive design approach, leveraging media queries and scalable vector graphics (SVG) icons. This ensures optimal viewing and interaction experiences across a wide range of devices, maintaining visual clarity and consistency while accommodating varying screen sizes and resolutions [1, 20].

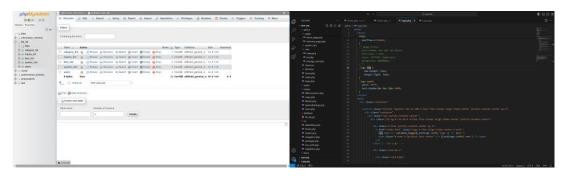


Figure 14: (a) phpMyAdmin Interface and (b) JavaScript and jQuery usage

#### 9. **Conclusion and Future Scope**

The Lost and Found Web Application developed for college students represents a significant advancement in campus item management. Designed to address the challenges associated with lost belongings, the web interface offers students a user-friendly platform to report and locate expansive items throughout the campus. By centralizing the process through separate UIs for lost and found items and integrating with a client-side database, the application enhances accessibility and efficiency in item recovery. This initiative not only aims to reduce stress caused by lost items but also promotes a more organized approach to handling belongings within the college community. An important advancement in lost item management has been made with the creation and implementation of the lost and found web application, which provides a reliable, effective, and user-friendly solution. The application enhances operational efficiency and user pleasure in a variety of situations by streamlining the reporting, classifying, and recovery of misplaced goods through the use of cutting-edge technologies and careful design. Critical factors including system architecture, security, and user experience have all been carefully taken into account during development, ensuring that the application will operate to the highest levels of dependability and performance. Its modular architecture makes future growth and easy integration possible, and its strict security protocols protect sensitive data from intrusions. The user-friendly layout and adaptable features of the application enable users to navigate with ease, efficiently report misplaced things, and work together with administrators. The system optimizes the retrieval process by prioritizing usability and responsiveness, which also improves accessibility and facilitates effective communication.

© 2024, IJSREM DOI: 10.55041/IJSREM37749 | www.ijsrem.com Page 11

ISSN: 2582-3930



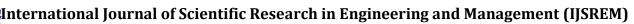
The web application for lost and found is expected to continue innovating and growing in the future. Future improvements might incorporate machine learning algorithms to automatically match items, improving retrieval speed and accuracy. By allowing users to identify items based on proximity and increasing the likelihood of a successful retrieval, geo-location based search functions have the potential to increase accessibility. By integrating with mobile apps, accessibility might be increased and users could quickly report and search for objects from their devices. Using GPS and push alerts, for example, could improve user interaction and speed up response times. Improved community participation via functions like social media integration and user forums would encourage user cooperation and possibly increase retrieval rates through pooled resources and teamwork. Investigating the use of blockchain technology for item tracking could improve data security and transparency, effectively resolving fraud and dispute resolution concerns. Adding gamification components could also encourage user involvement, increasing community involvement and resource accessibility. The lost and found online application continues to lead the way in lost item management by adopting these future trends. It is always changing to better serve user demands and facilitate retrieval operations in a variety of communities and sectors. By embracing these future directions, the Lost and Found Web Application has the potential to evolve into a comprehensive solution that not only meets the current needs of college but also sets a standard for efficient campus item management systems across educational institutions. Through ongoing innovation and adaptation to technological advancements, the application remains poised to make a lasting impact in enhancing operational efficiency and user satisfaction in managing lost items on campus.

#### 10. References

- [1] Leff, Avraham & Rayfield, James. (2001). Web-application development using the Model/View/Controller design pattern. Enterprise Distributed Object Computing Conference 2001 EDOC'01 ProceedingsFifth IEEE International. 2001. 118 127. 10.1109/EDOC.2001.950428.
- [2] Suchana, Khairunnahar & Alam, Syed Md & Meem, Anika & Turjo, Manoshi & Khan, Mohammad. (2021). Development of User-Friendly Web-Based Lost and Found System. Journal of Software Engineering and Applications. 14. 575-590. 10.4236/jsea.2021.1410034.
- [3] Alexandru Dan Caprita, Vasile Mazilescu, "Web-Based Distributed Database Systems", Economy Information I-4, 2005.

Database Systems", Economy Information I-4, 2005.

- [4] Rodney E. Peters, Richard Pak, Gregory D. Abowd, Arthur D. Fisk and Wendy A. Rogers, "Finding Lost Objects: Informing the Design of Ubiquitous Computing for the Home".
- [5] Kumar, Satendra & Bhatnagar, Divyang & Gahlot, Divyanshu & Gola, Bhoopendra & Rajput, Garvit. (2022). Web-Based Lost and Found System. 11. 7-10.
- [6] T. Converse, J. Park, C. Morgan, "PHP5 and MySQL Bible, Wiley Publishing, 2004.
- [7] Lost my stuff, Place: [Online]. Available: http://www.lostmystuff.net/index.php, Year 2010.
- [8] The Internet Lost and Found, Place: [Online]. Available: http://www.lostandfound.com/, Year 2013.
- [9] K. Julie, P. Shwetak, T. Arwa, G. Brian, W. Jennifer, and A. Gregory, "Where's my stuff?: design and evaluation of a mobile system for locating lost items for the visually impaired", In Proceedings of the 8th international ACM SIGACCESS conference on Computers and accessibility (Assets '06), Year 2006, pp. 103-110
- [10] PHP Documentation, "http://php.net/manual/en/intro-whatis.php".
- [11] https://www.apachefriends.org/docs/
- [12] https://code.visualstudio.com/docs
- [13] https://developer.mozilla.org/en-US/docs/Web/HTML
- [14] https://www.php.net/manual/en/



**Volume: 08 Issue: 10 | Oct - 2024 SJIF Rating: 8.448**ISSN: 2582-3930

- [15] https://dev.mysql.com/doc/
- [16] https://developer.mozilla.org/en-US/docs/Web/CSS
- [17] https://developer.mozilla.org/en-US/docs/Web/JavaScript
- [18] https://api.jquery.com/
- [19] https://getbootstrap.com/docs/5.3/getting-started/introduction/
- [20] U. Tiwari, S. Mehfuz, S. Sharma and V. T. Pandey, "Design of Python Based Lost and Found Website for College Campus", 2019 International Conference on Power Electronics Control and Automation (ICPECA), pp. 1-5, 2019.