Machine Learning Strategies for Understanding Stock Market Behaviour

Vivek Patil¹, Samiksha Deshmukh², Darshan Patil³, Vinay Mahajan⁴, Dewanand Meshram⁵

- 1 Student, Department of I.T, RMD Sinhgad School of Engineering, Warje, Pune, Maharashtra, India
- 2 Student, Department of I.T, RMD Sinhgad School of Engineering, Warje, Pune, Maharashtra, India
- 3 Student, Department of I.T, RMD Sinhgad School of Engineering, Warje, Pune, Maharashtra, India
- 4 Student, Department of I.T, RMD Sinhgad School of Engineering, Warje, Pune, Maharashtra, India
- 5 Assistant Professor, Department of I.T, RMD Sinhgad School of Engineering, Warje, Pune, Maharashtra, India

Abstract: The stock market is a dynamic and complex financial system influenced by numerous factors, making accurate forecasting a challenging task. Traditional methods often fall short in capturing the intricate patterns within financial data. This research paper explores the application of machine learning techniques for stock market forecasting, aiming to provide a comprehensive overview of the current state of the field. The paper reviews relevant literature, discusses popular machine learning algorithms, and assesses their effectiveness in predicting stock market trends. Additionally, real-world applications and challenges in implementing machine learning for stock market forecasting are explored.

I. INTRODUCTION

- 1.1 Background: The stock market, a cornerstone of the global economy, serves as a crucial barometer of economic health and investor sentiment. Its dynamic nature, influenced by geopolitical events, economic indicators, and investor behavior, demands sophisticated tools for accurate forecasting. In an era dominated by data, machine learning emerges as a promising avenue, offering the potential to discern intricate patterns and relationships within vast financial datasets.
- 1.2 Motivation: The motivation behind this research lies in the recognition of the limitations of traditional forecasting methods. While time series analysis and fundamental analysis have been stalwarts in financial forecasting, their inadequacies in capturing the complexity of modern financial markets have prompted a paradigm shift. Machine learning, fueled by advancements in computational power and data availability, presents an opportunity to enhance predictive capabilities and provide actionable insights for investors, financial institutions, and policymakers.
- 1.3 Objectives: The primary objectives of this research are threefold: a. To conduct a comprehensive review of the existing literature on machine learning applications in stock market forecasting, highlighting advancements, methodologies, and key findings. b. To delve into the intricacies of popular machine learning algorithms, employing mathematical expressions for precision and clarity in understanding their mechanisms. c. To scrutinize real-world applications and challenges faced in the practical implementation of machine learning for stock market forecasting, providing insights into the strengths and limitations of these methodologies.
- 1.4 Scope: The scope of this paper encompasses an in-depth exploration of machine learning algorithms, including regression models, time series models, ensemble methods, and deep learning models. Mathematical expressions will be utilized to elucidate the inner workings of these algorithms, providing a deeper understanding of their application

International Journal of Scientific Research in Engineering and Management (IJSREM)

Volume: 08 Issue: 04 | April - 2024 SJIF Rating: 8.448 ISSN: 2582-3930

in the context of stock market forecasting. Real-world case studies and challenges faced in the application of these techniques will be examined to bridge the gap between theory and practice. [1]

1.5 Significance: This research is significant in contributing to the evolving field of financial analytics by offering a nuanced understanding of the synergy between machine learning and mathematical modeling for stock market forecasting. The outcomes of this study have the potential to inform investment strategies, risk management practices, and policymaking in the dynamic landscape of the financial markets.

II. LITERATURE SURVEY

1. Survey of stock market prediction using machine learning approach

Authors: Ashish Sharma; Dinesh Bhuriya; Upendra Singh 2017 International conference of Electronics, Communication and Aerospace Technology (ICECA) Stock market is basically nonlinear in nature and the research on stock market is one of the most important issues in recent years. People invest in stock market based on some prediction. For predict, the stock market prices people search such methods and tools which will increase their profits, while minimize their risks. Prediction plays a very important role in stock market business which is very complicated and challenging process. Employing traditional methods like fundamental and technical analysis may not ensure the reliability of the prediction. To make predictions regression analysis is used mostly. In this paper we survey of well-known efficient regression approach to predict the stock market price from stock market data based. In future the results of multiple regression approach could be improved using more number of variables. [2]

2. Short-term prediction for opening price of stock market based on self adapting variant PSO Elman neural network

Authors: Ze Zhang; Yongjun Shen; Guidong Zhang; Yongqiang Song; Yan Zhu, 2017 8th IEEE International Conference on Software Engineering and Service Science (ICSESS) Stock price is one of intricate non-linear dynamic system. Typically, Elman neural network is a local recurrent neural network, having one context layer that memorizes the past states, which is quite fit for resolving time series issues. Given this, this paper takes Elman network to predict the opening price of stock market. Considering that Elman network is limited, this paper adopts self-adapting variant PSO algorithm to optimize the weights and thresholds of network. Afterwards, the optimized data, regarded as initial weight and threshold value, is given to Elman network for training, accordingly the prediction model for opening price of stock market based on self- adapting variant PSO-Elman network is formed. Finally, this paper verifies that model by some stock prices, and compares with BP network and Elman network, so as to draw the result that shows the precision and stability of this predication model both are superior to the traditional neural network. [3]

3. Combining of random forest estimates using LSboost for stock market index prediction

Authors: Nonita Sharma; Akanksha Juneja,2017 2nd International Conference for 3 Convergence in Technology (I2CT) This research work emphases on the prediction of future stock market index values based on historical data. The experimental evaluation is based on historical data of 10 years of two indices, namely, CNX Nifty and S&P Bombay Stock Exchange (BSE) Sensex from Indian stock markets. The predictions are made for 1-10, 15, 30, and

nternational Journal of Scientific Research in Engineering and Management (IJSREM)

Volume: 08 Issue: 04 | April - 2024 SJIF Rating: 8.448 ISSN: 2582-3930

40 days in advance. This work proposes to combine the predictions/estimates of the ensemble of trees in a Random Forest using LSboost (i.e. LS-RF). The prediction performance of the proposed model is compared with that of well-known Support Vector Regression. Technical indicators are selected as inputs to each of the prediction models. The closing value of the stock price is the predicted variable. Results show that the proposed scheme outperforms Support Vector Regression and can be applied successfully for building predictive models for stock prices prediction. [4]

4. Using social media mining technology to assist in price prediction of stock market

Authors: Yaojun Wang; Yaoqing Wang,2016 IEEE International Conference on Big Data Analysis (ICBDA) Price prediction in stock market is considered to be one of the most difficult tasks,because of the price dynamic. Previous study found that stock price volatility in a short term is closely related to the market sentiment; especially for small-cap stocks. This paper used the social media mining technology to quantitative evaluation market segment, and in combination with other factors to predict the stock price trend in short term. Experiment results show that by using social media mining combined with other information, the stock prices prediction model can forecast more accurate. [5]

5. Stock market prediction using an improved training algorithm of neural network

Authors: Mustain Billah; Sajjad Waheed; Abu Hanifa,2016 2nd International Conference on Electrical, Computer & Telecommunication Engineering (ICECTE) Predicting closing stock price accurately is an challenging task. Computer aided systems have been proved to be helpful tool for stock prediction such as Artificial Neural Network(ANN), Adaptive Neuro Fuzzy Inference System (ANFIS) etc. Latest research works prove that Adaptive Neuro Fuzzy Inference System shows better results than Neural Network for stock prediction. In this paper, an improved Levenberg Marquardt(LM) training algorithm of artificial neural network has been proposed. Improved Levenberg Marquardt algorithm of neural network can predict the possible day-end closing stock price with less memory and time needed, provided previous historical stock market data of Dhaka Stock Exchange such as opening price, highest price, lowest price, total share traded. Morever, improved LM algorithm 4 can predict dayend stock price with 53% less error than ANFIS and traditional LM algorithm. It also requires 30% less time, 54% less memory than traditional LM and 47% less time, 59% less memory than ANFIS. [6]

6. Efficacy of News Sentiment for Stock Market Prediction

Authors: Sneh Kalra; Jay Shankar Prasad,2019 International Conference on Machine Learning, Big Data, Cloud and Parallel Computing (COMITCon) Stock Market trend prediction will always remain a challenging task due to stochastic nature. The enormous amount of data generated by the news, blogs, reviews, financial reports and social media are considered a treasure of knowledge for researchers and investors. The present work focuses to observe fluctuations in stock prices with respect to the relevant news articles of a company. In this paper, a daily prediction model is proposed using historical data and news articles to predict the Indian stock market movements. Classifier Naïve Bayes is used to categorize the news text having negative or positive sentiment. The count of the positive and negative sentiment of news articles for each day and variance of adjacent days close price along with historical data is used for prediction purpose and an accuracy ranging from 65.30 to 91.2 % achieved with various machine learning techniques. [7]

7. Stock Market Movement Prediction using LDA-Online Learning Model

nternational Journal of Scientific Research in Engineering and Management (IJSREM)

Volume: 08 Issue: 04 | April - 2024 SJIF Rating: 8.448 ISSN: 2582-3930

Authors: Tanapon Tantisripreecha; Nuanwan Soonthomphisaj, 2018 19th IEEE/ACIS International Conference on Software Engineering, Artificial Intelligence, Networking and Parallel/Distributed Computing (SNPD) In this paper, an online learning method namely LDA-Online algorithm is proposed to predict the stock movement. The feature set which are the opening price, the closing price, the highest price and the lowest price are applied to fit the Linear Discriminant Analysis (LDA). Experiments on the four well known NASDAQ stocks (APPLE, FACBOOK GOOGLE, and AMAZON) show that our model provide the best performance in stock prediction. We compare LDA-online to ANN, KNN and Decision Tree in both Batch and Online learning scheme. We found that LDA-Online provided the best performance. The highest performances measured on GOOGLE, AMAZON, APPLE FACEBOOK stocks are 97.81%, 97.64%, 95.58% and 95.18% respectively. [8]

III. PROBLEM STATEMENT

The problem at hand revolves around the inherent challenges and limitations of traditional methods in forecasting stock market trends. Conventional approaches, such as time series analysis and fundamental analysis, struggle to capture the intricate and dynamic patterns present in financial data. The need for more accurate and adaptive forecasting methods becomes increasingly apparent, especially in the face of volatile markets influenced by a myriad of factors. This problem statement prompts the exploration and implementation of advanced machine learning techniques and mathematical models to enhance the precision and efficacy of stock market predictions, addressing the shortcomings of traditional forecasting methodologies.

IV. ALGORITHMS

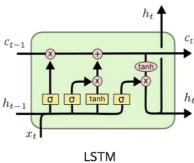
4.1 Algorithm LSTM In stock market forecasting, the LSTM (Long Short-Term Memory) algorithm, a type of recurrent neural network, plays a pivotal role in harnessing the capabilities of machine learning. It is used to analyze historical stock price data and make predictions about future price movements. The process begins with data collection, where historical stock data is gathered, including features like open, high, low, and close prices, as well as trading volumes. Data preprocessing is then performed to handle missing values, outliers, and feature scaling. Subsequently, this data is structured into sequences, with each sequence representing a specific time period, for example, daily stock price movements. Additional features such as technical indicators or sentiment analysis scores may be incorporated to capture broader market dynamics. The heart of the approach lies in the LSTM model itself. This model architecture consists of LSTM layers designed to handle sequential data, where each LSTM cell maintains memory over multiple time steps, allowing it to capture and remember relevant patterns from the past. These layers are often followed by dense layers for final prediction. The model is trained using a supervised learning paradigm, where it learns to predict future stock prices based on the patterns and dependencies observed in the historical data. The model's performance is evaluated using metrics like Mean Absolute Error (MAE) or Mean Squared Error (MSE) on a testing dataset. Hyperparameter tuning is conducted to optimize the model's architecture and training parameters. While LSTM models offer the advantage of capturing intricate temporal dependencies and are valuable tools in stock market forecasting, it's crucial to emphasize that predicting stock prices remains a challenging and uncertain task due to the multitude of unpredictable factors influencing financial markets. Therefore, LSTM predictions are best used in conjunction with 6 comprehensive risk management strategies and as part of a broader decision-making process for stock trading and investment.



Volume: 08 Issue: 04 | April - 2024

SJIF Rating: 8.448

ISSN: 2582-3930

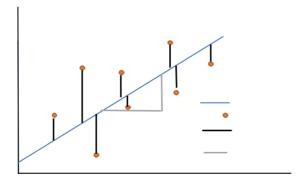


LSTM (Long-Short Term Memory)

Long Short-Term Memory[9]

4.2 Proposed Methodology

4.2.1 Linear Regression: Linear regression is a well-established methodology in stock market forecasting that relies on fundamental principles of machine learning. Its primary objective is to establish and quantify the linear relationships between stock prices and a set of independent variables, such as economic indicators, company-specific data, or market sentiment. The process begins with data collection, where historical stock prices and relevant features are gathered. These features often encompass a wide range of factors that can potentially influence stock prices, such as economic performance, corporate financial data, and public sentiment. The model construction phase typically involves either simple linear regression, where a single independent variable is used to predict stock prices, or multiple linear regression, which takes into account multiple factors. The linear regression model is trained on historical data to learn the coefficients and intercept that define the linear equation, which best fits the data. During training, the model aims to minimize the least squares error, thereby achieving the closest possible alignment between predicted and actual stock prices. Once the model is trained and validated, it can be employed to make stock price forecasts. Investors and traders often use these predictions to guide their trading decisions, with the understanding that linear regression models are just one part of the decision-making process. It's important to note that linear regression assumes that stock price movements can be explained by linear relationships with the selected independent variables, and it may not capture complex nonlinear relationships or sudden market sentiment shifts. As such, linear regression is often used in combination with other forecasting methods and risk management strategies to form a more comprehensive and robust approach to stock market forecasting.



Linear Regression[10]

SJIF Rating: 8.448

ISSN: 2582-3930

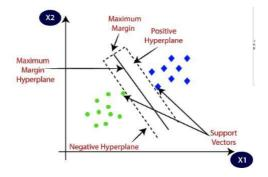
Volume: 08 Issue: 04 | April - 2024

Dependent Variable $Y_i = \beta_0 + \beta_1 X_i + \epsilon_i^{\text{Population Slope Coefficient}}$

Linear Regression Expression[11]

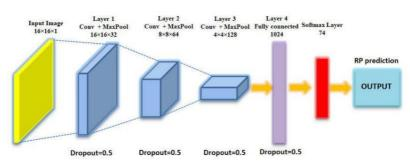
Linear component

4.2.2 Support Vector Machine: Support Vector Machines (SVM) are a valuable machine learning methodology used in stock market forecasting. SVMs excel in capturing non-linear and complex relationships between stock prices and various predictor variables, such as economic indicators and market sentiment. These models aim to find the optimal hyperplane that effectively separates data points into different classes or predicts price values. SVMs are robust, particularly against overfitting, and can handle high-dimensional data efficiently, making them suitable for incorporating a wide 7 range of factors influencing stock prices. Once trained, SVM models are applied to make predictions about future stock price movements, assisting investors and traders in decision making. However, as with any forecasting method, the inherent uncertainty of financial markets means that risk management and the integration of multiple strategies remain critical in stock market forecasting.



Support Vector Machine[12]

4.2.3 Classifier: Classifiers, such as decision trees, random forests, or support vector machines, are employed in stock market forecasting for binary classification tasks. These models aim to predict whether a stock's price will increase or decrease. They use historical data, including stock prices, economic indicators, and sentiment features, to learn patterns associated with price movements. Once trained, classifiers are applied to new data, assisting traders in making buy or sell decisions based on predicted price direction. While they offer clear actionable insights, classifiers, like other forecasting methods, must be complemented by risk management strategies, as they cannot guarantee accurate predictions in the unpredictable world of financial markets.



SIIF Rating: 8.448

ISSN: 2582-3930



Volume: 08 Issue: 04 | April - 2024

Classifier[13]

4.2.4 Mathematical Models in Stock Market Forecasting: Mathematical expressions play a pivotal role in understanding and formalizing machine learning algorithms applied to stock market forecasting. Linea regression models, such as:

$$Y=eta_0+eta_1X_1+eta_2X_2+\ldots+eta_nX_n+\epsilon$$

are widely utilized to model relationships between independent variables *Xi* and the dependent variable Y. Non-linear regression models extend this concept to capture more complex relationships.

Time series models, including AutoRegressive Integrated Moving Average (ARIMA), are expressed as mathematical formulations, providing insight into their capacity to capture temporal patterns within financial data.

Ensemble methods, as represented by Random Forests:

$$F(x) = rac{1}{N} \sum_{i=1}^N f_i(x)$$

demonstrate the amalgamation of individual decision trees fi(x)) to collectively improve prediction accuracy. Deep learning models, like LSTMs, are characterized by mathematical expressions describing the network's architecture and activation functions:

$$h_t = \sigma(W_{ih}x_t + b_{ih} + W_{hh}h_{t-1} + b_{hh})$$

illustrating their ability to capture sequential dependencies within financial time series data. This literature review provides a foundation for understanding the historical context of stock market forecasting, the evolution towards machine learning applications, and the importance of mathematical models in formalizing these approaches. Subsequent sections will delve into specific machine learning algorithms, their mathematical formulations, and their applications in the context of stock market forecasting.

V. APPLICATIONS

- 5.1 Algorithmic Trading and High-Frequency Trading (HFT): Machine learning algorithms are pivotal in developing sophisticated trading strategies for algorithmic trading. High-frequency trading, in particular, leverages machine learning to analyze vast amounts of market data, identify patterns, and execute trades at incredibly high speeds. These algorithms make split-second decisions to capitalize on market inefficiencies and arbitrage opportunities. [14]
- 5.3 Deep Learning for Time Series Analysis: Deep learning models, especially recurrent neural networks (RNNs) and long short-term memory (LSTM) networks, excel in capturing complex temporal dependencies within financial

nternational Journal of Scientific Research in Engineering and Management (IJSREM)

Volume: 08 Issue: 04 | April - 2024 SJIF Rating: 8.448 ISSN: 2582-3930

time series data. These models can discern subtle patterns and trends that may be challenging for traditional time series analysis methods, thereby enhancing the accuracy of stock price predictions.

- 5.3 Volatility Forecasting and Risk Management: Machine learning models are employed for forecasting market volatility, a critical aspect of risk management. By analyzing historical price movements and relevant financial indicators, these models can provide more accurate estimates of future volatility. This information is essential for assessing and mitigating risks associated with financial instruments and portfolios.
- 5.4 Option Pricing with Monte Carlo Simulations: Machine learning is applied in option pricing through Monte Carlo simulations. These simulations, driven by machine learning models, estimate the future value of financial instruments by generating a large number of random samples. This approach is particularly useful in pricing complex derivatives and understanding the potential variations in option values.
- 5.5 Sentiment Analysis for Trading Signals: Natural Language Processing (NLP) and machine learning techniques are harnessed for sentiment analysis. By analyzing news articles, social media, and financial reports, these models gauge market sentiment. Trading signals derived from sentiment analysis can be valuable indicators for making timely trading decisions.
- 5.6 Feature Engineering for Predictive Modeling: Machine learning models heavily rely on feature engineering to extract meaningful insights from financial data. Advanced techniques, such as Principal Component Analysis (PCA) or autoencoders, are employed to identify and create relevant features that enhance the predictive power of models. This process is crucial for improving the performance of algorithms in capturing relevant market dynamics. [15]
- 5.7 Reinforcement Learning in Trading Strategies: Reinforcement learning is applied to develop adaptive trading strategies. These algorithms learn from trial and error, adjusting trading decisions based on the feedback received from the market. Reinforcement learning is particularly effective in dynamic and uncertain environments, allowing algorithms to adapt to changing market conditions.
- 5.8 Generative Adversarial Networks (GANs) for Synthetic Data Generation: Generative Adversarial Networks are used for generating synthetic financial data. This synthetic data can be employed to augment limited datasets for training machine learning models. GANs help in addressing data scarcity issues and improving the robustness of forecasting models.
- 5.9 Interpretable Machine Learning Models: The interpretability of machine learning models is crucial in the financial sector. Techniques such as SHAP (SHapley Additive exPlanations) values or LIME (Local Interpretable Model-agnostic Explanations) are applied to make complex models more transparent. This ensures that stakeholders can understand the rationale behind model predictions, essential for building trust in the use of machine learning in finance.
- 5.10 Quantum Machine Learning for Financial Modeling: Quantum machine learning is an emerging field that explores the use of quantum computing for financial modeling. Quantum algorithms have the potential to solve complex optimization problems, which are prevalent in portfolio management, risk assessment, and other financial applications. Quantum machine learning holds promise for addressing computationally intensive tasks in the financial domain.

SJIF Rating: 8.448

ISSN: 2582-3930

Volume: 08 Issue: 04 | April - 2024

VI. CONCLUSION

In conclusion, this paper has delved into the significant impact of machine learning and mathematical models on stock market forecasting. The applications explored, such as algorithmic trading and quantum machine learning, underscore the transformative potential of these technologies in navigating the complexities of financial markets. Real-world examples emphasize their practical utility, but challenges like data quality and interpretability persist, warranting continuous research efforts. As financial markets evolve, the collaboration between domain experts and technologists becomes increasingly crucial. The synergy between these two realms is essential for refining methodologies and overcoming challenges, ensuring that machine learning continues to play a pivotal role in informing sound decision-making processes in the financial industry. In summary, the advancements discussed in this paper illuminate the transformative trajectory of stock market forecasting, propelled by the integration of machine learning and mathematical models. Ongoing collaboration and research efforts will be instrumental in harnessing the full potential of these technologies, solidifying their position as indispensable tools in the dynamic landscape of financial analytics.

VII. REFRENCES

- [1] Murtaza Roondiwala, Harshal Patel, Shraddha Varma, "Predicting Stock Prices Using LSTM" in Undergraduate Engineering Students, Department of Information Technology, Mumbai University, 2015.
- [2] Ashish Sharma; Dinesh Bhuriya; Upendra Singh, "Stock market prediction using machine learning approach" 2017 International conference of Electronics, Communication and Aerospace Technology (ICECA)
- [3] Ze Zhang; Yongjun Shen; Guidong Zhang; Yongqiang Song; Yan Zhu, "Short-term prediction for opening price of stock market based on selfadapting variant PSO-Elman neural network": 2017 8th IEEE International Conference on Software Engineering and Service Science (ICSESS)/
- [4] Nonita Sharma; Akanksha Juneja, "Combining of random forest estimates using LSboost for stock market index prediction", 2017 2nd International Conference for Convergence in Technology (I2CT)
- [5] Sneh Kalra; Jay Shankar Prasad, "Efficacy of News Sentiment for Stock Market Prediction" 2019 International Conference on Machine Learning, Big Data, Cloud and Parallel Computing (COMITCon)
- [6] Tanapon Tantisripreecha; Nuanwan Soonthomphisaj, "Stock Market Movement Prediction using LDA-Online Learning Model" 2018 19th IEEE/ACIS International Conference on Software Engineering, Artificial Intelligence, Networking and Parallel/Distributed Computing (SNPD)
- [7] Vijayvergia; David C. Anastasiu, "Stock Price Prediction Using News Sentiment Analysis" 2019 IEEE Fifth International Conference on Big Data Computing Service and Applications
- [8] S. Dinesh, A.M.S. Rama Raju , S. Rahul , O. Naga Sandeep , Mr. N D S S Kiran Relangi, "STOCK PRICE PREDICTION USING LSTM" 2021
- [9] https://medium.com/@ram420/linear-regression-bebe2485415a
- [10] https://www.researchgate.net/figure/Network-architecture-for-the-deep-learning-classifier_fig4_331020073
- [11] https://www.geeksforgeeks.org/ml-linear-regression/

International Journal of Scientific Research in Engineering and Management (IJSREM)

Volume: 08 Issue: 04 | April - 2024

SJIF Rating: 8.448

ISSN: 2582-3930

- [12] https://www.kaggle.com/code/mysarahmadbhat/linear-regression-in-depth
- [13] https://towardsdatascience.com/lstm-gradients-b3996e6a0296
- [14] https://builtin.com/machine-learning/machine-learning-stock-prediction
- $[15] https://www.techtarget.com/searchdatamanagement/definition/feature-engineering#: \sim: text = Feature \% 20 engineering \% 20 is \% 20 the \% 20 process, modeling \% 2C \% 20 such \% 20 as \% 20 deep \% 20 learning.$