

Multilingual Hate Speech Detection Using NLP Techniques

A.Pravallika¹, V.Bhargavi², T.Ashok³,K.Dileep Kumar⁴, Sk.Althaf Rahaman⁵

[1-4]B Tech Student,[5]Assistant Professor, LIET^[1,2,3,4,5]Computer Science and System Engineering, Lendi Institute of Engineering and Technology, Vizianagaram.

Abstract - Hate speech detection in multiple languages has emerged as a significant challenge in Natural Language Processing (NLP), primarily due to the diverse linguistic structures, cultural nuances, and variations in contextual meanings across languages. Unlike monolingual hate speech detection, which relies on well-established lexicons and training datasets, multilingual detection requires sophisticated models capable of handling code-switching, dialectal variations, and the absence of extensive labeled data for many languages. We explore various NLP techniques, including machine learning models, deep learning architectures, and transformer-based approaches for detecting hate speech across different languages. A critical aspect of hate speech detection is text preprocessing, which varies depending on the language. The preprocessing techniques such as tokenization, stopword removal, stemming, lemmatization, and handling emojis, slang, and abbreviations commonly found in online discourse. Additionally, we examine feature engineering methods, including Term Frequency-Inverse Document Frequency (TF-IDF), word embeddings (Word2Vec, GloVe, FastText), and contextual embeddings generated by transformer models.

Key Words: Hate speech detection, NLP, multilingual, machine learning, deep learning, tokenization, stopword removal, stemming, lemmatization

1.INTRODUCTION

The rapid growth of social media platforms and online communication has facilitated global interactions, enabling users to express their thoughts and opinions freely. However, this freedom has also led to a surge in harmful content, including hate speech, which targets individuals or groups based on characteristics such as race, religion, gender, nationality, or political beliefs. Hate speech not only contributes to online toxicity but also has real-world implications, including social division, mental distress, and even incitement to violence.

To address this issue, automated hate speech detection systems have become essential for moderating online discussions, enforcing content policies, and ensuring safer digital environments. While a significant amount of research has been conducted on hate speech detection in English, multilingual hate speech detection remains a challenging problem. The complexity arises due to the diversity of linguistic structures, variations in syntax and semantics, code-mixing (switching between languages within a single conversation), and cultural differences that influence the interpretation of hate

speech. Some words or phrases that may be offensive in one language may not carry the same meaning in another, making it difficult to create a universal detection framework.

In recent years, advancements in Natural Language Processing (NLP) have provided powerful tools for hate speech detection. Traditional machine learning models such as Naïve Bayes and Support Vector Machines (SVM) have been widely used, but their performance is often limited when dealing with multilingual and context-dependent hate speech. Deep learning techniques, including Convolutional Neural Networks (CNNs) and Recurrent Neural Networks (RNNs), have shown improved accuracy in text classification tasks. More recently, transformer-based models like BERT, mBERT, and XLM-R have revolutionized multilingual NLP by effectively capturing contextual information and cross-lingual representations.

This paper provides an in-depth analysis of various NLP techniques applied to multilingual hate speech detection. We discuss key computational approaches, including preprocessing strategies, feature extraction methods, and classification algorithms, highlighting their strengths and limitations. Additionally, we explore the challenges associated with multilingual hate speech detection, such as data scarcity, code-switching, and bias in classification models. Through experimental evaluations, we assess the effectiveness of different approaches and propose potential improvements for more accurate and fair detection across diverse languages and cultural contexts

2. Methods and Technologies

2.1 Data Collection and Preprocessing

The foundation of any hate speech detection system lies in the quality and diversity of the dataset used for training. In multilingual hate speech detection, corpus selection plays a crucial role, as different languages exhibit unique syntactic, semantic, and cultural variations. A well-balanced dataset must include multiple languages, diverse communication contexts such as social media, news comments, and online forums, and properly annotated hate speech labels to ensure accurate classification.

Many publicly available datasets, such as HateXplain, Facebook's Multilingual Hate Speech Dataset, and HASOC (Hate Speech and Offensive Content Identification), provide labelled data in multiple languages. However, real-world hate speech detection faces challenges such as code-switching, where users mix languages within the

same text, making it difficult for traditional models to perform effectively.

Once the dataset is collected, data cleaning and normalization techniques are essential to refine the text for processing. Raw data often contains inconsistencies such as special characters, emojis, excessive punctuation, and user-generated slang, which must be standardized before analysis. Normalization includes converting text to lowercase, expanding contractions (e.g., "don't" to "do not"), and removing stopwords that do not add significant meaning to the text.

Additionally, handling emojis and internet slang is crucial, as these elements often carry implicit hateful meanings that may not be immediately obvious to automated systems. Transliteration inconsistencies also arise when users write words from one language using the script of another, necessitating specific preprocessing strategies for multilingual text.

Tokenization and stemming further enhance text processing by breaking down sentences into meaningful components. Tokenization splits text into individual words or sub words, making it easier to analyse sentence structure and meaning. In multilingual settings, sub word tokenization techniques such as Byte Pair Encoding (BPE) and WordPiece are particularly useful for handling words with no direct translations. Stemming and lemmatization help reduce words to their root forms, ensuring that variations of the same word (e.g., "running" and "run") are treated similarly. However, since different languages have distinct grammatical rules, language-specific stemmers and lemmatizers must be employed for accurate text representation. By implementing these preprocessing techniques, hate speech detection models can achieve better generalization across languages and improve classification performance in real-world scenarios.

Table -1: Methodologies used in HSD

Stage	Method	Purpose	Example
Data Collection	Multilingual Datasets	Collect data from multiple languages	HASOC, HateXplain
	Code-Switching Data	Include mixed-language content	"Hola amigo, you are crazy!"
	Social Media Data	Extract real-world hate speech	Twitter, Reddit comments
Data Cleaning	Remove Special Characters	Eliminate unnecessary symbols	"H@te!!!" → "Hate"
	Lowercasing	Standardize text format	"HaTe SpEeCh" → "hate speech"
	Expand Contractions	Convert short forms to full words	"can't" → "cannot"
	Remove Stopwords	Remove common words that add little meaning	"This is a bad day" → "bad day"
	Handle Emojis & Slang	Convert informal text to standard form	"🔥 hate" → "extreme hate"
Text Processing	Tokenization	Split text into words or subwords	"Hate speech" → ["Hate", "speech"]
	Stemming	Reduce words to their root form	"running" → "run"
	Lemmatization	Convert words to dictionary base form	"better" → "good"

2.2 Machine Learning Approaches

Machine learning techniques have been widely used for hate speech detection, leveraging various classification models and

feature engineering techniques to improve accuracy. Several supervised learning models, such as Naïve Bayes, Decision Trees, Support Vector Machines (SVM), and Random Forests, have shown effectiveness in text classification tasks.

Naïve Bayes is a probabilistic classifier that assumes independence between features, making it computationally efficient for hate speech detection. It is particularly useful when dealing with high-dimensional text data. Decision Trees, on the other hand, use rule-based splitting criteria to classify text. While they are easy to interpret, they tend to overfit on large datasets. To overcome this, Random Forest, an ensemble learning approach, combines multiple decision trees, improving generalization and reducing overfitting. Meanwhile, SVM works by finding the optimal hyperplane that separates different categories, making it highly effective for hate speech classification, especially when using text representation techniques like TF-IDF.

Feature engineering plays a crucial role in improving model performance. One commonly used method is TF-IDF (Term Frequency-Inverse Document Frequency), which assigns a weight to words based on their frequency in a document relative to their occurrence across the entire dataset. For instance, words like "hate" or "violence" might appear frequently in hate speech texts but not in general discussions, making them important indicators. Another approach is n-grams, which capture word sequences (unigrams, bigrams, and trigrams) to preserve context. For example, the phrase "hate speech" carries a stronger meaning when treated as a bigram rather than considering "hate" and "speech" separately. By combining effective classifiers with well-designed feature extraction techniques, multilingual hate speech detection models can achieve higher accuracy and better generalization across different linguistic and cultural contexts.

Algorithm for Naïve Bayes for Hate Speech Detection

Step 1: Load the dataset containing text and labels.

Step 2: Perform text preprocessing:

- Convert text to lowercase.
- Remove special characters, punctuation, and numbers.
- Tokenize the text into individual words.
- Apply stemming or lemmatization.

Step 3: Convert text data into numerical format using:

- Bag-of-Words (BoW) or TF-IDF vectorization.

Step 4: Split the dataset into training (80%) and testing (20%)

Step 5: Train the Naïve Bayes Model

- Compute Prior Probabilities for each class:

$$P(Class) = \frac{\text{Count of instances in class}}{\text{Total instances}}$$

- Compute Likelihood for each word given a class:

$$P(Word|Class) = \frac{\text{Count of word in class} + 1}{\text{Total words in class} + V}$$

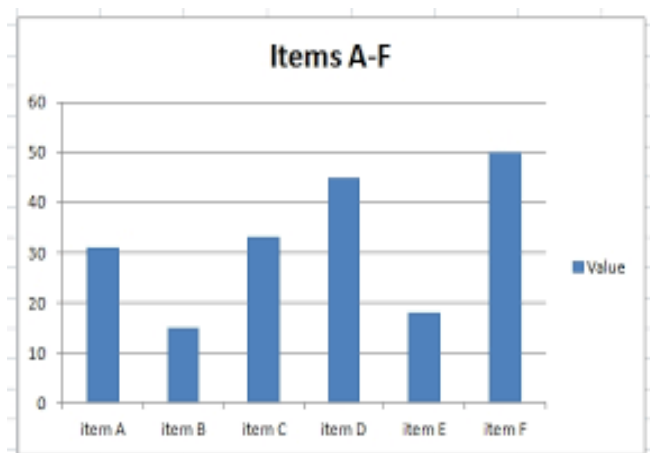
(Apply Laplace Smoothing: Add 1 to avoid zero probability)

V = Total vocabulary size

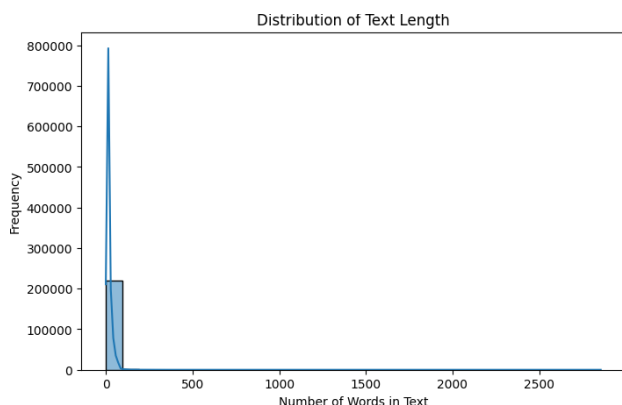
- Apply Bayes' Theorem to compute the probability of a text belonging to a class:

$$P(Class|Text) = \frac{P(Class) \times P(W_1|Class) \times P(W_2|Class) \times \dots \times P(W_n|Class)}{P(Text)}$$

Ignore P(Text) since it is constant across all classes.

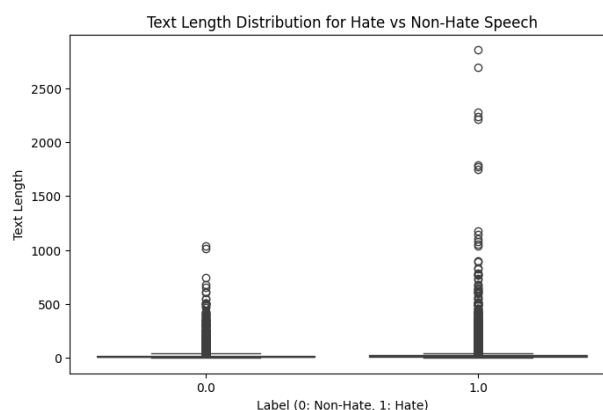


The image is a bar graph titled "Items A-F", displaying values for six different items labeled A to F on the x-axis. The y-axis represents numerical values ranging from 0 to 60, with each bar indicating the corresponding value for each item. Item F has the highest value, reaching around 50, while Item B has the lowest, slightly above 10. Other items show varying values, with Item D also having a relatively high value. The legend on the right indicates that the bars represent "Value." This type of visualization is useful for comparing different categories and identifying trends in datasets.



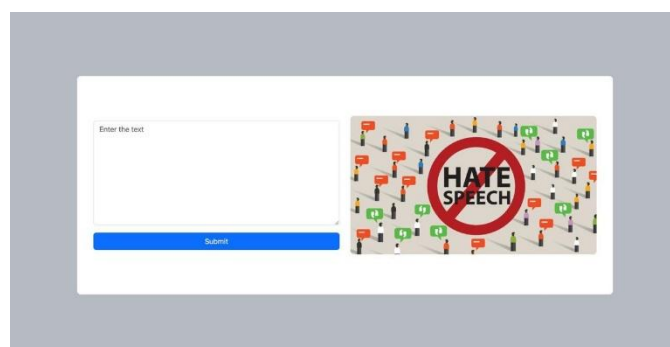
The image is a histogram showing the distribution of text length in a dataset. The x-axis represents the number of words in a text, while the y-axis represents the frequency of texts with that word count. The histogram shows a steep peak at the lower end, indicating that most texts in the dataset are very short (few

words). As the text length increases, the frequency rapidly decreases, meaning longer texts are much less common. This type of distribution is typical in datasets containing social media comments, tweets, or short messages, which are often brief. The visualization helps understand the text length variation, which is useful for processing and analyzing text data effectively.



The image is a box plot comparing the text length distribution for hate speech (label 1) and non-hate speech (label 0). The x-axis represents the labels, where 0 corresponds to non-hate speech and 1 to hate speech, while the y-axis represents the text length. Both categories have a high concentration of short texts, as indicated by the dense lower section of the box plot. However, there are several outliers in both categories, representing longer texts. The distribution appears similar for both hate and non-hate speech, with some extreme values exceeding 2500 words. This visualization helps analyze whether text length differs significantly between the two categories, which can be useful for hate speech detection models.

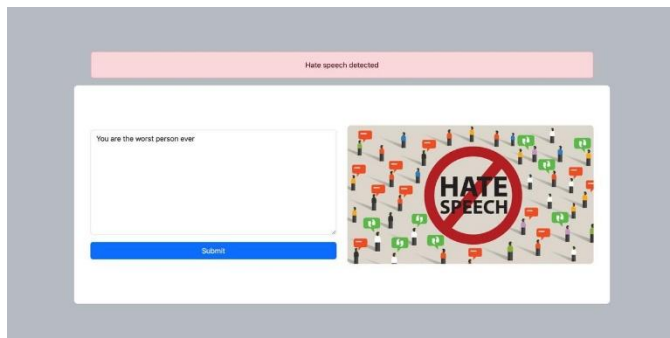
INTERFACE



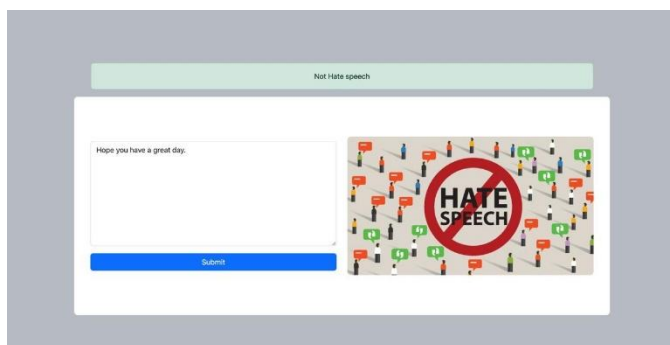
The Multi-Lingual Hate Speech Detection interface allows users to input text and analyze whether it contains hate speech. It features a text box for input, a submit button, and an anti-hate speech visual promoting responsible communication. The interface likely uses Natural Language Processing (NLP) to detect offensive content across multiple languages. The speech bubbles in the image symbolize positive (green) and negative (red) interactions. This tool helps users identify and prevent

hate speech, fostering ethical and respectful online conversations.

OUTPUTS



This interface identifies and flags offensive content entered by users. In the above image, a user has submitted the text, **"You are the worst person ever"**, which has been detected as hate speech. A red alert box at the top displays the message "Hate speech detected," indicating that the system has successfully identified harmful language. The interface includes a text input box, a submit button, and an anti-hate speech visual to reinforce the importance of ethical communication. This tool likely utilizes Natural Language Processing (NLP) to analyze text in multiple languages, ensuring a safer and more respectful online environment.



This interface analyzes user-inputted text to determine whether it contains hate speech. In the above image, the text **"Hope you have a great day"** has been submitted and classified as "Not Hate Speech." A green notification bar at the top displays this result, indicating that the system has detected no harmful language. The interface includes a text input box, a submit button, and an anti-hate speech visual to reinforce positive communication. This tool, likely powered by Natural Language Processing (NLP), helps promote respectful and inclusive conversations across multiple languages.

FUTURE SCOPE

The Multi-Lingual Hate Speech Detection system has significant potential for future advancements in various domains. One key area for improvement is the expansion of

language support, incorporating more regional and low-resource languages to ensure inclusivity. Additionally, enhancing contextual understanding by integrating advanced deep learning models like transformers (e.g., BERT, GPT) will improve accuracy in detecting sarcasm and implicit hate speech. The system can also be integrated with social media platforms for real-time monitoring, enabling automatic detection and moderation of hateful content. Moreover, multimodal hate speech detection, which includes analyzing text, images, audio, and video, can strengthen the system's ability to address complex online hate speech patterns. Future developments can focus on personalized and adaptive models that consider cultural and social contexts, making detection more robust. Ensuring ethical and legal compliance by aligning the system with global regulations will be crucial for responsible implementation. Lastly, incorporating explainable AI (XAI) techniques will enhance transparency, helping users understand why certain content is flagged as hate speech. These advancements will contribute to creating a safer and more inclusive digital space, reinforcing the importance of ethical and accountable AI systems.

3. CONCLUSION

The online version of the volume will be available in LNCS Online, ensuring accessibility for researchers and academicians worldwide. Members of institutes that subscribe to the Lecture Notes in Computer Science (LNCS) series will have full access to all the PDFs of the online publications, enabling them to explore the complete content of the research work. Non-subscribers, however, will be able to view only the abstracts of the publications. If they attempt to access the full text, they will be automatically prompted with an option to purchase the PDF. Additionally, they will receive clear instructions on how to place an order to obtain the full document. This system ensures that high-quality academic research remains widely available to subscribed institutions while also offering a structured approach for independent researchers or institutions to acquire the necessary content.

REFERENCES

1. Baldonado, M., Chang, C.-C.K., Gravano, L., Paepcke, A.: The Stanford Digital Library Metadata Architecture. *Int. J. Digit. Libr.* 1 (1997) 108–121
2. Bruce, K.B., Cardelli, L., Pierce, B.C.: Comparing Object Encodings. In: Abadi, M., Ito, T. (eds.): *Theoretical Aspects of Computer Software*. Lecture Notes in Computer Science, Vol. 1281. Springer-Verlag, Berlin Heidelberg New York (1997) 415–438
3. van Leeuwen, J. (ed.): *Computer Science Today. Recent Trends and Developments*. Lecture Notes in Computer Science, Vol. 1000. Springer-Verlag, Berlin Heidelberg New York (1995)
4. Michalewicz, Z.: *Genetic Algorithms + Data Structures = Evolution Programs*. 3rd edn. Springer-Verlag, Berlin Heidelberg New York (1996)