

nternational Journal of Scientific Research in Engineering and Management (IJSREM) Volume: 08 Issue: 07 | July - 2024 SJIF Rating: 8.448 ISSN: 2582-3930

OIL DUST INDICATOR

Dr..D.REVATHI Department of Electrical and Electronics Engineering SNS College of Technology, Coimbatore, India revathi.d.eee@snsct.org

ARAVIND K Department of Electrical and Electronics Engineering SNS College of Technology, Coimbatore, India aravindkumar1568@gmail.com

MANIKKACHANDRU. S Department of Electrical and Electronics Engineering SNS College of Technology, Coimbatore, India akvinbenedict1@gmail.com

SERVIN. A Department of Electrical and Electronics Engineering SNS College of Technology, Coimbatore, India servin2506202@gmail.com DEETCHITH KANNA R Department of Electrical and Electronics Engineering SNS College of Technology, Coimbatore, India dixithr219@gmail.com

Abstract - An oil dust indicator is a crucial component in maintaining the efficiency and longevity of machinery and engines. It serves the dual purpose of monitoring both oil level and contamination levels, particularly from dust and particulate matter. The indicator typically consists of a sensor, a processor unit, and a display or alert mechanism. The sensor, often a combination of optical and pressure sensors, continuously monitors the oil. clarity and level. When dust or other contaminants accumulate in the oil, the sensor detects changes in clarity and triggers an alert. The processor unit interprets these signals and activates the display or alert mechanism, informing operators of the need for maintenance. In addition to indicating the need for oil replacement or cleaning, advanced oil dust indicators can also provide data on the severity of contamination, allowing for proactive maintenance planning. This capability can significantly reduce downtime and maintenance costs while optimizing the performance and lifespan of machinery and engines. Oil dust indicators find applications in various industries, including automotive, manufacturing, and power generation. They play a vital role in ensuring the smooth operation of critical machinery and equipment, making them indispensable tools for maintenance professionals and operators alike. This study proposes an advanced oil dust indicator that incorporates sensors for total dissolved solids (TDS), color, and pH levels to provide comprehensive monitoring of oil quality. Keywords: oil dust detector can sense dust in oil.

I. INTRODUCTION

The oil dust indicator with total dissolved solids (TDS), color sensor, and pH sensor is designed to be integrated into a pipeline system for continuous monitoring of oil quality. This advanced system is capable of detecting and alerting users to changes in the oil's condition, ensuring optimal performance and longevity of machinery. Installed within the pipeline, the TDS sensor measures the concentration of dissolved solids in the oil, providing a key indicator of overall contamination levels. The color sensor detects any changes in the oil's color, which can be indicative of oxidation or other forms of contamination. The pH sensor monitors the acidity or alkalinity of the oil, providing insight into potential issues with the machinery. The sensors are connected to a microcontroller unit (MCU) that processes the data and activates the display or alert mechanism when abnormal conditions are detected. This allows for timely maintenance interventions, preventing potential damage to machinery and ensuring uninterrupted operation. Overall, the oil dust indicator with TDS, color sensor, and pH sensor capabilities provides a comprehensive solution for monitoring oil quality in pipelines, helping to optimize machinery performance and reduce maintenance costs. The system can log data over time, allowing for trend analysis and predictive maintenance. This data can be stored locally or transmitted to a central monitoring system for analysis. The system provides realtime monitoring of oil quality parameters, allowing operators to take immediate action in response to changes in the oil's condition. The system is equipped with an alarm system that alerts operators when abnormal conditions are detected, such as high levels of dissolved solids, changes in color, or abnormal pH levels. The system can be equipped with remote monitoring capabilities, allowing operators to monitor oil quality parameters from a central location. This is especially useful for monitoring pipelines in remote or inaccessible locations.3 Based on the data collected by the system, maintenance schedules can be optimized to minimize downtime and maximize machinery performance. The system can be integrated with Supervisory Control and Data Acquisition (SCADA) systems for seamless monitoring and control of pipeline operations. The system can be customized to meet the specific requirements of different pipeline systems, including varying oil types, flow rates, and operating conditions.

II. LITERATURE REVIEW

TITLE: Intelligent Automatic dust detector.

AUTHOR: Mohammed Alsumady and Shadi.

YEAR: 2014



DESCRIPTION: Currently, fossil fuels such as oil, coal and natural gas represent the prime energy sources in the world. However, it is anticipated that these sources of energy will deplete within the next 40-50 years. Moreover, the expected environmental damages such as global warming, acid rain, and urban smog due to the production of emissions from these sources have tempted the world to try to reduce carbon emissions by 80% and shift toward utilizing a variety of Renewable Energy Sources (RES) which are less environmentally harmful such as solar, wind, biomass, etc. sustainably. Biomass is one of the earliest sources of energy with very specific properties. In this review, several aspects which are associated with burning biomass in boilers have been investigated such as the composition of biomass, estimating the higher heating value of biomass, comparison between biomass and other fuels, combustion of biomass and coal impacts of biomass, economic and social analysis of biomass, transportation of biomass, densification of biomass, problems of biomass and future of biomass. It has been found that utilizing biomass in boilers offers many economic, social, and environmental benefits such as financial net saving, conservation of fossil fuel resources, job opportunities creation, and CO2 and NO2 emissions reduction.

III. EMPATHY

It empathizes with their need for a device to detect oil dust levels accurately. It could be to ensure the safety of workers, to maintain equipment, or to comply with regulations. Providing timely warnings can help you prioritize safety features in your design. Users will depend on the oil dust detector to provide accurate and reliable information. An oil dust indicator is a crucial device for ensuring machinery and environmental health by detecting contaminants in oil. Just as maintaining good health requires regular check-ups, machinery needs consistent monitoring to prevent damage and extend its lifespan. The oil dust indicator acts like a vigilant guardian, alerting us to the presence of harmful particles and impurities.

IV. OBJECTIVE

To develop a device that can accurately detect the presence of oil dust in a given environment. This could involve creating a sensor system that can reliably distinguish between oil dust and other types of particles or contaminants. Our goal might also include designing a detector that is sensitive enough to detect oil dust at low concentrations, and developing a system that can provide real-time monitoring and alerting capabilities.

V. COMPONENTS REQUIRED

- LIQUID CRYSTAL DISPLAY (LCD)
- TSD-10 TURBIDITY SENSOR
- TOTAL DISSOLVED SOLIDS (TDS)
- ESP8266 NODE MCU WIFI

© 2024, IJSREM | <u>www.ijsrem.com</u>

COLOR SENSOR

VI. BLOCK DIAGRAM

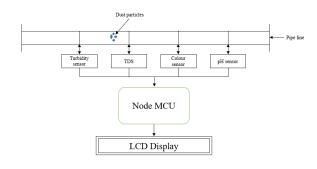


Fig.1 Block Diagram

IV. CIRCUIT DIAGRAM

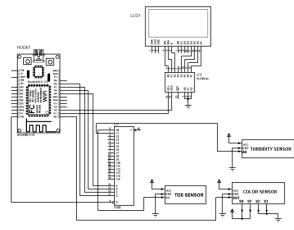


Fig.2 Oil dust indicator

VII. WORKING

First of all, three types of sensors are used in the sensor. A color sensor works by using its light source to illuminate an object and then detecting the reflected light through photodetectors sensitive to red, green, and blue wavelengths. These photodetectors, often with the help of color filters, measure the intensity of each color component. The sensor processes these measurements to determine the object's color, outputting the result in a usable format, such as RGB values or color codes, which can be utilized in various applications like industrial automation, consumer electronics, and environmental monitoring. Then, A Total Dissolved Solids (TDS) sensor measures the concentration of dissolved solids in a liquid by assessing its electrical conductivity. When submerged in the liquid, the sensor's electrodes pass a small electrical current through the solution. Since dissolved solids like salts and minerals conduct electricity, the sensor measures the conductivity, which is directly proportional to the TDS level. The sensor then converts this conductivity reading

DOI: 10.55041/IJSREM36867



into a TDS value, typically expressed in parts per million (ppm), providing a measure of the water's purity or quality. A turbidity sensor measures the cloudiness or haziness of a liquid by detecting the amount of light scattered by suspended particles. The sensor emits a light beam into the liquid and uses a photodetector positioned at an angle to measure the intensity of light scattered by the particles. The higher the turbidity, the more light is scattered, and the sensor converts this measurement into a turbidity value, typically expressed in Nephelometric Turbidity Units (NTU). This information is essential for monitoring water quality in various applications, including environmental testing and wastewater treatment. Overall, the integration of these sensors into an oil dust indicator system provides a comprehensive approach to monitoring oil quality and detecting contaminants, helping maintain equipment to performance and prolonging the lifespan of machinery.

VIII. TESTS AND RESULTS




Fig.3 Project Model

Machine Learning for Adaptive Lighting: Implement machine learning algorithms to adapt the lighting system based on user preferences and historical data.

IX. FUTURE SCOPE

The future scope for oil dust indicators is bright, with advancements in IoT integration, sensor technology, AI, and machine learning enhancing their accuracy and predictive capabilities. These indicators will play a critical role in real-time monitoring, predictive maintenance, and environmental protection by detecting contaminants and oil spills. Improvements in miniaturization and cost reduction will make them more accessible and portable, enabling widespread use in various industries for better machinery maintenance and environmental compliance.

X. CONCLUSION

In conclusion, the development and implementation of oil dust detectors represent a significant advancement in maintenance and monitoring practices for industrial equipment and machinery. These detectors provide a reliable and efficient means of assessing oil quality and detecting contaminants, such as dust and particulate matter, that can lead to equipment wear and failure. By enabling proactive maintenance strategies, oil dust detectors help reduce downtime, extend equipment lifespan, and improve overall operational efficiency. They also contribute to environmental protection by minimizing the risk of oil leaks and spills. Looking ahead, the future of oil dust detectors holds great promise. Advancements in sensing technologies, integration with IoT platforms, and the application of artificial intelligence are expected to further enhance the capabilities and effectiveness of these detectors. This will enable industries to achieve even greater levels of efficiency, reliability, and sustainability in their operations. By integrating these sensors with IoT capabilities, the system enables real-time monitoring and analysis of oil quality data. This allows for proactive maintenance strategies, minimizing downtime and reducing maintenance costs.

XI. REFERENCE

[1] Timofeeva, S. S., and M. A. Murzin. "Assessing the environmental risk of mining enterprises by the integral indicator of dust emission." *IOP Conference Series: Earth and Environmental Science*. Vol. 408. No. 1. IOP Publishing, 2020.

[2] Timofeeva, S. S., & Murzin, M. A. (2020). Assessing the environmental risk of mining enterprises by the integral indicator of dust emission. In *IOP Conference Series: Earth and Environmental Science* (Vol. 408, No. 1, p. 012067). IOP Publishing.

[3] Timofeeva, S. S., and M. A. Murzin. "Assessing the environmental risk of mining enterprises by the integral indicator of dust emission." In *IOP Conference Series: Earth and Environmental Science*, vol. 408, no. 1, p. 012067. IOP Publishing, 2020.

[4] Timofeeva, S.S. and Murzin, M.A., 2020. Assessing the environmental risk of mining enterprises by the integral indicator of dust emission. In *IOP Conference Series: Earth and Environmental Science* (Vol. 408, No. 1, p. 012067). IOP Publishing.

[5] Timofeeva SS, Murzin MA. Assessing the environmental risk of mining enterprises by the integral indicator of dust emission. InIOP Conference Series: Earth and Environmental Science 2020 (Vol. 408, No. 1, p. 012067). IOP Publishing.



[6] Liu, Hao, et al. "Effects of different factors on the minimum ignition temperature of the mixed dust cloud of coal and oil shale." *Journal of Loss Prevention in the Process Industries* 62 (2019): 103977.

[7] Wang, Junfeng, et al. "Experimental study on whether and how particle size affects the flame propagation and explosibility of oil shale dust." *Process Safety Progress* 38.3 (2019): e12075.