

# Precision Targeting Companion: Empowering Marksmen with Smart Rifle Scopes

Bhuvan Kolambkar, Prathmesh Pednekar, Shubham Savale, Sahil Shirdhankar, Prof. Surendra Sutar Department of Electronics and Telecommunication Engineering, Rajiv Gandhi Institute of Technology, Andheri.

*Abstract*—In the realm of modern warfare, the ability to swiftly identify and engage adversaries with precision is indispensable. This paper outlines our objective to contribute to this paradigm shift by undertaking a comprehensive exploration, and design, of accessories crucial for rifles, including smart scopes, automatic triggers, and intelligent magazines. Moreover, this paper introduces a groundbreaking innovation - the Precision Targeting Companion, an intuitive system integrated into rifle scopes, aimed at elevating the effectiveness and accuracy of marksmanship in dynamic combat scenarios.

At its core, this system is a testament to the fusion of advanced technology with human ingenuity. By harnessing the power of cutting-edge image processing and predictive analytic, the Precision Targeting Companion offers marksmen a seamless and intuitive interface for detecting potential threats and predicting bullet trajectories in real-time.

Yet, beyond its computational prowess, this system embodies a deeper understanding of the challenges faced by soldiers and law enforcement officers on the front-lines. It is a trusted companion, empowering users with the confidence to make split-second decisions in high-pressure situations.

Key features of the Precision Targeting Companion include:

1. Swift identification of threats: Leveraging sophisticated image processing algorithms, the system swiftly identifies adversaries within the user's line of sight, providing crucial situational awareness. 2. Predictive guidance: Through intricate calculations and analysis, the system predicts bullet trajectories, enabling marksmen to make informed decisions and engage targets with precision. 3. Intuitive assistance: The system's user-friendly interface overlays visual cues on detected targets and cross-hair alignment, offering intuitive guidance and facilitating seamless target tracking.

In essence, the Precision Targeting Companion represents more than just a technological advancement; it is a testament to the enduring partnership between man and machine, working in harmony to safeguard lives and achieve mission success on the battlefield.

Keywords: Precision Targeting Companion, Smart Rifle Scopes, Human-Centric Design, Tactical Engagement, Threat Detection, Predictive Guidance.

### I. INTRODUCTION

## A. Background and Motivation

In modern era of defense and security, the evolution of firearm technology has been pivotal in enhancing the capabilities of military and law enforcement personnel. The quest for precision targeting systems has been a longstanding pursuit, driven by the imperative to effectively identify and neutralize threats while minimizing collateral damage. Traditional methods of manual target acquisition have given way to advanced computerized systems, offering real-time assistance in detecting and engaging adversaries.

One notable advancement in this field is the development of automated target acquisition systems integrated into rifle scopes. While these systems have demonstrated commendable accuracy and efficiency, they often suffer from limitations such as high computational complexity and susceptibility to environmental factors. Additionally, some existing solutions may lack adaptability to diverse operational scenarios, restricting their effectiveness in dynamic combat environments.

The motivation behind our project, the Enhanced Target Acquisition System with Guided Trigger, stems from a commitment to address these shortcomings and usher in a new era of precision targeting capabilities. Through rigorous research and innovation, we aim to deliver a solution that not only enhances the speed and accuracy of target acquisition but also ensures robust performance across various operational conditions. By leveraging cutting-edge technologies such as advanced image processing algorithms and predictive analytics, our system seeks to overcome the challenges posed by traditional methods and offer a more intuitive and reliable approach to marksmanship.

Furthermore, our project places a strong emphasis on usercentric design, prioritizing the seamless integration of technology with human intuition and expertise. By providing intuitive guidance and real-time feedback, we seek to empower marksmen with the confidence and capability to make informed decisions in high-pressure situations.

In summary, the Enhanced Target Acquisition System with Guided Trigger represents a significant step forward in the evolution of firearm technology, offering military and law enforcement agencies a potent tool for enhancing operational effectiveness and ensuring mission success. With a focus on innovation, reliability, and user-centric design, we endeavor to set new standards in precision targeting and contribute to the advancement of defense capabilities on the modern battlefield.

The contemporary landscape of military engagements demands a continuous evolution of weaponry and equipment to ensure the utmost effectiveness and precision on the battlefield. While conventional firearms equipped with optical scopes have been the standard, recent advancements in technology, such as the introduction of ballistic computer scopes by private

entities, and the portrayal of futuristic electronic guns in popular media, have set the stage for a trans-formative shift



towards electronic rifles (E-rifles).

In the context of these developments, the importance of this research stems from the imperative for nations, including India, to attain self-reliance in the design and deployment of cutting-edge military technologies. The current reliance on traditional mechanical guns with optical scopes underscores the potential for increased accuracy, efficiency, and tactical advantage offered by E-rifles. This paradigm shift is further accentuated by ongoing projects like F-INSAS, where concerted efforts are being made to explore the future of soldier equipment technology.

The motivation for this research is rooted in the recognition of the critical gaps in the existing arsenal of military firearms and the pressing need to address them. The advent of electronic rifles presents an opportunity to revolutionize not only the weaponry itself but also the tactical capabilities of soldiers in the field. The envisioned accessories, including smart scopes, automatic triggers, and intelligent magazines, hold the potential to redefine the dynamics of engagements by providing soldiers with unprecedented tracking, targeting, and shooting capabilities.

Moreover, the integration of electronic rifles aligns with the broader objective of enhancing national security by ensuring that military forces are equipped with state-of-the-art technology. The pursuit of this research is not just a response to technological trends but a proactive effort to position India at the forefront of innovations in military equipment.

In summary, the background and motivation for this research are grounded in the need to bridge technological gaps, exploit the potential of emerging electronic rifle technology, and contribute to India's self-reliance in the realm of advanced military equipment, ultimately bolstering the capabilities of armed forces for the challenges of the future battlefield..

## B. Objectives

The primary goals of our research are as follows:

Enhancing Target Tracking: Develop a system enabling soldiers to accurately track and target moving enemies in challenging battlefield conditions, mitigating distractions caused by the soldier's movements or breathing.

Precision Shooting Assistance: Create technology that automates assistance for soldiers, ensuring precise shots and consistently achieving the goal of "one shot, one kill."

Increasing Battlefield Effectiveness: Enhance battlefield effectiveness by minimizing the risk of losing sight of the enemy, thereby increasing the probability of successful engagements.

Ammunition Management: Implement a system to monitor the number of rounds in the soldier's weapon, providing timely alerts when ammunition is running low or the magazine is empty..

## II. LITERATURE REVIEW

## A. Overview of Existing Targeting Systems

Targeting systems form the backbone of modern military and security operations, playing a pivotal role in determining the outcome of engagements. Traditional approaches, relying on mechanical guns equipped with optical scopes, have long been the standard. However, recent technological advancements and the pursuit of innovation have given rise to a dynamic landscape of targeting systems that transcend the limitations of their predecessors.

The introduction of ballistic computer scopes, as explored in "The Army's New Rifle Scope Can Predict the Path of a Bullet" (2022) by Kyle Mizokami, exemplifies the continuous quest for increased accuracy and efficiency in marksmanship. This article highlights a novel rifle scope with the ability to predict the path of a bullet, presenting a shift towards a more technologically sophisticated and automated approach to targeting.

Additionally, "Automatic Visual Gun Detection Carried by A Moving Person" (2020) by Rajib Debnath and Mrinal Kanti Bhowmik underscores the expanding scope of targeting beyond stationary subjects. The paper delves into the methodology of automatic visual gun detection, particularly in the context of individuals in motion. This expansion in capability reflects a recognition of the dynamic and unpredictable nature of contemporary security challenges.

### B. Advances in Automation

Advances in automation represent a cornerstone in the evolution of targeting systems, promising heightened accuracy, responsiveness, and adaptability. The surveyed literature unveils a spectrum of innovations that leverage automation to enhance the functionalities of various components within targeting systems.

The integration of predictive algorithms and technological advancements within rifle scopes is exemplified in "The Army's New Rifle Scope Can Predict the Path of a Bullet" (2022). This pioneering approach not only automates the calculations involved in predicting bullet trajectories but also holds the potential to adapt dynamically to changing conditions, a critical feature in dynamic combat scenarios.

Furthermore, the patent application "Rifle scope including a circuit configured to track a target" (2013) by Lupher et. al introduces an automated tracking mechanism within a rifle scope. The circuit configuration described implies an ability to autonomously follow and adjust to a designated target, minimizing the burden on the shooter and optimizing the efficiency of the targeting process.

In the realm of firearm accessories, "Heads up display for a gun scope of a small arms firearm" (2014) by McHale et. al explores the automation of information display mechanisms within gun scopes. This advancement introduces a heads-up display that integrates essential information directly into the shooter's line of sight, reducing the need for manual adjustments and allowing for a more streamlined and automated shooting experience.

Lastly, the focus on precision-guided munitions in "Precision Guided Munition" (2011) by Thiesen et. al represents the pinnacle of automation in targeting. These munitions leverage advanced guidance systems to autonomously navigate and adjust their trajectory, culminating in unparalleled accuracy.



This automation ensures that the munitions can adapt in real-time to changing conditions, significantly increasing the probability of hitting designated targets with precision.

In conclusion, the collective findings from the literature survey underscore a transformative era in targeting systems, where automation is not only optimizing existing functionalities but also expanding the scope of what is achievable. These advances hold the promise of reshaping the landscape of military and security operations by providing enhanced accuracy, adaptability, and overall effectiveness in targeting.

### III. METHODOLOGY

### A. System Architecture

System Architecture:

The Smart Rifle Scope is designed as a sophisticated integration of hardware and software components, leveraging advanced sensors, processors, and algorithms to provide enhanced targeting capabilities. The architecture encompasses the following key components:

1. Sensors: - MPU6050 (Gyro and Temperature Sensor): This sensor provides precise information about the rifle's orientation and temperature, aiding in compensating for environmental factors and ensuring accurate target tracking.

- VL53L0X (Time-of-Flight Distance Sensor): With a rangefinding capability of up to 2 meters, this sensor contributes to distance measurement, crucial for assessing the target's position and optimizing shot accuracy.

- RPi Camera: The Raspberry Pi camera captures live video feed, forming the foundation for the visual tracking system. It interfaces with the image processing algorithms to identify and track targets in real-time.

- Servo Motor: The servo motor is responsible for automating the trigger mechanism. It receives signals based on the alignment of the visual tag with the target, ensuring precise and timely triggering.

2. Processors: - Raspberry Pi (Central Processing Unit): As the central processing unit, the Raspberry Pi processes data from the sensors and manages the execution of image processing algorithms. It serves as the brain of the Smart Rifle Scope, coordinating various functionalities.

3. Software Algorithms: - Target Tracking Algorithm: An advanced algorithm processes the live video feed from the RPi camera, detecting and tracking the identified target using techniques such as image recognition, contrast detection, and texture analysis.

- Adaptive Detection Algorithm: This algorithm dynamically adjusts the sensitivity of the tracking system based on the video's contrast levels. It selects high sensitivity for low-contrast scenarios and low sensitivity for high-contrast situations, optimizing tracking performance.

- Distance Measurement Algorithm: Utilizing data from the VL53L0X sensor, this algorithm calculates the precise distance to the target, contributing to accurate shot placement.

- Trigger Automation Algorithm: The software includes an algorithm that interprets the alignment of the visual tag with

the target and sends signals to the servo motor for automated triggering.

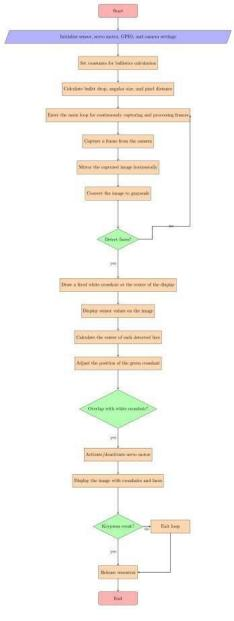


Fig. 1. Flowchart

Figure 1 states the chart of the overall flow of the program.

4. Display: - A display unit provides real-time feedback to the shooter. It showcases critical parameters, including target distance, environmental temperature, and system status, ensuring situational awareness and informed decision-making.

The proposed architecture seamlessly integrates these components, forming a cohesive system that combines sensor inputs, sophisticated algorithms, and responsive actuators. This synergy empowers the Smart Rifle Scope to deliver precise targeting, adaptability to varying shooting conditions, and an enhanced user experience on the battlefield.



International Journal of Scientific Research in Engineering and Management (IJSREM)

Volume: 08 Issue: 05 | May - 2024

SJIF Rating: 8.448

ISSN: 2582-3930

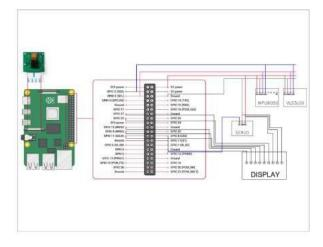


Fig. 2. Circuit diagram

As per the flowchart and the working of the project, figure 2 shows the connections between the components used.

# B. Data Collection

In the program we use Haar Cascade classifier for face detection. the haar cascade is and algorithm that can detect objects in images , irrespective of their size in image. This algorithm is simple and can run in real time. We also use Open CV 2 (Open Source Computer Vision Library). It is an open source computer vision and machine learning software library. We us this for the detection of the face and it has previous datasets that helps in making the face detection and data collection easier. The real time data in collected using a Pi camera as stated earlier and because of the haar cascade that can run in real time it helps us in detecting the face and process the further work of applying the visual tag and targeting the enemy.

# IV. TECHNOLOGY INTEGRATION

# A. Image Processing and Recognition

In the context of the Smart Rifle Scope, image processing techniques play a pivotal role in target identification and tracking. The Image Processing and Recognition subsystem employs a sophisticated algorithm that analyzes the live video feed from the RPi camera to discern and track the identified target. This algorithm incorporates multiple techniques:

Image Recognition: The system utilizes image recognition algorithms to identify and differentiate the target from the surrounding environment. Pattern recognition and feature extraction contribute to the accuracy of target identification, ensuring that the system can distinguish the target even in complex scenarios.

Contrast Detection: Image processing techniques for contrast detection enhance the system's ability to discern targets against varying backgrounds. This is particularly valuable in scenarios with dynamic lighting conditions or camouflage, where contrast becomes a critical factor in accurate target identification. Texture Analysis: Incorporating texture analysis enhances the system's capability to differentiate between surfaces, aiding in the identification of targets with unique textures against diverse backgrounds.

# B. Sensor Integration

The Smart Rifle Scope integrates various sensors to collect both environmental and target-specific data, contributing to the overall system performance. The Sensor Integration subsystem includes the following components:

MPU6050 (Gyro and Temperature Sensor): This sensor provides real-time information about the rifle's orientation and environmental temperature. The gyroscope data aids in compensating for any movements or tilts, ensuring accurate target tracking even in dynamic scenarios.

VL53L0X (Time-of-Flight Distance Sensor): The distance sensor contributes essential data about the target's range, enabling the system to calculate precise shot trajectories and optimize accuracy based on the target's distance.

RPi Camera: While primarily serving as the primary source of visual data, the RPi camera also functions as a sensor, capturing live video feed for analysis and target tracking.

Contributions to Overall System Performance:

The integration of these sensors is crucial for enhancing the overall system performance:

Environmental Adaptability: The gyroscope and temperature data from the MPU6050 sensor enable the system to adapt to varying environmental conditions, compensating for factors like rifle movement or temperature changes that might impact targeting accuracy.

Distance Precision: The distance sensor's data from the VL53L0X allows the system to calculate precise shot trajectories based on the target's distance. This information contributes significantly to optimizing shot accuracy.

Real-time Decision Making: The collective data from all integrated sensors provides real-time insights to the Smart Rifle Scope, facilitating rapid and informed decision-making during engagements.

In summary, the seamless integration of image processing techniques and machine learning algorithms for target identification, coupled with the diverse sensor data for environmental and target-specific inputs, creates a robust and adaptive Smart Rifle Scope system. This integration ensures high accuracy in target recognition, tracking, and overall performance in a variety of shooting scenarios.

# V. RESULTS AND ANALYSIS

# RESULTS AND ANALYSIS OF SHOOTING ACCURACY TEST

# Image Description

The provided image 3 is a composite of several photographs, each depicting the outcome of a shooting test conducted at varying distances, from 1M to 3M. The central portion of the image is a ruler placed adjacently for measurement of the shot impact on the target. The individual photos illustrate the bullet impact points, each marked with different color. The 2M range image shown above in the figure 3 is the best shot when it was

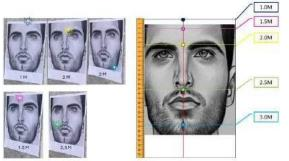


nternational Journal of Scientific Research in Engineering and Management (IJSREM)

Volume: 08 Issue: 05 | May - 2024

SJIF Rating: 8.448

ISSN: 2582-3930



ATTEMPT 3

Range (Meter)	Deviation (mm) X axis	Deviation (mm) Y axis
1	7	30
1.5	8	24
2	5	0
2.5	-8	-90
3	12	-168

 TABLE III

 ATTEMPT 3 VALUES OF IMPACTS

### Accuracy and Precision:

the first trial run of the gun and scope. It becomes difficult to determine the accuracy because of the limitations of the gun but when a high end or even a proper gun weapon is used it would largely affect the horizontal deviation that is seen in the images as well as range will depend on the gun as well as the sensor. We did several trial runs for the gun and the scope at these specified ranges, specifically 1m, 1.5m, 2m, 2.5m, 3m. This helped us in finding the overall deviation that is seen in actual shot impact and in the projected impact.

Fig. 3. Result spots at different distance

### Analysis

The objective of the shooting test was to hit a target at the center of the fore head, but the results indicate a deviation from the target at all tested distances. The ruler in the image facilitates precise measurement of the distance from the intended target point. We can see various other tries that we did in the tables below. The figure 3 shows the first trial images. These values and the rest are recorded in the tables below with their deviations on hte X axis and the Y axis. The values can be seen as follow:

ATTEMPT 1	L

Range (Meter)	Deviation (mm) X axis	Deviation (mm) Y axis
1	5	55
1.5	8	35
2	2	0
2.5	-10	-95
3	15	-165

TABLE I

 ATTEMPT 1 VALUES OF IMPACTS

## ATTEMPT 2

Range (Meter)	Deviation (mm) X axis	Deviation (mm) Y axis
1	8	45
1.5	9	25
2	3	0
2.5	-15	-90
3	17	-170

TABLE II ATTEMPT 2 VALUES OF IMPACTS

- The closest range of 2m shows the least deviation, suggesting better control and accuracy at this distance. We analyzed from the above observation values that the scope is better working at the range of 2 meters it is also because of the sensor limitations that the sensor has range of only 2 meters and hence the deviation but this can be overcome with using an high end sensor that can take distance reading of longer distances.
- The precision of the scope and the gun is pretty high as the difference between the readings of the shot fired in all the attempts the impacts showed very lesser deviation from the previous points. For example, in I and II the values have changed from -5 mm to +5 mm this shows that this is about 99.7% precision. Similarly, in III and ?? the values change ranges from -26mm on Y axis to +10 mm on X axis which makes the precision of about 98.63%. On an average we can say or it is safe to say that the precision of the scope is 95% +
- In the overall analysis it the precision is way good but the accuracy depends on the gun as well as the sensor that can detect the longer distance.

*Rendered model images:* Below are the images of the gun model, our smart rifle scope and the magazine counter that are rendered in the rendering software and modeled in ht 3D modeling software



Fig. 4. Rendered Gun Model with Smart rifle scope and Round counter-Front

Actual model images: Below are the actual images our project with the smart scope, magazine round counter with the gun model.



nternational Journal of Scientific Research in Engineering and Management (IJSREM)

Volume: 08 Issue: 05 | May - 2024

SJIF Rating: 8.448

ISSN: 2582-3930



Fig. 5. Rendered Gun Model with Smart rifle scope and Round counter-Top



Fig. 6. Actual Gun Model with Smart rifle scope and Round counter-Front

# VI. DISCUSSION

## A. Implications and Benefits

The potential impact of Smart Rifle Scopes on military and civilian applications is very drastic. Addressing the ethical considerations and potential concerns as this is a defense military related project this information needs to be used for proper usage. The benefits of the project can be listed as follows:

- Helps in targeting enemies even with small interruptions like user breathing, etc.
- Helps in counting the rounds of the gun and stay alerted.
- Stay updated on the various parameter like distance and temperature, etc.



Fig. 7. Actual Smart Rifle Scope's sophisticated look

# B. Limitations

There are certain limitations and their solutions that can be listed as below:

- **Higher End Sensor:**Using a higher end sensor the range detection will be proper and adequate according to the gun. The sensor should be able to detect range that is more than the gun's range to get adequate data to detect the target and visual tag more easily.
- Velocity Adjustments: Make adjustments of the values of the gun as per the gun model. Since this gun model was developed by us it has less range and it is non- lethal so cannot overcome the drag and wind speed.

### VII. FUTURE SCOPE

- **Increasing Battery life:** Currently the scope need =s to be connected to external power source and this makes it usable only for demonstration. SO we'll be attaching a power source integrated with the model itself so as to not run- out and extend the usage time of the scope and also make it non bulky and sophisticated at the same time.
- Increasing usage area: We'll be using various other models to make it more efficient like using TUVD-CSA model to detect weapons holding targets and work accordingly. We will further upgrade the impact area of the smart rifle scope by detecting moving enemies helping the user to use the smart scope for various other operations and in the dynamic battlefield.
- Ejecting mechanism for the magazine: When the whole magazine round is used up it will help the user to keep a track as a screen is provided for the round count of the magazine and after the rounds are all used it up the user will come to know about it.

## VIII. CONCLUSION

The successful development of the smart rifle scope has potentially impacted the accuracy of the shots that are fired and also help in automatically detecting the target according to the face detection model used in the program and hence increasing the overall efficiency of the rifles shots being fired with minimal human intervention. Also the magazine count would help in automatically detecting the number of rounds that can be fired and help in keeping in record the number of shots remaining and alerting the soldier at the same time.

## IX. REFERENCES

### REFERENCES

- [1] Mizokami, K., "The Army's New Rifle Scope Can Predict the Path of a Bullet," *Popular Mechanics*, January 28, 2022.
- [2] Debnath, R., Bhowmik, M. K., "Automatic Visual Gun Detection Carried by A Moving Person," *IEEE Rupnagar Conference*, November 26-28, 2020, pp. 100-110.
- [3] McHale et. al, "Heads up display for a gun scope of a small arms firearm," U.S. Patent Application, July 3, 2014.
- [4] Lupher et. al, "Rifle scope including a circuit configured to track a target," *U.S. Patent Application*, October 31, 2013.
- [5] Thiesen et. al, "Precision Guided Munitions," U.S. Patent Application, August 16, 2011.



# X. ACKNOWLEDGMENTS

It is indeed a matter of great pleasure and proud privilege to be able to present this project on "Smart Rifle Scope - A Comprehensive Analysis of Automated Targeting Systems". We would like to express our regards and gratitude to the Principal Dr. Sanjay U. Bokade and Head of Department Dr. Sanjay. D. Deshmukh. The completion of this project work is a milestone in student life and its execution is inevitable in the hands of a guide. We are highly indebted to the project guide Prof. Surendra Sutar for his invaluable guidance and appreciation for giving from and substance to this report. It is due to his enduring efforts, patience and enthusiasm, which has given a sense of direction and purposefulness to this project and ultimately made it a success. We would also like to tender our sincere thanks to the staff members for their cooperation.