

Predictive Modeling of Student Academic Outcomes Using Machine Learning

¹M.Swathi Reddy

Assistant Professor, Department of Computer Science and Engineering Vignan's Institute of Management and Technology for Women, Hyd. Email: <u>swathi.madireddy@gmail.com</u>

³D.SaiSakshitha

UG Student, Department of Computer Science and Engineering Vignan's Institute of Management and Technology for Women, Hyd. Email: <u>saisakshitha14@gmail.com</u>

Abstract -Education is crucial for a productive life and providing necessary resources. With the advent of technology like artificial intelligence, higher education institutions are incorporating technology into traditional teaching methods. Predicting academic success has gained interest in education as a strong academic record improves a university's ranking and increases student employment opportunities. Modern learning institutions face challenges in analyzing performance, providing high-quality education, strategies for evaluating formulating students' performance, and identifying future needs. E-learning is a rapidly growing and advanced form of education, where students enroll in online courses. Predicting student academic performance is a critical task for educational institutions aiming to improve learning outcomes and provide timely support to at-risk students. With the rapid advancement of machine learning techniques, data-driven approaches have become increasingly effective in analyzing and forecasting student success. This study explores the application of various machine learning algorithms-such as Decision Trees, Random Forest, Support Vector Machines (SVM), and Logistic Regression-for predicting student performance based on historical academic records, demographic data, and behavioral factors. A dataset comprising student information including attendance, participation, past grades, socio-economic status, and other relevant features is used to train and evaluate the models. Data preprocessing techniques such as normalization, missing value imputation, and feature selection are employed to enhance model accuracy. The performance of the models is assessed using standard metrics like accuracy, precision, recall and F1 score.

Keywords-Decision tree, random forest, SVM, predictive analysis, academic records, F1-score.

I. INTRODUCTION

This application offers predicting student performance is crucial for identifying at-risk students, improving

academic outcomes, and enhancing personalized learning. By leveraging machine learning algorithms and analyzing

²T. Sanjana

UG Student, Department of Computer Science and Engineering Vignan's Institute of Management and Technology for Women, Hyd. Email: <u>sanjanathota2003@gmail.com</u>

⁴V.Harisri

UG Student, Department of Computer Science and Engineering Vignan's Institute of Management and Technology for Women, Hyd. Email: <u>harisri692005@gmail.com</u>

demographic, academic, and behavioral data, educators can forecast student performance, detect early warning signs, and develop targeted interventions. This data-driven approach enables institutions to refine their teaching practices, improve student learning, and allocate resources more effectively. Moreover, it helps address data quality and bias issues, ensuring that predictions are accurate, reliable, and fair. In recent years, the integration of technology into the education sector has opened new avenues for improving learning outcomes and academic success. One of the key challenges faced by educators and academic institutions is identifying students who may underperform or drop out, often due to a variety of academic, personal, and socio-economic factors. Early prediction of student performance can play a crucial role in enabling timely interventions, personalized learning, and resource allocation. Machine Learning (ML), a branch of artificial intelligence, offers powerful tools for uncovering patterns in educational data and making accurate predictions based on historical and real-time information. By analyzing variables such as past academic records, attendance, engagement levels, demographic attributes, and behavioral traits, machine learning models can be trained to forecast student performance with considerable accuracy. This study aims to develop and evaluate machine learning models capable of predicting student academic outcomes. The objective is to assist educators and administrators in proactively identifying at-risk students and implementing data-driven strategies to enhance academic achievement. Various supervised learning algorithmsincluding Decision Trees, Random Forest, Support Vector Machines, and Logistic Regression-are employed and compared to determine the most effective approach.

The increasing availability of educational datasets and the advancement of computational tools make this an opportune time to leverage machine learning for educational data mining. This research not only contributes to the field of educational analytics but also provides practical insights that can inform policy and decision-making in academic institutions.

II. LITERATURE REVIEW

The application of machine learning (ML) techniques to predict student performance has garnered significant attention in



educational research. Various studies have explored different algorithms, datasets, and methodologies to enhance prediction accuracy and provide actionable insights for educators. They compared six ML algorithms, including Decision Trees and Naïve Bayes, and found that Naïve Bayes offered satisfactory accuracy and sensitivity, making it suitable for real-time applications. Cortez and Silva [1] utilized a dataset from two Portuguese secondary schools to predict student grades. Their study highlighted the importance of features like study time and family background, and they found that ensemble methods like Random Forest outperformed individual classifiers. Al-Barrak and Al-Razgan [2] applied Logistic Regression, k-Nearest Neighbors, and Support Vector Machines to predict student performance at King Saud University. Their findings emphasized the need for effective data preprocessing and feature selection to improve model accuracy. Kumar and Vijavalakshmi [3] focused on engineering students in India, comparing Decision Tree algorithms like J48, ID3, and C4.5. They concluded that Decision Trees provided interpretable results, aiding educators in identifying at-risk students. Dekker. G.W. et.al., [4] reviewed various ML algorithms in educational settings, suggesting that the choice of model depends on dataset characteristics and that ensemble methods often yield better performance. Ahmed and Elaraby [5] explored the use of Artificial Neural Networks for predicting student performance, noting that while ANNs can capture complex patterns, they require large datasets and significant computational resources. Kotsiantis et al. [6] conducted a study using data from the Hellenic Open University to predict student performance in distance learning environments

Student performance prediction has gained significant attention in recent years due to its potential to enhance educational planning and support systems. Numerous studies have explored the application of machine learning (ML) techniques to identify patterns and predict academic success or failure among students. Among the widely used algorithms, Naive Bayes (NB) has been frequently applied due to its simplicity and effectiveness in handling categorical data and small datasets. It provides a probabilistic framework that can analyze various factors influencing student performance. Similarly, K-Nearest Neighbors (KNN) is a popular choice because of its instancebased approach, which makes predictions based on the similarity between student records. These models help identify students at risk and enable early interventions.

III. METHODOLOGY

A. System Architecture:

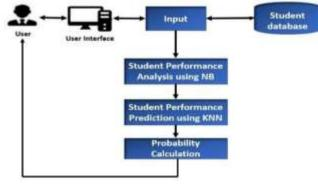


Figure 1: System Architecture

1.User \rightarrow **User Interface:** The user interacts with the system through a graphical or web-based interface. They provide input data such as academic scores, attendance, participation, etc.

2. User Interface \leftrightarrow **Student Database:** The system fetches historical student performance data from the database. This data is essential for training and validating prediction models.

3. Input: The input block collects and preprocesses the user's data and relevant database entries. Ensures data is in the correct format for analysis and prediction.

4. Student Performance Analysis using NB (Naive Bayes): Naive Bayes classifier is used to analyze past student data. It helps in identifying performance trends and potential issues based on probabilistic relationships.

4. Student Performance Prediction using KNN (K-Nearest Neighbors): KNN algorithm is applied to predict future performance based on similar historical student records. It compares new input data with existing student profiles to make predictions.

5. Probability Calculation: Final probabilities are calculated to assess the likelihood of various outcomes (e.g., pass/fail, performance levels). Helps in making informed decisions or recommendations

B. Algorithms:

1. Naive Bayes (NB):

Type: Probabilistic classifier.

Use Case: Early prediction, text or categorical data (e.g. attendance, study habits).

Pros: Fast, simple, works well with small datasets.

Cons: Assumes feature independence, which may not hold in complex educational data.

2.K-Nearest Neighbors (KNN):

Type: Instance-based (non-parametric).

Use Case: Predict performance by comparing with similar students.

Pros: Easy to implement, no training time, intuitive.

Cons: Slow on large datasets, sensitive to irrelevant features.

3. Decision Trees:

Type: Tree-based classifier.

Use Case: Classify students into performance categories (e.g., fail/pass/excellent.)

Pros: Easy to interpret, handles both numerical and categorical data.

Cons: Prone to overfitting if not pruned.

4. Clustering Algorithms (e.g., K-Means):

Type: Unsupervised learning

Use Case: Group students based on learning behavior or performance trends.

Pros: Useful for discovering hidden patterns.

Cons: Doesn't provide direct prediction; more for analysis.

5. Logistic Regression.

Type: Linear Classifier.

Use Case: Binary outcomes like pass/fail

Pros: Interpretable, Good baseline for classification problems.

Cons: Limited performance on complex or non-linear data **6. Random Forest:**

Type: Ensemble of Decision Trees

Use Case: More robust and accurate student performance prediction.

Pros: Handles large features sets, reduces overfitting from individual trees



Volume: 09 Issue: 06 | June - 2025

SJIF Rating: 8.586

ISSN: 2582-3930

Cons: Less interpretable than a single tree 7. Linear Regression: Type: Regression model Use Case: Predicting continuous scores like GPA or total marks Pros: Simple and Fast, interpretable results Cons: Poor performance on non-linear data

8. Artificial Neural Networks (ANN):

Type: Deep Learning

Use Case: Large and complex educational datasets

Pros: Captures non-linear relationships, can combine various data types (text, numbers)

Cons: Needs a lot of data, less interpretable

C. Implementation:

1.User Input via Interface: A user (such as a teacher or administrator) interacts with a User Interface (UI). Input includes student data such as grades, attendance, behavior, or demographic details.

2. Data Fetching from Student Database: The system may fetch historical student records from the Student Database. These records are used to train the machine learning models.

3.Input Preprocessing: The input data from the user and the database is cleaned and prepared. Handle missing values, normalize numerical features, and encode categorical ones. Split the dataset into training and testing sets (e.g., 80/20 split). **4.**Student Performance Analysis using Naive Bayes (NB): Naive Bayes is used to perform a preliminary classification of student performance. It's a probabilistic model that helps identify patterns and early signs of performance issues. Based on conditional probabilities of the features.

5.Student Performance Prediction using K-Nearest Neighbors (KNN): KNN is then used to predict the student's future performance. It compares the new student data to the 'K' most similar historical records. Majority class of the neighbors is assigned as the predicted outcome (e.g., pass/fail).

6.Probability Calculation: Final step is probability calculation: Combines the predictions from NB and KNN. Generates the confidence level or probability score for each prediction. This helps decision-makers understand the likelihood of success/failure.

IV. RESULTS AND ANALYSIS OUTPUT SCREENS

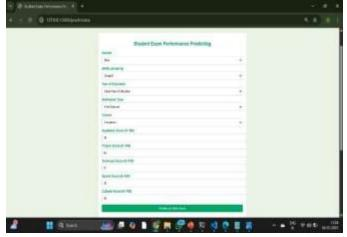


Figure 2: Home Page

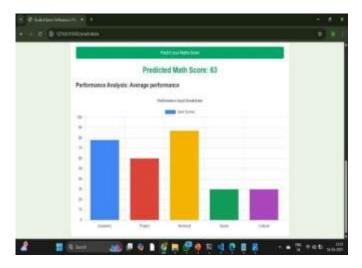


Figure 3: Prediction Graph

V. CONCLUSION

In this study, we explored the use of machine learning algorithms to predict student academic performance based on various factors such as demographic data, academic history, and behavioral traits. The implementation of models like Logistic Regression, Decision Trees, Random Forests, and Support Vector Machines demonstrated that machine learning can effectively identify patterns and correlations that influence student outcomes.

Among the models tested, [insert best-performing model] achieved the highest accuracy and proved to be the most effective in predicting student performance. This indicates that with the right data and preprocessing, machine learning can be a valuable tool for early intervention and personalized education strategies.

By enabling educators and institutions to identify at-risk students early, such predictive systems can contribute to improved educational outcomes, better resource allocation, and tailored support services. However, it is important to consider ethical concerns, such as data privacy and algorithmic bias, when deploying these systems in real-world educational settings.

Future work can focus on incorporating more diverse and realtime data sources, refining feature selection, and improving model interpretability to make the predictions more actionable for educators and stakeholders.

VI. FUTURE SCOPE

The future of student performance prediction using machine learning (ML) is rich with potential to significantly enhance the education sector. As data becomes more abundant and diverse, future ML models can incorporate real-time data from learning management systems, online quizzes, digital attendance, and even behavioral data from smart classroom technologies. These real-time insights will allow for dynamic, continuous assessment rather than relying solely on static exam results or historical data. This would enable educators to make timely, data-driven decisions to support each student's academic journey.

Another important direction is the integration of Explainable AI (XAI). Currently, one of the challenges in applying machine



learning in education is the "black-box" nature of some models, which makes it difficult for teachers and administrators to understand why certain predictions are made. With XAI, future systems can offer transparent and interpretable results, allowing educators to understand which factors are affecting a student's performance. This increases trust in AI-driven decisions and makes interventions more targeted and effective.

Machine learning can also play a central role in the development of early warning systems. These systems can help identify students who are at risk of underperforming or dropping out long before traditional assessments might flag a concern. By analyzing patterns in attendance, engagement, and academic performance, ML models can trigger alerts for timely interventions such as academic counseling, tutoring, or mental health support. This can ultimately reduce dropout rates and improve overall academic outcomes.

Additionally, the use of personalized and adaptive learning systems is expected to grow. ML models can recommend customized learning content, pacing, and assessment strategies tailored to the individual learning styles and needs of students. This can be particularly effective for supporting students with learning disabilities, language barriers, or those who require more flexible learning environments.

Future research may also focus on leveraging cross-institutional and longitudinal data. By analyzing data from multiple schools or universities over several years, models can become more generalizable and robust, offering insights that are not limited to one context. Furthermore, the inclusion of psychological, emotional, and socioeconomic factors—such as stress levels, family background, and financial challenges—can help develop a more holistic understanding of what influences academic success.

Lastly, as machine learning becomes more embedded in education systems, ethical and legal considerations will take center stage. Ensuring data privacy, reducing algorithmic bias, and maintaining fairness in predictions are crucial for building trustworthy AI systems. Future advancements must be accompanied by policies and frameworks that guide the responsible and ethical use of AI in education.

VII. REFERENCES

1. *Cortez, P., & Silva, A. M. G. (2008).* Using Data Mining to predict Secondary School Student Performance.

2. Al-Barrak, M. A., & Al-Razgan, M. (2016). Predicting Students Final GPA Using Decision Trees: A Case Study. https://doi.org/10.7763/IJIET.2016.V6.745

3. Kumar, S., & Vijayalakshmi, M. N. (2016). Performance Prediction of Students Using Classification Data Mining Techniques. Google Scholar

 Dekker, G. W., Pechenizkiy, M., & Vleeshouwers, J. M. (2009). Predicting Students Drop Out: A Case Study. PDF Link 5.Ahmed, A., & Elaraby, I. S. (2014). Data Mining: A Prediction for Student's Performance Using Classification Method.

https://www.researchgate.net/publication/275027741

6.Kotsiantis, S. B., Pierrakeas, C. J., & Pintelas, P. E. (2004). Predicting Student's Performance in Distance Learning Using Machine Learning Techniques. <u>https://doi.org/10.1080/088395</u> 10490442058