

PRODUCT ANALYSIS FOR E-COMMERCE WEBSITE USING MACHINE LEARNING

Corresponding Authors: Rubini V(<u>19tucs207@skct.edu.in</u>) Snegha B(<u>19tucs222@skct.edu.in</u>) Tharanishka S(<u>19tucs245@skct.edu.in</u>)

Guided By: Dr.R.karthik(<u>karthik.r@skct.edu.in</u>)

ABSTRACT

This job is qualified as Log Anticipating evaluation for huge Mart sales utilizing artificial intelligence. This job is designed by Microsoft Aesthetic Workshop utilizing as front finish with SQL Web server as backside. The Ecommerce site is based upon the sales deal of items in a shop. The initially task is based upon including the items to the system together with the price which exist in the keep and the call of the item which the E- business site will consent to offer. This authority is provided just to admin. This system is utilized to preserve the complying with item utilizing those software application. In this, job will keep all the classifications of item in the dataset. If the individual purchase the item with software application. Any type of regular documents can be seen at any moment. The supply is not available; the seller orders and purchases from a recommended supplier. It can preserve item information of the supply in a suitable style. In situation some item supply degree is reduced and completed supply degree will notice show to the proprietor (seller). Leading of TARS (Temporal Annotated Repeating Series) has the ability to know the degree of the customer's supplies and suggest the establish of many required items. So, it is helpful to inspect the supply of the item. Seller will produce the record for all components. All records are producing to the last procedure. Simple to evaluate the item degree like item call and cost and so on.

I. INTRODUCTION

Daily competitiveness in between different buying centres as and as big marts is ending up being greater extreme, fierce even if of the fast advancement of worldwide shopping centers likewise on-line buying. Each market looks for to provide customized and limited-time offers to draw in lots of customers depending on time period, to ensure that each item's quantity of sales might be approximated for the organization's supply manage, transport and logistical solutions. The present artificial intelligence formula is really progressed and offers techniques for anticipating or projecting sales any type of type of company, incredibly advantageous to conquer reduced valued utilized for forecast. Constantly much far better forecast is useful, both in establishing and enhancing advertising techniques for the market place, which is likewise especially useful. The Ecommerce site is based upon the sales deal of items in a shop.

The initially task is based upon including the items to the system together with the price which exist in the keep and the call of the item which the E- business site will consent to offer. This authority is provided just to admin. This system is utilized to preserve the complying with item utilizing those software application. In this, job will keep all the classifications of item in the dataset. It can preserve item information of the supply in a suitable style. In situation some item supply degree is reduced and completed supply degree will notice show to the proprietor (seller). Leading of TARS (Temporal Annotated Repeating Series) has the ability to know the degree of the customer's supplies and suggest the establish of many required items.

A good deal of work having actually been obtained truly meant to this day the area of offers foreseeing. A succinct investigate of the essential operate in the area of bigmart offers is portrayed in this section. Various other Quantifiable approaches, for instance, with regression, ARIMA, ARMA have been used to create a couple of offers projection requirements.

All the same, offers expecting are a polished provide and is affected by both external and within elements, and there are 2 considerable detriments to the quantifiable method as laid out in A. S. Weigendet A mix periodic quantum relapse method and (ARIMA) Auto-Regressive Incorporated Removing Typical method to handle daily food offers expecting were suggest by N. S. Arunraj and additionally discovered that the

T

Volume: 07 Issue: 07 | July - 2023

SJIF Rating: 8.176

ISSN: 2582-3930

exhibit of the private design was reasonably less than that of the crossover

Design.E.Hadavandi used the consolidation of "Hereditary Fuzzy Systems (GFS)" and info collecting to conjecture the offers of the published circuit card. In their paper, K-means bunching provided K teams of all info documents. Then, all lots were looked after into self-governing with an information establish adjusting and rule-based removal capability. Viewed operate in the area of offers gauging was done by P.A. Castillo, Sales estimating of new dispersed publications was performed in a magazine market the execs establishing using computational methods. "Synthetic neural companies" are furthermore used close-by earnings estimating. Fluffy Neural Networks have been produced with the goal of enhancing prescient efficiency, and the Radial "Base Work Neural Network (RBFN)" is needed to have an amazing prospective for expecting offers.

II.LITERATURE REVIEW

In the 21st century, under the new pattern owned by huge information, data source advertising is preferred by ecommerce and new retail market. Since abundant customer information offer the information structure for data source advertising, analytical evaluation, artificial intelligence formula, and information mining innovation based upon this advancement offer the technological structure for client understanding for electrical shops, which can be used in practically every web link of advertising tasks. Nevertheless, presently, because of info overload, customers go to several systems and different areas. Although customers concentrate their energy and time on finding and getting to lots of commodities, they cannot consist of all them [1].

At the exact same time, companies ought to likewise looking for more efficient techniques to precisely target customers when faced with enhancing industrial competitors. The advancement of business and the revenues of shops are inseparable from the precise placing of individuals . Nevertheless, the intricacy of the number and range of commodities has brought difficulties to this fine-tuned data source advertising. For that reason, "data source advertising" has ended up being a significant subject and useful issue that Chinese and international scholastic circles and big business remain to take note of. Customer analytics have gone to the facility of the huge information transformation, and innovation has developed to assist catch information on customer habits in actual time. With brushing the literary works in your home and abroad, it can be wrapped up that the essential of data source advertising depends on the placing of target customers. With the introduction of the age of huge information and the popularization of computer system innovation, the procedure of data source advertising specifying customer teams is considered a monitored discovering issue in the current literary works [3].

That's, inning accordance with the gathered information, teams are categorized in mix with the distinctions in specific usage qualities, and after that, it's anticipated whether this classification will purchase products and the possibility of purchasing products. A a great deal of international literary works have used assistance vector devices, choice trees, and various other artificial intelligence formulas, however there's still a space in between China and international designed markets. It's primarily shown in the complying with elements: first of all, the residential market circumstance and the usage idea in inland locations restrict the work of data source advertising. Second of all, it's the absence of high functionality and high functional macro data source advertising technique. Third, there's an absence of artificial intelligence formulas and information evaluation and information mining technological experts, leading to the absence of matching technological assistance for data source advertising. The advertising technique just remain at the degree of user-friendly and easy information evaluation, and has not similarly enhanced the advertising degree of the business, instead of the advertising set you back, since the placing precision of target clients has ended up being greater.

With the introduction of the information age, data source advertising has altered to a specific degree. Fantastic modifications have occurred both through information discussion and in the analytical techniques embraced by data source advertising. We can not just know the data source advertising as the conventional data source advertising without information communication, however it's specified as the entire data source advertising setting with different works based upon the advancement degree of infotech [4].

On the one hand, the information develop in the context of huge information has the qualities of a big quantity of information, complicated information framework, and varied information settings. The primary factors are as complies with: initially, the quantity of info is enhancing quickly with the popularization of the Web and the advancement of ecommerce; 2nd, noticeable and unidentified market information and info can be become public info with multimedia; 3rd, consumers' usage concepts and choices are showed in various methods on various other sites or systems. Not all the information work, and "info overload" have to be determined, that makes the purchase and storage space of information more testing. On the various other hand, in the context of huge information, information advertising techniques have the tendency to be more anticipating formulas. Conventional data source advertising utilizes specific detailed stats techniques to explain from various point of views, amongst which one of the most typically utilized is sales network evaluation, so regarding choose whether to spend matching expenses to plunder various other network sources inning accordance with the relative



evaluation outcomes. The information included are just the habits information in the client info of the data source, and the information are little and simple to run. Nevertheless, in the context of huge information, the system will produce a big quantity of information daily. If this easy technique is still utilized for evaluation and procedure, "swamping" will happen, with a big quantity of information, high set you back, and dilution of the impact of shipment. Nevertheless, the present technique of refining huge information is computer system collection and suitable innovation. Effective smart grid computer, shadow computer, and artificial intelligence forecast formulas have arised to essence efficient info and understanding from huge information in a prompt and precise way [5-7].

The mix of artificial intelligence formula and data source advertising occurs due to the intricacy of information types, the variety of information framework, and the restriction of information advertising techniques. Initially, artificial intelligence formulas have to be put on data source advertising. On the one hand, the symptom of advertising data source information is varied. Conventional analytical techniques can just evaluate numerical information, and it's challenging to procedure information of text, sound, and video clip, therefore limiting the advancement of data source advertising. On the various other hand, as an information evaluation technique, artificial intelligence formula has its "originality." By arranging info in batches and actively, artificial intelligence can discover prospective info and offer it to individuals or obtain better info. These functions offer a practical network for data source advertising, which can't just be put on obtain new customers and develop long-lasting connection with customers however likewise improve customer worth. For that reason, data source advertising in consistency with the pattern of contemporary ecommerce times to accomplish more effective advertising basis should be sustained by artificial intelligence formulas. 2nd, the combination of artificial intelligence is had to enhance data source advertising. In particular exercise, there are just 2 functions of ecommerce data source advertising, which are to hire new clients through get in touch with conversion, crossplatform backflow, cross-category plunder, and affordable item evaluation [8].

By preserving client connection, determining repurchase duration and checking repurchase guidelines, the function of running routine clients is accomplished. Because various objectives, various implies are embraced to accomplish them. Nevertheless, with the arrival of huge information and the broad application of artificial intelligence formulas, conventional data source advertising techniques can't completely satisfy the advancement of Tmall shops. In purchase to have specific affordable benefits on the market and play a higher function in the Chinese market, ecommerce should perform targeted data source advertising by incorporating huge information and updating advertising techniques and concepts with artificial intelligence formula so regarding enhance resource and decrease expense, decrease expenses, enhance advertising impacts, and enhance data source advertising techniques [9].

Designed nations are certainly still leaders in this field, using artificial intelligence formulas and information mining methods to advertising and various other areas. Its academic assistance and useful experience in data source advertising have extremely important recommendation worth for the advancement of Chinese business and ecommerce systems [2].

III. EXISTING SYSTEM

This is a system that's utilized throughout the retail market. This electronic system enables entrepreneur to track sales and capital and can assistance streamline your book maintaining tremendously. Presently current system utilizes the software application that's designed in old variation. The software application rather deals with the circumstance. It's not simple to deal with. They are interested to accelerate the procedure on publishing the item information and their item information each day to the general public. For sellers it's challenging to see the item information, invoicing info and records.

DISADVANTAGES OF EXISTING SYSTEM

- The keep proprietors and supervisors are progressively incorporating computer systems into everyday procedures.
- The system at any type of factor of time can't offer the info of the supply.
- Waste of workforce for this system.
- They system doesn't evaluate to the item degree since the system preserved by hand.

IV. PROPOSED SYSTEM

To create a system for the item information and general enhancing the shops. The suggested system utilized in site application. The suggested system helps to the individual by offering site for item and invoicing with positioning for the Ecommerce site. This system concentrates on getting the evaluation of items. The Ecommerce site contrasted the invoicing info to high degree provided items. And daily item info and supply degree is show to the seller.

International Journal of Scientific Research in Engineering and Management (IJSREM)

Volume: 07 Issue: 07 | July - 2023

SJIF Rating: 8.176

ISSN: 2582-3930

FEATURES OF PROPOSED SYSTEM

- Choose items much faster and simpler at one location.
- Products purchased will be provided to the steps of the purchaser free.
- Alert and actual time coverage with software application.
- Reports produced can be conserved for future recommendations.
- The records for the cart on everyday, regular monthto-month and annual basis.

DATA FLOW DIAGRAM



Figure 1. Data flow diagram

LEVEL 1

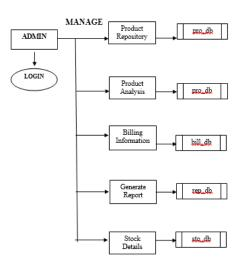
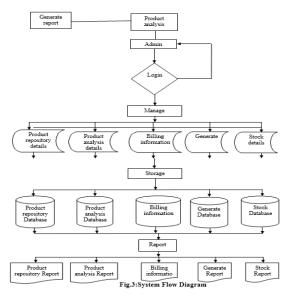


Figure 2. Level 1 DFD

SYSTEM FLOW DIAGRAM



V. DESIGN METHODOLOGY

This phase handles the develop approach of the job i.e.,

the advancement of the system or software application to be run. The summary of

the structure utilized to create the job is talked about.

- Admin
- Product Database
- Billing info
- Product evaluation
- Remainder item supply
- Generate record

5.1 Admin

This component consists of the admin login and password. It is all preserve the source information and so on.

5.2 Item Database

In this component preserve the item information such as item id, item call, classification id, item information and item pictures. They component handle all items are kept in application.

I



5.3 Invoicing info

The 2nd component utilized invoicing info. The system complying with the the number of items are purchasing to the individual and item invoicing kept in this component.

5.4 Item analysis

In this 3rd component preserve the evaluate of item classification. Today system execute to the evaluate of leading degree items. Which items are greater than provided to the individual in this application evaluate the item classification to specific proprietor like item call, brand name, particular cost and day and so on.

5.5 Rest item supply

It includes component classification id, call, day and cost. In situation some item supply degree is reduced and completed supply degree will notice show to the proprietor (seller). Daily info and item degree are see to the seller.

5.6 Produce record

Lastly the component stand for the produce record for general invoicing procedure. Such as individual call, item call, classification, cost and overall cost. Record produce in regards to graphes/charts.

VI. RESULTS

6.1 ADMIN LOGIN



Fig 6.1: Admin login

6.2 SALE PRODUCT



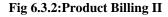
Fig 6.2: Sale product

6.3 PRODUCT BILLING



Fig 6.3.1: Product Billing I





I



6.4 PRODUCT ANALYSIS



Fig 6.4.1 Product analysis I

6.5 REPORT GENERATION

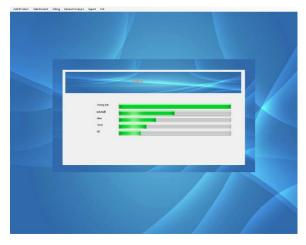


Fig 6.5: Report Generation



Fig 6.4.2:Product Analysis II

VII. CONCLUSION AND FUTURE ENHANCEMENT

We concentrated on trying two direct designs, 3 artificial intelligence designs and two deep discovering designs. By observing the two-performance metrics of educating time and RMSE, it's discovered that adding more day and cost info is useful available for sale forecast, however artificial intelligence and deep discovering designs have no obvious benefits in sales forecast. This article only studies a few of the anticipating signs in the attribute characteristics of the initially kind of items or vendors. There are still lots of affecting elements that have not been taken into consideration. After including more signs that might impact ecommerce sales forecast, the efficiency of the sales prediction design can alter. As an indicator for further research, the information establish utilized in this article is not huge. Whether there's a considerable distinction in the efficiency of machine discovering and deep discovering on information collections of different sizes can be additional checked out. We initially combined the information establish, merged the info representing the day and the price-related information into the moment collection to be anticipated, and after that tried and contrasted the forecast designs.



REFERENCES

- Li M, Ji S, Liu G. Forecasting of Chinese E-Commerce Sales: An Empirical Comparison of ARIMA, Nonlinear Autoregressive Neural Network, and a Combined ARIMA-NARNN Model[J]. Mathematical Problems in Engineering, 2018, 2018.
- 2. Kharfan M, Chan V W K, Efendigil T F. A datadriven forecasting approach for newly launched seasonal products by leveraging machinelearning approaches[J]. Annals of Operations Research, 2020: 1-16.
- Ching Wu Chu and Guoqiang Peter Zhang, "A comparative study of linear and nonlinear models for aggregate retails sales forecasting", Int. Journal Production Economics, vol. 86, pp. 217-231, 2003.
- 4. D. Fantazzini, Z. Toktamysova, Forecasting German car salesusing Google data and multivariate models, Int. J. Production Economics 170 (2015) 97-135.
- 5. Pei Chann Chang and Yen-Wen Wang, "Fuzzy Delphi and backpropagation model for sales forecasting in PCB industry", Expert systems with applications, vol. 30,pp. 715-726, 2006.
- Suma, V., and ShavigeMalleshwara Hills. "Data Mining basedPrediction of Demand in Indian Market for Refurbished Electronics."Journal of Soft ComKharfan M, Chan V W K, Efendigil T F. A data-driven forecastingapproach for newly launched seasonal products by leveraging machinelearning approaches[J]. Annals of Operations Research, 2020: 1-16.
- 7. Ji S, Wang X, Zhao W, et al. An application of a three-stage XGBoostbased model to sales forecasting of a cross-border E-commerce enterprise[J]. Mathematical Problems in Engineering, 2019, 2019.
- 8. Sharma S K, Chakraborti S, Jha T. Analysis of book sales prediction atAmazon marketplace in India: a machine learning approach Information Systems and e-Business Management, 2019, 17(2-4): 261
- 9. Zhang B, Tan R, Lin C J. Forecasting of ecommerce transaction volume using a hybrid of extreme learning machine and improved mothflame

optimization algorithm[J]. Applied Intelligence, 2020: 1-14.

- Tsai K H, Wang Y S, Kuo H Y, et al. Multi-Source Learning for SalesPrediction[C]//2017 Conference on Technologies and Applications of Artificial Intelligence (TAAI). IEEE, 2017: 148-153.puting Paradigm (JSCP) 2, no. 02 (2020): 101-110
- 11. Y. Qian, "Exploration of machine algorithms based on deep learning model and feature extraction," Mathematical Biosciences and Engineering, vol. 18, no. 6, pp. 7602–7618, 2021.
- J. Xu, X. Deng, and F. Yan, "Application of machine learning algorithm in anesthesia," Acta Academiae Medicinae Sinicae, vol. 42, no. 5, pp. 696–701, 2020.
- J.-C. Huang, K.-M. Ko, M.-H. Shu, and B.-M. Hsu, "Application and comparison of several machine learning algorithms and their integration models in regression problems," Neural Computing & Applications, vol. 32, no. 10, pp. 5461–5469, 2020.
- 14. H. Lee, S.-H. Chung, and E.-J. Choi, "A case study on machine learning applications and performance improvement in learning algorithm," Journal of Digital Convergence, vol. 14, no. 2, pp. 245–258, 2016.
- 15. D. Cheng, S. Li, H. Zhang, F. Xia, and Y. Zhang, "Why dataset properties bound the scalability of parallel machine learning training algorithms," IEEE Transactions on Parallel and Distributed Systems, vol. 32, no. 7, pp. 1702–1712, 2021.
- G. Giantamidis, S. Tripakis, and S. Basagiannis, "Learning Moore machines from input-output traces," International Journal on Software Tools for Technology Transfer, vol. 23, no. 1, pp. 1–29, 2019.
- 17. T. Wu, M. Yao, and J. Yang, "Dolphin swarm extreme learning machine," Cognitive Computation, vol. 9, no. 2, pp. 275–284, 2017.

L



- C. F. Uribe, S. Mathotaarachchi, V. Gaudet et al., "Machine learning in nuclear medicine: Part 1introduction," Journal of Nuclear Medicine, vol. 60, no. 4, pp. 451–458, 2019.
- M. Ingrisch, F. Schöppe, K. Paprottka et al., "Prediction of 90Y radioembolization outcome from pretherapeutic factors with random survival forests," Journal of Nuclear Medicine, vol. 59, no. 5, pp. 769–773, 2018.
- Y. Wang, L. Chen, J. Jo, and Y. Wang, "Joint t-SNE for comparable projections of multiple highdimensional datasets," IEEE Transactions on Visualization and Computer Graphics, vol. 28, no. 1, pp. 623–632, 2022.