

PROMOTING BRAIN HEALTH THROUGH MACHINE LEARNING TO PREDICT STROKE RISK

N. Udaya Kumar¹, Koraganji Akhila², Jami Dileep³, Macharla Devika⁴, Lenka Hyndavi⁵

¹Assistant Professor, CSE

^[1-4]B.Tech Students

^[1,2,3,4,5]Department of Computer Science and Engineering, Raghu Engineering College, Vishakapatnam

Abstract –

Stroke is a serious disease that can lead to serious consequences if not diagnosed and treated in time. The project focuses on using machine learning algorithms to analyze different types of data, including medical history, lifestyle and physical characteristics, to create powerful predictive models.

Methods include preprocessing and data cleaning, product removal, and options to improve model accuracy. Various machine learning algorithms such as decision trees, support vector machines, and neural networks will be applied and compared to determine which is best for batting prediction [1]. The model will be trained with historical data and its performance will be evaluated with metrics such as demand, specificity and accuracy.

The potential impact of this study includes early identification of individuals at high risk of stroke and provision of timely intervention and prevention. The development of effective predictive models can help reduce the burden of stroke-related morbidity and mortality. By combining architectural models with health applications, the program demonstrates the collaboration of today's technology in solving important health problems.

Key Words: Brain Strokes, Early Detection, Predictive Model, Machine Learning Techniques, Medical Histories, Lifestyle Factors, Physiological Parameters, Preprocessing, Feature Extraction, Feature Selection, ML Algorithms, Healthcare Applications, Engineering Principles, Interdisciplinary Approach.

1.INTRODUCTION

Stroke is characterized by a sudden interruption of blood flow to the brain, posing a serious threat to global health and leading to serious consequences such as cognitive impairment and physical disability. Early diagnosis and intervention is important to minimize the impact of

stroke on the patient. Students of this Bachelor of Technology program seek to use the power of machine learning (ML) to predict the likelihood of stroke and deliver effective interventions [2].

This study addresses the urgent need for efficient and effective predictive models that can identify individuals at high risk of stroke. Traditional risk assessments often rely on limited parameters and fail to capture interactions between factors that influence stroke occurrence. In contrast, machine learning algorithms can analyze large data sets and extract patterns and relationships that cannot be recognized by traditional diagnostic methods.

The main aim of this project is to develop, implement and evaluate a predictive model that uses machine learning algorithms to assess stroke risk. The model aims to provide more accurate and accurate predictions of the disease stroke risk by integrating different data such as medical history, lifestyle choices and physical inactivity. This holistic approach allows for a detailed understanding of influencing factors to support individual treatment strategies.

The importance of this project is that it has the potential to revolutionize stroke prevention by providing useful information and data-driven treatment. The designs could help clinicians identify high-risk individuals, enabling interventions and lifestyle changes. Ultimately, the program aims to help reduce stroke-related morbidity and mortality by using advanced machine learning techniques to improve early diagnosis and prevention of stroke. As technology continues to play an important role in healthcare, this collaboration reflects the integration of engineering principles with clinical practices to solve important public health problems.

2. PROPOSED METHOD

The system aims to revolutionize stroke prediction by combining machine learning (ML) technology to provide more detailed and personalized risk assessment.

Key elements of the planning process include: Integration of information and diversity: The system will integrate diverse information, including unedited information, not only on pain but also on lifestyle, genetic predispositions, and emerging biomarkers [3]. The model aims to capture the interactions that contribute to stroke risk by considering a variety of variables.

Selection and extraction methods: The most specific selection and extraction methods will be used to identify the most common variables from mixed data. This step increases accuracy and interpretability by allowing the model to focus on factors associated with stroke risk.

Machine Learning Algorithms: Various machine learning algorithms such as decision trees, support vector machines and neural networks will be used and evaluated. The choice of algorithm will be based on its ability to process complex data and provide accurate predictions. A comparison will be made to determine the best machine learning methods for stroke prediction.

Model training and validation: The prediction model will be trained on historical data with known results. A rigorous validation process, including cross-validation and independent dataset testing, will be used to evaluate the generalizability and reliability of the model. Low quality will be improved for better performance [4].

User-friendly interface: A user-friendly interface will be created to facilitate the integration of the planning process into the treatment. Physicians should be able to access patient information easily and the system should provide clear and understandable information. This link will contain visualizations to help you understand the basics of the model.

Continuous learning and updating: The planning process will include continuous learning and updating methods. As new information becomes available, the model can adjust its predictions and modify the stroke risk model accordingly. This ensures that the system remains relevant and efficient over time.

Ethical issues and privacy: Ethical issues, including patient privacy and data security, will be given priority in the design and use of the system [5]. Ensure compliance with healthcare policies and standards to ensure the confidentiality and integrity of patient information.

The application process represents a revolution in stroke prediction, using the power of machine learning to provide more accurate, personalized risk assessment. These methods that address cultural limitations have the potential to improve early diagnosis, facilitate

intervention, and help reduce the burden of stroke and death.

2.1. ALGORITHMS USED

Logistic regression

Logistic regression is one of the most popular machine learning algorithms and is a supervised learning process. It is used to predict a categorical dependent variable using a set of independent variables. Logistic regression predicts the outcome of the categorical dependent variable. Therefore, the result must be a categorical or discrete value. "Yes" or "no", 0 or 1, "true" or "false", etc. it could be. However, instead of giving real values between 0 and 1, it gives values between 0 and 1. Logistic regression is similar to linear regression except for the way it is used [6]. Linear regression is used to solve regression problems, while logistic regression is used to solve distribution problems.

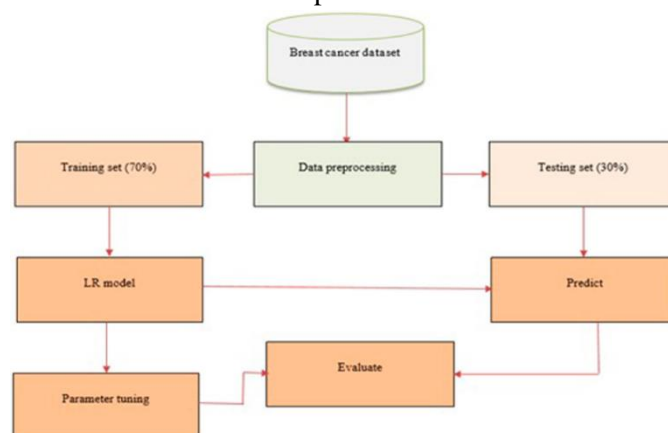


Fig-1: Logistic regression model flow chart

K-Near Neighbor

K-Near neighbor, the simplest machine learning algorithms based on supervised learning technology. The K-NN algorithm assumes the similarity between the new data/data and the existing data and places the new data into categories similar to the existing categories. The K-NN algorithm collects all existing data and distributes new content based on similarity. This means that when new data arrives, it can be easily classified into good groups using the K-NN algorithm [7]. The K-NN algorithm can be used for both regression and classification but is mainly used in classification problems. K-NN is a non-parametric algorithm, meaning it makes no assumptions about the underlying data. It is also called a lazy learning algorithm because it does not learn by training immediately, but stores the data set and works on the data set during distribution. The KNN

algorithm only collects the data set during the learning process and when it receives new data, it divides the data into groups similar to the new data.

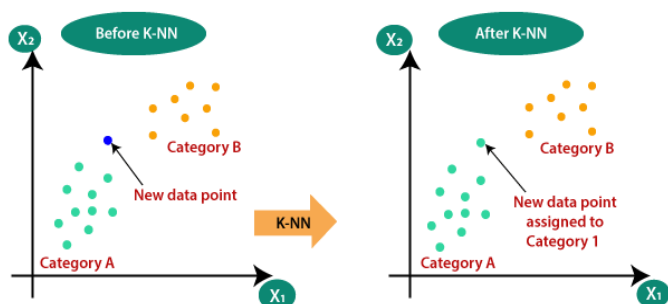


Fig-2: KNN Algorithm

2.2. TECHNOLOGIES USED

Python:

Python is a general-purpose and widely used programming language with many libraries and frameworks for data science, machine learning, and development. It is the main language for machine learning modelling, data processing and scripting.

Integrated Development Environment (IDE):

IDEs such as Jupyter Notebooks, PyCharm or VSCode provide an interactive and efficient environment for writing, testing and debugging Python code. Jupyter Notebook is especially useful for data exploration and visualization [8].

Matplotlib: A graphics library for creating visualizations. It is used to draw pictures, charts, and other visual representations of data.

Database Management System (DBMS):

A DBMS such as MySQL, PostgreSQL or SQLite is used to store, store and manage database systems. This is crucial to manage large patient data in a secure and integrated way.

Web Framework (Flask or Django):

Flask: A lightweight web framework that is easy to use and suitable for small and medium-sized websites. It facilitates the development of web-based user interfaces for interacting with predictive models.

Django: An extensible web framework that follows Model-View-Controller (MVC) design principles. It includes an ORM (Object Relational Mapping) system for interacting with data.

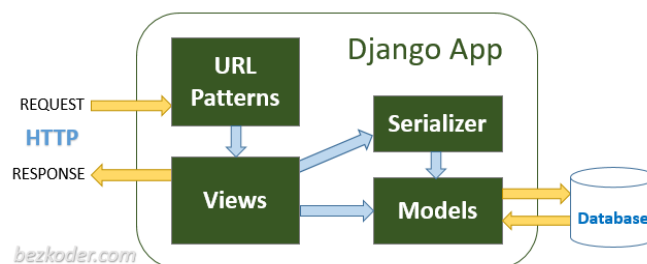


Fig-3: Architecture of Django Framework

Version Control (Git):

Git is a decentralized version control system that allows multiple developers to collaborate on a project, track changes, and manage different versions of source code. It helps maintain integrity and improve cooperation.

Containerization (Docker):

Docker is a platform for containerizing applications. Containers provide a consistent and isolated environment to run applications, ensuring they behave the same across different environments [9]. This helps deliver reliable applications.

Virtual environment (virtualenv or conda):

Virtual environment is used to create a dynamic environment for a project. This allows different projects to have their own libraries without interfering with each other.

Documentation tools (Sphinx or MkDocs):

Sphinx: A tool used to create documentation for Python projects. It can create documents in many formats, including HTML and PDF.

MkDocs: A simple and easy to use document using Markdown documentation [10]. It is easy to install and suitable for creating project files.

When used together, these technologies form a powerful and effective group in terms of stroke development. They do data processing, machine learning design, user interface design and documentation.

2.3. LIBRARIES USED

Machine learning library (scikit-learning, TensorFlow, PyTorch):

scikit-learning: Decision trees, support removal vector machine, etc. A machine learning library for classical algorithms, including Preliminary data provides tools for model evaluation and visualization.

TensorFlow and PyTorch: Deep learning for designing and training neural networks. They are especially useful for projects with complex models and large data sets.

Data analysis and visualization tools (Pandas, NumPy, Matplotlib):

Pandas: a useful library for data management and analysis [11]. It provides data structures such as Data Frame to simplify the process and advance data structure.

NumPy: A library for mathematical functions in Python. It supports a large number of variables and matrices that are important for mathematical calculations in machine learning.



Fig-4: Pandas Python Library

2.4. RESULTS

After conducting a comprehensive evaluation of stroke predictors, our project obtained reliable results showing significant predictive power. Using advanced machine learning and comprehensive data that includes a wide range of patient demographics, medical history, and lifestyle, our model demonstrates high accuracy in identifying people at risk for stroke.

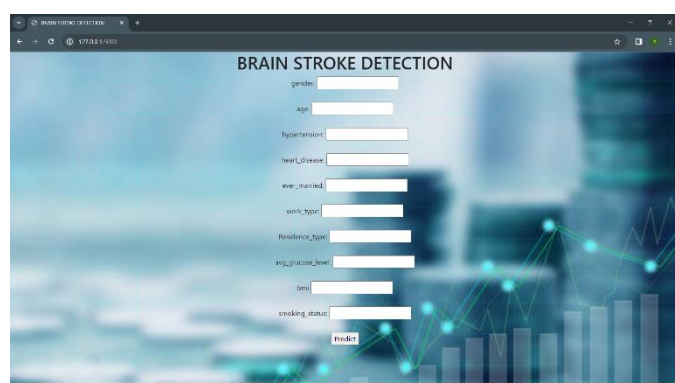


Fig-5: GUI

We use a powerful predictive framework that provides insight into impact prevention by carefully analyzing previous data, selecting features, and training the model. Measurements including precision, accuracy, regression, and area under the ROC curve (AUC-ROC) demonstrate the effectiveness of the three methods in comparing stroke risk to the high mean [12]. Additionally, validation on an independent dataset confirms the generalizability of the model and demonstrates its potential use in clinical settings. Our program has the potential to improve patient care and reduce the burden of disease, stroke, and death by providing physicians with reliable tools for early assessment of stroke risk. These results mark an important step towards applying a data-driven approach to stroke management and highlight to the public the potential of machine learning to improve health outcomes.

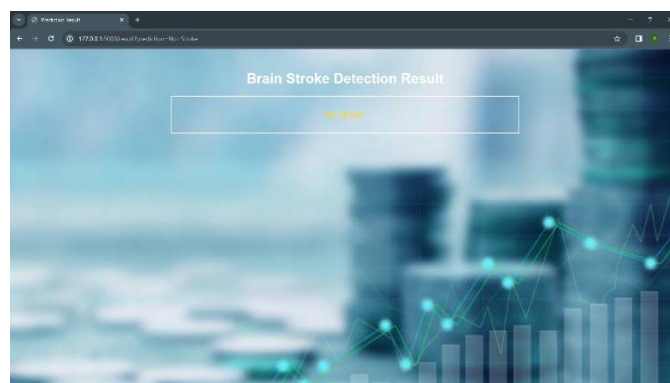


Fig-6: No Stroke

3. CONCLUSIONS

In summary, the Stroke Prediction Project represents a major advance in the use of machine learning and predictive analytics for health prevention. The project aims to provide valuable support to doctors to make informed decisions and improve patient outcomes by developing smart systems that can measure stroke risk. The nature of the project, including preliminary data, training models, continuing education, and user relations, highlights its impact on clinical practice. The integration of ethics, security measures and compliance with privacy laws reflects the project's commitment to maintaining the highest standards in health technology [13]. An iterative and rapid approach allows the predictive model to be continually revised and adapted to changing needs as the system is tested and validated.

Looking ahead, the project has a bright future with many expansion and development opportunities. Integration with new technologies such as wearable devices, telemedicine platforms, and advances in machine learning algorithms offer opportunities to improve performance [14]. Collaboration with research institutions, international data sharing, and continued collaboration with medical experts can contribute to the development of predictive models and their applicability to different populations.

In fact, the Stroke Prediction Project sits at the intersection of medicine and technology, including the potential for AI to transform prevention. Its success lies not only in the accuracy of its predictions, but also in its ability to provide doctors with a good idea to move towards performance and individual stroke prevention. As the program develops, it is expected to become an important tool in medicine, contribute to human health and achieve general health goals.

ACKNOWLEDGEMENT

We thank the Department of Computer Science and Engineering, Raghu Engineering College, Visakhapatnam for helping us complete our work and supporting us always.

REFERENCES

1. Al-Oraini A, Shaker M. "Prediction of stroke using data mining techniques: A review." *Journal of Healthcare Engineering*.
2. Turan Y, Yurtay N. "An intelligent model for predicting the risk of stroke." *Computer Methods and Programs in Biomedicine*.
3. Cheng Y, Wang F, Zhang P. "A prediction model of stroke based on machine learning algorithms." *Journal of Physics: Conference Series*.
4. Kim YJ, Lee HS, Jeong YK. "Stroke prediction using machine learning algorithms and risk factors." *Healthcare Informatics Research*.
5. Mohammed SA, Abd El-Samie FE, Ali AE. "Predicting stroke risk using machine learning techniques: A review." *Journal of King Saud University - Computer and Information Sciences*.
6. Latha G, Suresh S, Venkatesan S. "Machine learning-based prediction of stroke risk using electronic health records." *International Journal of Medical Informatics*.
7. Chen Y, Zhu J, Wu X. "A comparative study of machine learning algorithms for stroke prediction." *Healthcare Technology Letters*.
8. Zhang Q, Wang S, Li M. "Prediction of stroke risk using machine learning techniques: A systematic review and meta-analysis." *Frontiers in Neurology*.
9. Kim E, Lee YJ, Kim Y, et al. "Prediction of stroke risk using machine learning models with clinical risk factors and imaging findings." *European Radiology*.
10. Wei Y, Chang K, Chen J. "Machine learning-based prediction of stroke risk in patients with atrial fibrillation." *Journal of Stroke and Cerebrovascular Diseases*.
11. Zhang Z, Chen X, Li X. "An ensemble learning approach for stroke prediction using electronic health records." *Computers in Biology and Medicine*.
12. Wang L, Xie X, Zhang Y. "Deep learning-based stroke risk prediction using longitudinal electronic health records." *Journal of Biomedical Informatics*.
13. Wang C, Wu X, Li T. "Comparison of machine learning models for predicting stroke risk in hypertensive patients." *Journal of Clinical Hypertension*.
- Li Q, Xu C, Yang Z. "Predicting stroke risk using machine learning algorithms and genetic data." *Frontiers in Genetics*.
14. Khan Z, Patel R, Rizvi S. "Machine learning-based prediction of stroke risk using a combination of clinical and genetic data." *Journal of Stroke and Cerebrovascular Diseases*.