

Railway Track Fault Detection and Automation System

Ms. Bidave M.S.^{1,} Ms. Ghule V.S.²

^{1,2} Professor, SSWP, Solapur, Maharashtra.

Pratiti Kamble³ E&TC Engineering, Shri Siddheshwar Women's Polytechnic.

Soundarya Nagur⁴ E&TC Engineering, Shri Siddheshwar Women's Polytechnic.

Bhumika Thisake⁵ E&TC Engineering, Shri Siddheshwar Women's Polytechnic.

Kavita Kadam⁶ E&TC Engineering, Shri Siddheshwar Women's Polytechnic.

Sanjana Sindagi⁷ E&TC Engineering, Shri Siddheshwar Women's Polytechnic.

^{3,4,5,6,7}Student, SSWP, Solapur, Maharashtra.

_____***_____

Abstract - The Railway Track Fault Detection and Automation System (RTFDAS) represents a significant leap forward in the realm of railway infrastructure maintenance and management. Traditional methods of track inspection often suffer from limitations such as manual labor, periodic assessments, and the potential for human error, leading to safety hazards and operational disruptions. In response, the RTFDAS leverages cutting-edge technology, sophisticated algorithms, and automation capabilities to enable proactive fault detection and streamlined maintenance processes.

This paper presents a comprehensive overview of the RTFDAS, highlighting its key components, functionalities, and benefits. The system comprises a network of sensors strategically deployed along railway tracks to capture data on various parameters. Through advanced data processing and analysis, fault detection algorithms identify anomalies indicative of track faults, such as cracks, misalignments, and wear, enabling prompt intervention and maintenance.

Key Words: railway track, automation, fault detection

1. INTRODUCTION

The railway network serves as the backbone of transportation infrastructure, facilitating the movement of passengers and goods across vast distances with speed and efficiency. However, ensuring the safety and reliability of railway operations presents a formidable challenge, particularly in the context of track maintenance and fault detection. Traditional methods of track inspection, reliant on manual labor and periodic assessments, are fraught with limitations such as subjectivity, inefficiency, and the potential for human error. In response to these challenges, there has been a growing interest in the development of Railway Track Fault Detection and Automation Systems (RTFDAS), which leverage advanced technologies and automation capabilities to enhance the safety, efficiency, and reliability of railway operations.

This paper aims to provide a comprehensive review of the state-of-the-art in RTFDAS, highlighting recent advancements, key components, functionalities, and benefits. By integrating cutting-edge technologies such as sensors, data analytics, and automation, RTFDAS offer a proactive and data-driven approach to track maintenance, enabling early detection of faults and streamlined repair processes. The deployment of a network of sensors along railway tracks allows for real-time monitoring of track conditions, capturing data on parameters such as track geometry, vibration, temperature, and stress levels. Advanced data processing and analysis techniques, including machine learning algorithms, enable the detection of various types of track faults, such as cracks, misalignments, and wear, facilitating prompt intervention and maintenance.

2. Idea of Project

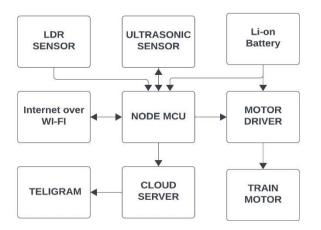
An effective solution to detect the railway track crack and decrease the number of accidents. A crack detection algorithm is proposed which will improvise the existing system of manually checking the track health. Our model is designed to capture images of the tracks and check for the minor cracks. One innovative project idea for a Railway Track Fault Detection and Automation System could be the development of a comprehensive prototype system that encompasses the Fault Detection Algorithms, Prototype Testing and Validation, Integration with Railway Management System, etc. By implementing this project, the aim would be to develop a prototype Railway Track Fault Detection and Automation System that demonstrates the feasibility and potential benefits of proactive fault detection and automated maintenance in railway infrastructure. This project could serve as a foundation for future research and development efforts aimed at scaling up the system for broader deployment across railway networks.



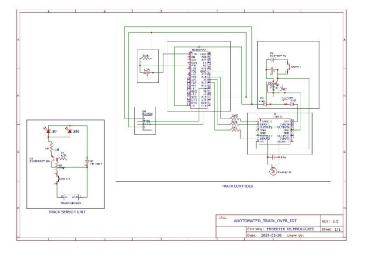
SIIF Rating: 8.448

ISSN: 2582-3930


3. Block Diagram



4. Circuit Diagram



5. Hardware Description Node MCU (Microcontroller Unit)




Electronics Curiosities

The Node MCU serves as the central processing unit of the system, responsible for interfacing with various hardware components and executing the control logic. The Node MCU ESP8266 can play a crucial role in a Railway Track Fault Detection and Automation System (RTFDAS) as a wireless sensor node responsible for data acquisition, processing, and communication. the RTFDAS can achieve real-time monitoring and early detection of track faults, enabling proactive maintenance and improving the safety and efficiency of railway operations.

Specification -

Model: ESP8266-12E Wireless Standard: 802.11 b/g/n Frequency range: 2.4 GHz - 2.5 GHz (2400M-2483.5M) Wi-Fi mode: Station / SoftAP / SoftAP+station Stack: Integrated TCP/IP Output power: 19.5dBm in 802.11b mode Data interface: UART / HSPI / I2C / I2S / Ir Remote Control GPIO / PWM Supports protection mode: WPA / WPA2 Encryption: WEP / TKIP / AES Power supply: from 4.5 VDC to 9 VDC (VIN) Operating temperature: from -40°C to +125°C Dimensions (mm): 58×31.20×13

Motor Driver



The motor driver module is utilized to control the movement of the train. It receives commands from the Node MCU and regulates the power supplied to the train's motors accordingly.

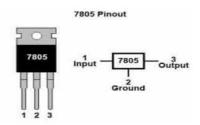
Specifications -

Driver Model: L298N 2A Driver Chip: Double H Bridge L298N Motor Supply Voltage (Maximum): 46V Motor Supply Current (Maximum): 2A Logic Voltage: 5V Driver Voltage: 5-35V Driver Current:2A Logical Current:0-36mA Maximum Power (W): 25W

3.7 Volt Battery

The 3.7V battery serves as the primary power source for the system, providing the necessary electrical energy to operate the components.

7805 Regulator -



The 7805 voltage regulator ensures a stable 5V power supply to the Node MCU and other components that require this voltage level for proper operation.



Specifications -

Input voltage:7v to 25v Output voltage range:4.8 v to 5.2v Typical output voltage:5v Maximum output current:1.5A Dimensions:30 x 10 x 5 mm

Capacitors

Capacitors are used across the circuit to stabilize the voltage, reduce noise, and prevent voltage spikes that may damage sensitive components.

Ultrasonic Sensor



The ultrasonic sensor is employed for obstacle detection. It emits ultrasonic waves and measures the time taken for the waves to bounce back after hitting an obstacle. This data is then processed by the Node MCU to determine the presence and distance of obstacles on the track.

Specifications -

Power supply: 5V DC Quiescent current: <15mA Effectual angle: <15° Ranging distance: 2cm – 350 cm

6. Working -

Step 1 - The working of a Railway Track Fault Detection System (RTFDS) involves a network of sensors strategically placed along railway tracks to continuously monitor various parameters.

Step 2 - These sensors, including acoustic and ultrasonic devices, collect real-time data on vibrations, acoustics, and track geometry.

Step 3 - The collected data is then transmitted through a message system using the application named Telegram.
Step 4 - Advanced algorithms and machine learning models analyze this data to detect anomalies that may indicate potential track faults, such as cracks, deformations, or loose component.

Step 5 - This real-time monitoring allows for early detection of faults, facilitating a proactive maintenance approach.
Step 6 - Machine learning models enhance the system's capability to predict and classify fault types based on historical data, contributing to improved accuracy over time.
Step 7 - The key components of the RTFDS work collaboratively to provide railway operators and maintenance teams with timely information, enabling them to address potential issues before they escalate.

Step 8 - This proactive approach enhances the safety, reliability, and efficiency of railway operations, aligning with the modernization goals of the railway infrastructure **Step 9** – Image of notifications received on the device after the fault detection



OBSTACLE DETECTED ON TRACK 2:25 PM OBSTACLE DETECTED ON TRACK

7. Advantages –

Enhanced Safety Reduced Downtime Cost Savings Automated Inspection Environmental Benefits Data-Driven Decision-Making Improved Efficiency Collaboration with IoT Networks

8. Features –

Detects Obstacles Detects Track Fault Gives voice alert Gives message on telegram

9. Conclusion –

In conclusion, the Railway Track Fault Detection & Automation System (RTFDAS) represents a significant advancement in railway infrastructure maintenance and management. By integrating cutting-edge technology, sophisticated algorithms, the RTFDAS offers a proactive & data-driven approach to track fault detection and maintenance, thereby enhancing the safety, efficiency, and reliability of railway operations.

Through the deployment of a network of sensors along the railway tracks, the RTFDAS continuously monitors track conditions in real-time, capturing data on various parameters such as geometry, vibration, and temperature. This data undergoes rigorous processing and analysis using fault detection algorithms to identify anomalies indicative of track faults, including cracks. Upon detecting a track fault, the RTFDAS generates alerts and notifications to inform railway



Volume: 08 Issue: 04 | April - 2024

SJIF Rating: 8.448

ISSN: 2582-3930

authorities and personnel, enabling prompt response and intervention to address critical issues. Automation capabilities streamline maintenance processes, scheduling repairs & tracking progress in real-time, while remote monitoring interfaces provide centralized visibility and control over track conditions and maintenance activities.

Furthermore, the integration of the RTFDAS with existing railway management systems data sharing, optimizing resource allocation & decision-making.

In essence, the RTFDAS revolutionizes railway maintenance practices by enabling early detection of track faults, proactive intervention, and streamlined maintenance processes. By improving the safety, efficiency, and reliability of railway operations, the RTFDAS ultimately enhances the overall quality of railway services for passengers and freight operators, ensuring a smoother and more reliable transportation experience.

10. Future Scope -

• Edge Computing for Real-Time Processing: Adoption of edge computing to process data closer to the source (onboard trains or near tracks). This reduces latency, enables faster decision-making, and minimizes the need for extensive data transmission to central servers.

• 5G Connectivity: Integration with 5G networks for faster and more reliable communication between sensors, devices, and central systems. This enables the seamless transfer of large amounts of data in real-time, supporting advanced fault detection capabilities.

• Blockchain for Data Security: Implementation of blockchain technology to enhance data security and integrity, ensuring that the information collected from sensors is tamper-proof and trustworthy.

11. References –

1. Narrate Vongserewattana, Wara Suwansin, Pattarapong Haruki, Punnavich Phatsornsiri "Validation of Acoustic Emission Railway Track Crack Analysis Using MFCC",2019, (IACC), pp. 767-773, 2021.

2. Shubhankar Khaladkar, Srishti Gawande. "Internet of Trains – Oscillometer",2019, (CSSE), pp. 125-128, 2021.

3. FU Shengwen, Jiang Zhanjun. Research on Image-based Detection and Recognition Technologies for Cracks on Rail Surface",2019, (CSAI), pp. 199- 203, 2021.

4. Suhas BN, Sushen Bhagavat, V Vimalanand, Suresh P. "Wireless Sensor Network based Monitoring of Railway Tracks",2018, (CCWC), pp. 0923-0928, 2021.

12. Project Image -

