

Responsive Portfolio Website

Arya Adesh Bhosle¹

¹Student, Department of Artificial Intelligence & Data Science, Vidhyavardhini's College of Engineering & Technology

Abstract - A portfolio website is a crucial platform for creative professionals to display their work, skills, and achievements. This research paper aims to provide a comprehensive guide to the design and development of portfolio websites, including their purpose, essential features, and best practices. The study is based on a literature review and case studies of successful portfolio websites. The paper highlights the role of HTML, CSS, and JavaScript in building portfolio websites and emphasizes the significance of responsive design and user experience. The findings and analysis provide insights and recommendations for designers and developers looking to create an effective portfolio website that showcases their work and skills.

Key Words: responsive, HTML, CSS, JavaScript, portfolio

1. INTRODUCTION

A portfolio website has become a necessity in today's digital world for creative professionals to display their work, skills, and achievements. A portfolio website is an online platform that showcases a professional's work, serves as a marketing tool, and provides information about the individual's skills and experience.

This research paper aims to provide an overview of the design and development of portfolio websites, including their purpose, key features, and best practices. The paper begins by discussing the importance of having a portfolio website and its benefits for creative professionals, such as establishing a professional brand, gaining exposure, and expanding job opportunities. The paper then explores the essential components of a portfolio website, including navigation, layout, content, and user experience. HTML, CSS, and JavaScript are the primary technologies used to build portfolio websites.

Therefore, this paper emphasizes their importance in creating a portfolio website and highlights best practices for designing and developing a successful portfolio website. The paper also discusses the role of responsive design and accessibility in creating an effective portfolio website. The study also analyzes case studies of successful portfolio websites to identify key features that make a portfolio website effective. The analysis covers aspects such as the overall design, layout, typography, color scheme, and user experience.

Overall, this research paper aims to provide insights and recommendations for designers and developers looking to create a successful portfolio website that effectively showcases their work and skills. By examining the best practices and case studies, this paper provides a comprehensive guide for creating an effective portfolio website using HTML, CSS, and JavaScript.

2. LITERATURE SURVEY

Gandla SaiRaj , Kotha SaiCharan Reddy , Ch. Srinath Reddy , Bejjam Vasundhara Devi created a portfolio website using React. They have also used skills and technologies like HTML, CSS, JAVASCRIPT for front-end. BOOTSTRAP framework and REACTJS library is used for frontend. Python & Flask servers and MYSQL database for back-end. The website consists of major components like User, Admin, API/Server, and Database. A user can access their website pages, add recommendations and use contact-me section. Admin can add projects, render components and pages and styles webpages. Server takes the requests from client/user, renders REACTJS components, and tries to retrieve the requested data from database. If found that appropriate data, then it will return the data in JSON format to front-end server. Then the front-end server returns a completed HTML file with data. Then, user can see the whole page with data & components according to his/her request.

HTML

HTML is the standard markup language for creating webpages.

CSS

CSS (Cascading Style Sheets) is the language used to style our webpages.

JAVASCRIPT

It is a text-based coding or scripting language that may be used on both the client and server sides. It is used to add component-based technique in which we create pages by breaking them down into individual components.

3. METHODOLOGIES

Run the main HTML code on the local host. At the client-side, the website is viewed on the browser. There the portfolio of a person will be displayed. It is designed using HTML and CSS. For the Responsive nature of the website, JavaScript is used. The website first displays the home page where small introduction of the individual and resume of that individual presented. The website is a single page web application which contains all the contents of the website in a single web page. We can explore the website through the navigation bar which will navigate us to the desired page of the website. The website highlights the key features of the individual life such as Qualification, Education, Experiences, Skills, and Projects. A Contact page is also developed if someone wishes to contact that particular individual. Also links of some social media handles of that individual are provided so that if any wants to go through.

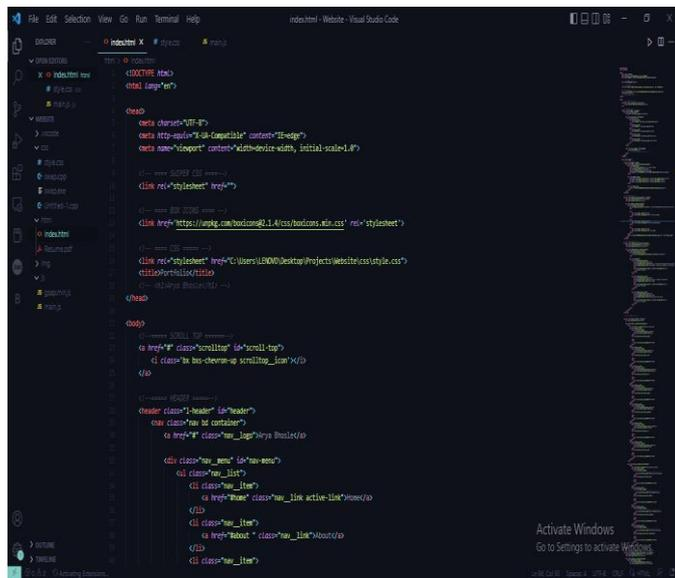


Fig -1: Visual Studio HTML code

4. RESULTS

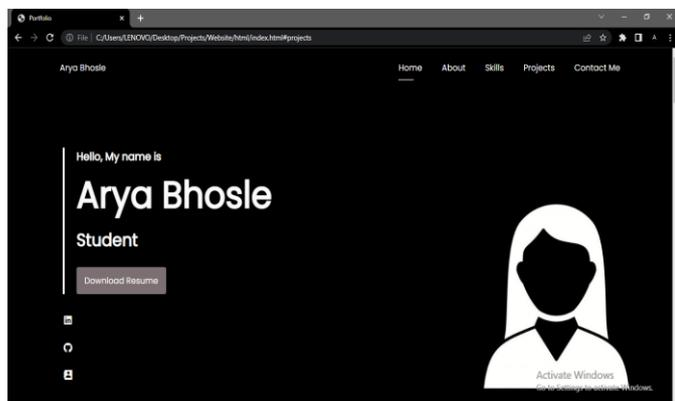


Fig -2: Home page of Website

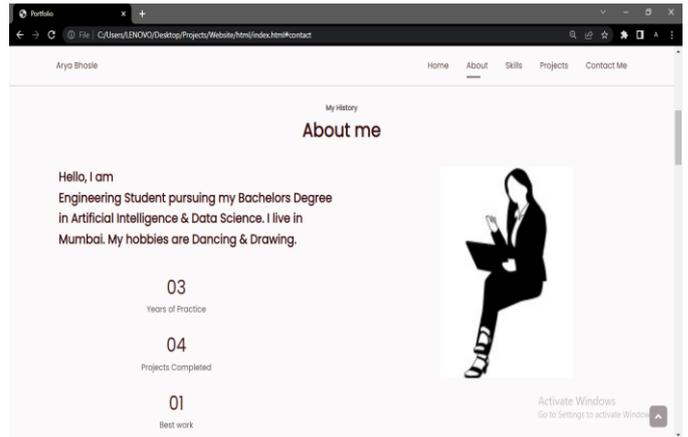


Fig -3: About page of the website

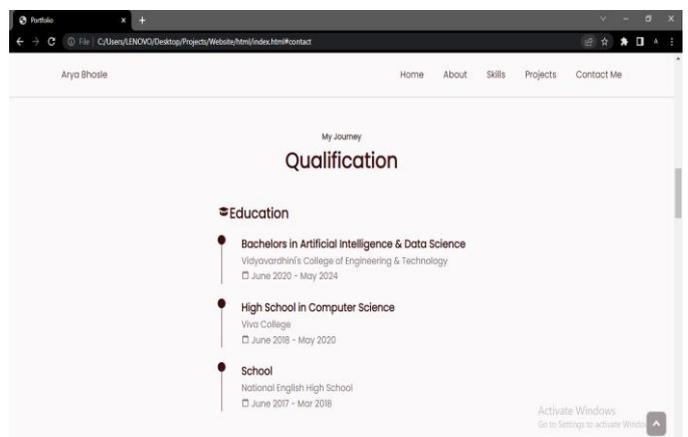


Fig -4: Qualification page of the website

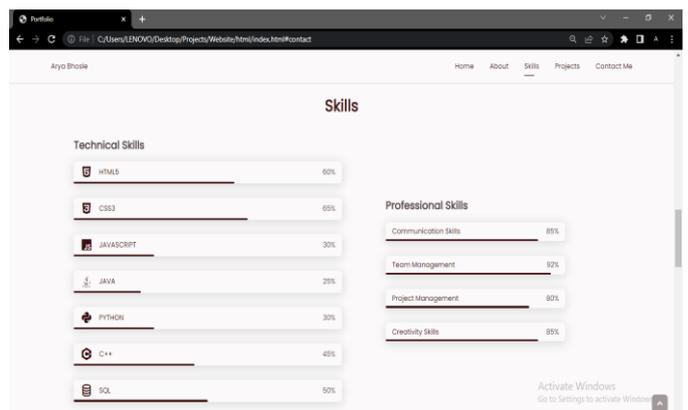


Fig -5: Skills page of the website

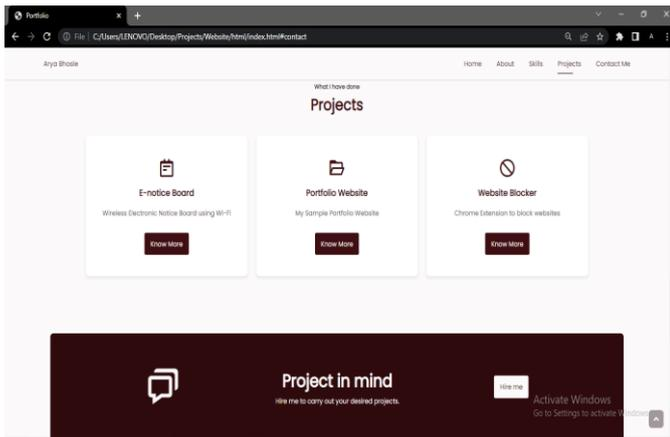


Fig -6: Projects page of the website

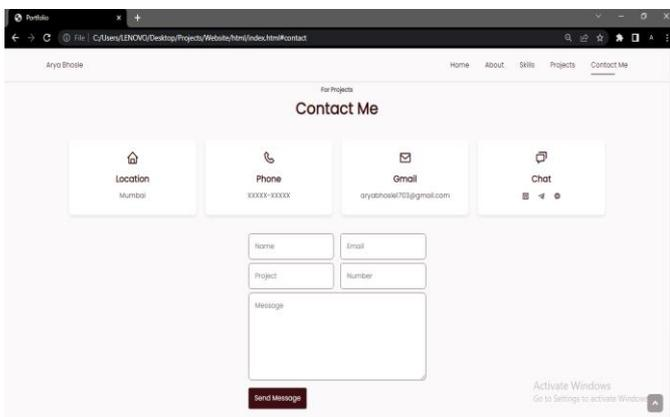


Fig -7: Contact page of the website

presented, we believe that individuals can create a professional and engaging portfolio website that will help them stand out in their field and attract new clients and opportunities. We hope that this paper will serve as a valuable resource for those seeking to create a portfolio website, and that it will inspire further innovation and development in this field.

REFERENCES

1. <https://www.youtube.com/watch?v=BS6blX035NM>
2. <https://www.youtube.com/watch?v=nyuht1Mmyss&t=3s>
3. <https://www.freecodecamp.org/news/how-to-create-a-portfolio-website-using-html-css-javascript-and-bootstrap/>
4. <https://www.codingnepalweb.com/responsive-personal-portfolio-website/>

4. CONCLUSIONS

In conclusion, the research paper has explored the design and development of portfolio websites, with a particular focus on the use of HTML, CSS, and JavaScript. Through this investigation, we have identified the key features and elements that are critical to the successful creation of a responsive portfolio website, including profile and project management, Qualification and Education, Experiences, Skills, Projects, and Contact.

The proposed system we have outlined in this paper offers a comprehensive solution for developing a single page responsive portfolio website, providing users with an easy-to-use interface, a range of features for managing their profile and projects. By incorporating the key elements we have identified, we believe our system will provide users with a powerful tool for showcasing their work and promoting their skills and services.

Overall, the research conducted in this paper highlights the importance of creating a well-designed and well-organized responsive portfolio website in today's digital landscape. With the proposed system we have